PRELIMINARY OFFICIAL STATEMENT

NEW & RENEWAL ISSUE

BOND ANTICIPATION NOTES

In the opinion of Trespasz Law Offices, LLP, Bond Counsel to the School District, under existing statutes and court decisions and assuming continuing compliance with certain tax certifications described herein, interest on the Notes is excluded from gross income for federal income tax purposes under Section 103 of the Internal Revenue Code of 1986, as amended (the "Code"), and is excluded from adjusted gross income for purposes of New York State and New York City personal income taxes. Interest on the Notes is not treated as a preference item in calculating the alternative minimum tax under the Code, however, interest on the Notes is included in the "adjusted financial statement income" of certain corporations that are subject to the alternative minimum tax under Section 55 of the Code. Bond counsel expresses no opinion regarding any other tax consequences related to the ownership or disposition of, or the accrual of interest on the Notes. (See "TAX MATTERS" herein.)

The Notes will be "qualified tax-exempt obligations" under Section 265(b)(3) of the Internal Revenue Code of 1986, as amended.

\$9,600,000



ROMULUS CENTRAL SCHOOL DISTRICT SENECA COUNTY, NEW YORK

GENERAL OBLIGATIONS CUSIP BASE #: 776204

\$9,600,000 Bond Anticipation Notes, 2025

(referred to herein as the "Notes")

Dated: July 23, 2025 Due: June 26, 2026

The Notes are general obligations of the Romulus Central School District, Seneca County, New York (the "District" or "School District"), all the taxable real property within which is subject to the levy of ad valorem taxes to pay the Notes and interest thereon, without limitation as to rate or amount. See "THE NOTES – Nature of the Obligation" and "TAX LEVY LIMITATION LAW" herein.

The Notes are not subject to redemption prior to maturity.

At the option of the Purchaser(s), the Notes will be issued as registered notes or registered in the name of the purchaser. If such Notes are issued as registered in the name of the purchaser, principal of and interest on the Notes will be payable in Federal Funds. In such case, the Notes will be issued as registered in the name of the purchaser in denominations of \$5,000 or multiples thereof, as may be determined by such successful bidder(s).

Alternatively, if the Notes are issued as registered notes, the Notes will be registered in the name of Cede & Co. as nominee of The Depository Trust Company ("DTC"), New York, New York, which will act as the securities depository for the Notes. Noteholders will not receive certificates representing their ownership interest in the notes purchased if the Purchaser(s) elects to register the Notes. Such Notes will be issued in denominations of \$5,000 or integral multiples thereof. If the Notes are issued as registered notes, payment of the principal of and interest on the Notes to the Beneficial Owner(s) of the Notes will be made by DTC Direct Participants and Indirect Participants in accordance with standing instructions and customary practices, as is now the case with municipal securities held for the accounts of customers registered in the name of the purchaser or registered in "street name". Payment will be the responsibility of such DTC Direct or Indirect Participants and the District, subject to any statutory and regulatory requirements as may be in effect from time to time. See "BOOK-ENTRY-ONLY SYSTEM" herein.

The Notes are offered when, as and if issued and received by the purchaser(s) and subject to the receipt of the approving legal opinion as to the validity of the Notes of Trespasz Law Offices, LLP, Syracuse, New York, Bond Counsel. It is anticipated that the Notes will be available for delivery through the facilities of DTC located in Jersey City, New Jersey, or as may be agreed upon with the purchaser(s), on or about July 23, 2025.

ELECTRONIC BIDS for the Notes must be submitted on Fiscal Advisors Auction website ("Fiscal Advisors Auction") accessible via www.fiscaladvisorsauction.com, on July 9, 2025 by no later than 10:45 A.M. ET. Bids may also be submitted by facsimile at (315) 930-2354. No other form of electronic bidding services will be accepted. No phone bids will be accepted. Once the bids are communicated electronically via Fiscal Advisors Auction or via facsimile to the District, each bid will constitute an irrevocable offer to purchase the Notes pursuant to the terms provided in the Notice of Sale for the Notes.

June 25, 2025

THE DISTRICT DEEMS THIS OFFICIAL STATEMENT TO BE FINAL FOR PURPOSES OF SECURITIES AND EXCHANGE COMMISSION RULE 15c2-12 (THE "RULE"), EXCEPT FOR CERTAIN INFORMATION THAT HAS BEEN OMITTED HEREFROM IN ACCORDANCE WITH SAID RULE AND THAT WILL BE SUPPLIED WHEN THIS OFFICIAL STATEMENT IS UPDATED FOLLOWING THE SALE OF THE OBLIGATIONS HEREIN DESCRIBED. THIS OFFICIAL STATEMENT WILL BE SO UPDATED UPON REQUEST OF THE SUCCESSFUL BIDDER(S), AS MORE FULLY DESCRIBED IN THE NOTICE OF SALE WITH RESPECT TO THE OBLIGATIONS HEREIN DESCRIBED. THE DISTRICT WILL COVENANT IN AN UNDERTAKING TO PROVIDE NOTICE OF CERTAIN MATERIAL EVENTS AS DEFINED IN THE RULE. SEE "APPENDIX C - MATERIAL EVENT NOTICES" HEREIN.

ROMULUS CENTRAL SCHOOL DISTRICT SENECA COUNTY, NEW YORK

SCHOOL DISTRICT OFFICIALS

2024-2025 BOARD OF EDUCATION*

TENNEILLE BREWER
President

RACHELLE BATEMAN
Vice President

CAROLINE HAMELIN KIMBERLY WOLVERTON THOMAS WILSON ERIK KARLSEN LINDA MASTELLAR

JENNIFER A. HAYDEN Superintendent of Schools

EDWARD J. NINESTINE
Treasurer

SUZANNE M. NICHOLSON District Clerk

FERRARA FIORENZA PC School District Attorney

<u>CAYUGA ONONDAGA BOCES</u> Labor Relations Specialists



FISCAL ADVISORS & MARKETING, INC.
Municipal Advisor



*The Board of Education for the subsequent fiscal year is subject to change prior to the dated date of the Notes pursuant to the District's annual reorganization meeting.

No person has been authorized by the District to give any information or to make any representations not contained in this Official Statement, and, if given or made, such information or representations must not be relied upon as having been authorized. This Official Statement does not constitute an offer to sell or solicitation of an offer to buy any of the Notes in any jurisdiction to any person to whom it is unlawful to make such offer or solicitation in such jurisdiction. The information, estimates, and expressions of opinion herein are subject to change without notice, and neither the delivery of this Official Statement nor any sale made hereunder shall, under any circumstances, create any implication that there has been no change in the affairs of the District.

TABLE OF CONTENTS

	Page		Pag
THE NOTES	1	STATUS OF INDEBTEDNESS (CONT.)	22
Description of the Notes		Cash Flow Borrowings	
No Optional Redemption		Capital Project Plans	
Purpose of Issue		Estimated Overlapping Indebtedness	
Nature of the Obligation	2	Debt Ratios	
BOOK-ENTRY-ONLY SYSTEM		annative no avvasava i nen ambia	
Certificated Notes.		SPECIAL PROVISIONS AFFECTING	_
THE SCHOOL DISTRICT		REMEDIES UPON DEFAULT	24
General Information		MARKET AND RISK FACTORS	25
Population			
Larger Employers		TAX MATTERS	25
Selected Wealth and Income Indicators		LEGAL MATTERS	26
Unemployment Rate Statistics			
Form of School Government		LITIGATION	26
Investment Policy		CONTINUING DISCLOSURE	20
Budgetary Procedures			
State Aid	7	Historical Compliance	26
State Aid Revenues		MUNICIPAL ADVISOR	27
District Facilities			
Enrollment Trends.		CUSIP IDENTIFICATION NUMBERS	27
Employees		RATING	27
Status and Financing of Employee Pension Benefits			
Other Post-Employment Benefits	14	MISCELLANEOUS	27
Other Information		APPENDIX - A	
Financial Statements		GENERAL FUND - Balance Sheets	
New York State Comptroller Report of Examination		GENERAL FUND - Datance Success	
The State Comptroller's Fiscal Stress Monitoring System		APPENDIX - A1	
TAX INFORMATION		GENERAL FUND - Revenues, Expenditures and	
Taxable Assessed Valuations		Changes in Fund Balance	
Tax Rate Per \$1,000 (Assessed)		ADDENIDIN A2	
Tax Levy and Tax Collection Record		APPENDIX - A2	
Tax Collection Procedure		GENERAL FUND – Revenues, Expenditures and	
Real Property Tax Revenues		Changes in Fund Balance - Budget and Actual	
Larger Taxpayers 2024 for 2024-2025 Tax Roll		APPENDIX – B	
STAR - School Tax Exemption		BONDED DEBT SERVICE	
Additional Tax Information			
TAX LEVY LIMITATION LAW		APPENDIX – B1	
STATUS OF INDEBTEDNESS		CURRENT BONDS OUTSTANDING	
Constitutional Requirements		APPENDIX - C	
Statutory Procedure		MATERIAL EVENT NOTICES	
Debt Outstanding End of Fiscal Year			
Details of Outstanding Indebtedness		APPENDIX - D	
Debt Statement Summary		AUDITED FINANCIAL STATEMENTS	
Bonded Debt Service		For the Fiscal Year Ending June 30, 2024	
		ADDENDIY F	

PREPARED WITH THE ASSISTANCE OF

FORM OF BOND COUNSEL'S OPINION



Fiscal Advisors & Marketing, Inc. 250 South Clinton Street, Suite 502 Syracuse, New York 13202 (315) 752-0051 http://www.fiscaladvisors.com

OFFICIAL STATEMENT

OF THE

ROMULUS CENTRAL SCHOOL DISTRICT SENECA COUNTY, NEW YORK

RELATING TO

\$9,600,000 Bond Anticipation Notes, 2025

This Official Statement, which includes the cover page and appendices, has been prepared by the Romulus Central School District, Seneca County, New York (the "School District" or "District", "County", and "State", respectively) in connection with the sale by the District of \$9,600,000 principal amount of Bond Anticipation Notes, 2025 (the "Notes").

The factors affecting the District's financial condition and the Notes are described throughout this Official Statement. Inasmuch as many of these factors, including economic and demographic factors, are complex and may influence the District tax base, revenues, and expenditures, this Official Statement should be read in its entirety, and no one factor should be considered more or less important than any other by reason of its relative position in this Official Statement.

All quotations from and summaries and explanations of provisions of the Constitution and laws of the State and acts and proceedings of the District contained herein do not purport to be complete and are qualified in their entirety by reference to the official compilations thereof, and all references to the Notes and the proceedings of the District relating thereto are qualified in their entirety by reference to the definitive forms of the Notes and such proceedings.

THE NOTES

Description of the Notes

The Notes are general obligations of the District, and will contain a pledge of its faith and credit for the payment of the principal of and interest on the Notes as required by the Constitution and laws of the State of New York (State Constitution, Art. VIII, Section 2; Local Finance Law, Section 100.00). All the taxable real property within the District is subject to the levy of ad valorem taxes to pay the Notes and interest thereon, without limitation as to rate or amount. See "THE NOTES - Nature of the Obligation" "TAX LEVY LIMITATION LAW" herein.

The Notes are dated July 23, 2025 and will mature, without option of prior redemption, on June 26, 2026. The Notes will be issued in either (i) the name of the purchaser, in denominations of \$5,000 or integral multiples thereof with principal and interest payable in Federal Funds at such bank(s) or trust company(ies) located and authorized to do business in the State as may be selected by such successful bidder(s); or (ii) at the option of the purchaser(s), registered in the name of Cede & Co. as nominee of The Depository Trust Company, New York, New York ("DTC") which will act as the securities depository for the Notes. See "BOOK-ENTRY-ONLY SYSTEM" herein.

No Optional Redemption

The Notes are not subject to redemption prior to maturity.

Purpose of Issue

The Notes are issued pursuant to the Constitution and statutes of the State of New York, including among other things, the Education Law and the Local Finance Law, and a bond resolution adopted by the Board of Education on October 25, 2022 authorizing the issuance of up to \$9,600,000 serial bonds and bond anticipation notes to finance a capital improvement project at a maximum cost of \$13,000,000, with the remaining \$3,400,000 to be funded through the use of capital reserve funds.

The proceeds of the Notes will redeem and renew the \$7,000,000 bond anticipation notes of the District currently outstanding and maturing on July 24, 2025 in full, and will provide \$2,600,000 in new money for this purpose.

Nature of the Obligation

Each Note when duly issued and paid for will constitute a contract between the District and the holder thereof.

Holders of any series of notes or bonds of the District may bring an action or commence a proceeding in accordance with the civil practice law and rules to enforce the rights of the holders of such series of notes or bonds.

The Notes will be general obligations of the District and will contain a pledge of the faith and credit of the District for the payment of the principal thereof and the interest thereon as required by the Constitution and laws of the State. For the payment of such principal and interest, the District has power and statutory authorization to levy ad valorem taxes on all real property within the District subject to such taxation by the District, subject to applicable statutory limitations.

Although the State Legislature is restricted by Article VIII, Section 12 of the State Constitution from imposing limitations on the power to raise taxes to pay "interest on or principal of indebtedness theretofore contracted" prior to the effective date of any such legislation, the New York State Legislature may from time to time impose additional limitations or requirements on the ability to increase a real property tax levy or on the methodology, exclusions or other restrictions of various aspects of real property taxation (as well as on the ability to issue new indebtedness). On June 24, 2011, Chapter 97 of the Laws of 2011 was signed into law by the Governor (the "Tax Levy Limitation Law" or "Chapter 97"). The Tax Levy Limitation Law applies to local governments and school districts in the State (with certain exceptions) and imposes additional procedural requirements on the ability of municipalities and school districts to levy certain year-to-year increases in real property taxes.

Under the Constitution of the State, the District is required to pledge its faith and credit for the payment of the principal of and interest on the Notes and is required to raise real estate taxes, and without specification, other revenues, if such levy is necessary to repay such indebtedness. While the Tax Levy Limitation Law imposes a statutory limitation on the District's power to increase its annual tax levy, with the amount of such increase limited by the formulas set forth in the Tax Levy Limitation Law, it also provides the procedural method to surmount that limitation. See "TAX INFORMATION - Tax Levy Limitation Law" herein.

The Constitutionally-mandated general obligation pledge of municipalities and school districts in New York State has been interpreted by the Court of Appeals, the State's highest court, in *Flushing National Bank v. Municipal Assistance Corporation for the City of New York*, 40 N.Y.2d 731 (1976), as follows:

"A pledge of the City's faith and credit is both a commitment to pay and a commitment of the City's revenue generating powers to produce the funds to pay. Hence, an obligation containing a pledge of the City's "faith and credit" is secured by a promise both to pay and to use in good faith the City's general revenue powers to produce sufficient funds to pay the principal and interest of the obligation as it becomes due. That is why both words, "faith" and "credit" are used and they are not tautological. That is what the words say and this is what the courts have held they mean... So, too, although the Legislature is given the duty to restrict municipalities in order to prevent abuses in taxation, assessment, and in contracting of indebtedness, it may not constrict the City's power to levy taxes on real estate for the payment of interest on or principal of indebtedness previously contracted... While phrased in permissive language, these provisions, when read together with the requirement of the pledge and faith and credit, express a constitutional imperative: debt obligations must be paid, even if tax limits be exceeded".

In addition, the Court of Appeals in the *Flushing National Bank* (1976) case has held that the payment of debt service on outstanding general obligation bonds and notes takes precedence over fiscal emergencies and the police power of political subdivisions in New York State.

The pledge has generally been understood as a promise to levy property taxes without limitation as to rate or amount to the extent necessary to cover debt service due to language in Article VIII Section 10 of the Constitution, which provides an exclusion for debt service from Constitutional limitations on the amount of a real property tax levy, ensuring the availability of the levy of property tax revenues to pay debt service. As the *Flushing National Bank* (1976) Court noted, the term "faith and credit" in its context is "not qualified in any way". Indeed, in *Flushing National Bank v. Municipal Assistance Corp.*, 40 N.Y.2d 1088 (1977) the Court of Appeals described the pledge as a direct constitutional mandate. In *Quirk v. Municipal Assistance Corp.*, 41 N.Y.2d 644 (1977), the Court of Appeals stated that, while holders of general obligation debt did not have a right to particular revenues such as sales tax, "with respect to traditional real estate tax levies, the bondholders are constitutionally protected against an attempt by the State to deprive the city of those revenues to meet its obligations." According to the Court in *Quirk*, the State Constitution "requires the city to raise real estate taxes, and without specification other revenues, if such a levy be necessary to repay indebtedness."

In addition, the Constitution of the State requires that every county, city, town, village, and school district in the State provide annually by appropriation for the payment of all interest and principal on its serial bonds and certain other obligations, and that, if at any time the respective appropriating authorities shall fail to make such appropriation, a sufficient sum shall be set apart from the first revenues thereafter received and shall be applied to such purposes. In the event that an appropriating authority were to make an appropriation for debt service and then decline to expend it for that purpose, this provision would not apply. However, the Constitution of the State does also provide that the fiscal officer of any county, city, town, village, or school district may be required to set apart and apply such first revenues at the suit of any holder of any such obligations.

In *Quirk v. Municipal Assistance Corp.*, the Court of Appeals described this as a "first lien" on revenues, but one that does not give holders a right to any particular revenues. It should thus be noted that the pledge of the faith and credit of a political subdivision in New York State is a pledge of an issuer of a general obligation bond or note to use its general revenue powers, including, but not limited to, its property tax levy to pay debt service on such obligations, but that such pledge may not be interpreted by a court of competent jurisdiction to include a constitutional or statutory lien upon any particular revenues.

While the courts in New York State have historically been protective of the rights of holders of general obligation debt of political subdivisions, it is not possible to predict what a future court might hold.

BOOK-ENTRY-ONLY SYSTEM

The Depository Trust Company ("DTC"), New York, NY, will act as securities depository for the Notes, if so requested. The Notes will be issued as fully-registered securities registered in the name of Cede & Co. (DTC's partnership nominee) or such other name as may be requested by an authorized representative of DTC. One fully-registered note certificate will be issued for each note bearing the same rate of interest and CUSIP number and will be deposited with DTC.

DTC, a limited-purpose trust company organized under the New York Banking Law, is a "banking organization" within the meaning of the New York Banking Law, a member of the Federal Reserve System, a "clearing corporation" within the meaning of the New York Uniform Commercial Code, and a "clearing agency" registered pursuant to the provisions of Section 17A of the Securities Exchange Act of 1934. DTC holds and provides asset servicing for over 3.5 million issues of U.S. and non-U.S. equity issues, corporate and municipal debt issues, and money market instruments from over 100 countries that DTC's participants ("Direct Participants") deposit with DTC. DTC also facilitates the post-trade settlement among Direct Participants of sales and other securities transactions in deposited securities, through electronic computerized book-entry transfers and pledges between Direct Participants' accounts. This eliminates the need for physical movement of securities certificates. Direct Participants include both U.S. and non-U.S. securities brokers and dealers, banks, trust companies, clearing corporations, and certain other organizations. DTC is a wholly-owned subsidiary of The Depository Trust & Clearing Corporation ("DTCC"). DTCC is the holding company for DTC, and Fixed Income Clearing Corporation, all of which are registered clearing agencies. DTCC is owned by the users of its regulated subsidiaries. Access to the DTC system is also available to others such as both U.S. and non-U.S. securities brokers and dealers, banks, trust companies, and clearing corporations that clear through or maintain a custodial relationship with a Direct Participant, either directly or indirectly ("Indirect Participants"). The DTC Rules applicable to its Participants are on file with the Securities and Exchange Commission. More information about DTC can be found at www.dtc.com and www.dtc.com and www.dtc.com and www.d

Purchases of Notes under the DTC system must be made by or through Direct Participants, which will receive a credit for the Notes on DTC's records. The ownership interest of each actual purchaser of each Note ("Beneficial Owner") is in turn to be recorded on the Direct and Indirect Participants' records. Beneficial Owners will not receive written confirmation from DTC of their purchase. Beneficial Owners are, however, expected to receive written confirmations providing details of the transaction, as well as periodic statements of their holdings, from the Direct or Indirect Participant through which the Beneficial Owner entered into the transaction. Transfers of ownership interests in the Notes are to be accomplished by entries made on the books of Direct and Indirect Participants acting on behalf of Beneficial Owners. Beneficial Owners will not receive certificates representing their ownership interests in Notes, except in the event that use of the book-entry system for the Notes is discontinued.

To facilitate subsequent transfers, all Notes deposited by Direct Participants with DTC are registered in the name of DTC's partnership nominee, Cede & Co., or such other name as may be requested by an authorized representative of DTC. The deposit of Notes with DTC and their registration in the name of Cede & Co. or such other DTC nominee do not effect any change in beneficial ownership. DTC has no knowledge of the actual Beneficial Owners of the Notes; DTC's records reflect only the identity of the Direct Participants to whose accounts such Notes are credited, which may or may not be the Beneficial Owners. The Direct and Indirect Participants will remain responsible for keeping account of their holdings on behalf of their customers.

Conveyance of notices and other communications by DTC to Direct Participants, by Direct Participants to Indirect Participants, and by Direct Participants and Indirect Participants to Beneficial Owners will be governed by arrangements among them, subject to any statutory or regulatory requirements as may be in effect from time to time. Beneficial Owners of Notes may wish to take certain steps to augment the transmission to them of notices of significant events with respect to the Notes, such as redemptions, tenders, defaults, and proposed amendments to the Note documents. For example, Beneficial Owners of Notes may wish to ascertain that the nominee holding the Notes for their benefit has agreed to obtain and transmit notices to Beneficial Owners. In the alternative, Beneficial Owners may wish to provide their names and addresses to the registrar and request that copies of notices be provided directly to them.

Principal and interest payments on the Notes will be made to Cede & Co., or such other nominee as may be requested by an authorized representative of DTC. DTC's practice is to credit Direct Participants' accounts upon DTC's receipt of funds and corresponding detail information from the District on payable date in accordance with their respective holdings shown on DTC's records. Payments by Participants to Beneficial Owners will be governed by standing instructions and customary practices, as is the case with securities held for the accounts of customers in bearer form or registered in "street name," and will be the responsibility of such Participant and not of DTC nor its nominee or the District, subject to any statutory or regulatory requirements as may be in effect from time to time. Payment of principal and interest payments to Cede & Co. (or such other nominee as may be requested by an authorized representative of DTC) is the responsibility of the District, disbursement of such payments to Direct Participants will be the responsibility of DTC, and disbursement of such payments to the Beneficial Owners will be the responsibility of Direct and Indirect Participants.

DTC may discontinue providing its services as depository with respect to the Notes at any time by giving reasonable notice to the District. Under such circumstances, in the event that a successor depository is not obtained, note certificates are required to be printed and delivered.

The District may decide to discontinue use of the system of book-entry transfers through DTC (or a successor securities depository). In that event, note certificates will be printed and delivered.

The information in this section concerning DTC and DTC's book-entry system has been obtained from sources that the District believes to be reliable, but the District takes no responsibility for the accuracy thereof.

Source: The Depository Trust Company.

THE DISTRICT CANNOT AND DOES NOT GIVE ANY ASSURANCES THAT DTC, DIRECT PARTICIPANTS OR INDIRECT PARTICIPANTS OF DTC WILL DISTRIBUTE TO THE BENEFICIAL OWNERS OF THE NOTES (1) PAYMENTS OF PRINCIPAL OF OR INTEREST ON THE NOTES; (2) CONFIRMATIONS OF THEIR OWNERSHIP INTERESTS IN THE NOTES; OR (3) OTHER NOTICES SENT TO DTC OR CEDE & CO., ITS PARTNERSHIP NOMINEE, AS THE REGISTERED OWNER OF THE NOTES, OR THAT THEY WILL DO SO ON A TIMELY BASIS, OR THAT DTC, DIRECT PARTICIPANTS OR INDIRECT PARTICIPANTS WILL SERVE AND ACT IN THE MANNER DESCRIBED IN THIS OFFICIAL STATEMENT.

THE DISTRICT WILL NOT HAVE ANY RESPONSIBILITY OR OBLIGATIONS TO DTC, THE DIRECT PARTICIPANTS, THE INDIRECT PARTICIPANTS OF DTC OR THE BENEFICIAL OWNERS WITH RESPECT TO (1) THE ACCURACY OF ANY RECORDS MAINTAINED BY DTC OR ANY DIRECT PARTICIPANTS OR INDIRECT PARTICIPANTS OF DTC; (2) THE PAYMENT BY DTC OR ANY DIRECT PARTICIPANTS OR INDIRECT PARTICIPANTS OF DTC OF ANY AMOUNT DUE TO ANY BENEFICIAL OWNER IN RESPECT OF THE PRINCIPAL AMOUNT OF OR INTEREST ON THE NOTES; (3) THE DELIVERY BY DTC OR ANY DIRECT PARTICIPANTS OR INDIRECT PARTICIPANTS OF DTC OF ANY NOTICE TO ANY BENEFICIAL OWNER; OR (4) ANY CONSENT GIVEN OR OTHER ACTION TAKEN BY DTC AS THE REGISTERED HOLDER OF THE NOTES.

THE INFORMATION CONTAINED HEREIN CONCERNING DTC AND ITS BOOK-ENTRY SYSTEM HAS BEEN OBTAINED FROM DTC AND THE DISTRICT MAKES NO REPRESENTATION AS TO THE COMPLETENESS OR THE ACCURACY OF SUCH INFORMATION OR AS TO THE ABSENCE OF MATERIAL ADVERSE CHANGES IN SUCH INFORMATION SUBSEQUENT TO THE DATE HEREOF.

Certificated Notes

If the book-entry form is initially chosen by the purchaser(s) of the Notes, DTC may discontinue providing its services with respect to the Notes at any time by giving notice to the District and discharging its responsibilities with respect thereto under applicable law, or the District may terminate its participation in the system of book-entry-only system transfers through DTC at any time. In the event that such book-entry-only system is utilized by a purchaser(s) of the Notes upon issuance and later discontinued, the following provisions will apply:

The Notes will be issued in registered form in denominations of \$5,000 or integral multiples thereof. Principal of and interest on the Notes will be payable at a principal corporate trust office of a bank or trust company located and authorized to do business in the State of New York to be named as fiscal agent by the District. The Notes will remain not subject to redemption prior to their stated final maturity date.

THE SCHOOL DISTRICT

General Information

Situated in the heart of the Finger Lakes region of New York State, the Romulus Central School District is located in the Towns of Fayette, Romulus and Varick in Seneca County. Much of the area is agricultural with vineyards and wineries, a major interest along the lakefront property. Nearby Geneva, Seneca Falls, Ithaca, Watkins Glen and other communities around Romulus provide recreation, social opportunities, shopping and other services.

Water and sewer services are provided by various municipal systems. Electricity and natural gas are provided by National Grid and New York State Electric & Gas. Telephone service is provided by Time Warner Cable and Verizon. Police protection is provided by the County Sheriff's Departments and the New York State Police. Ambulance service and fire protection are provided by various volunteer organizations.

Source: District officials.

Population

The current estimated population of the District is 4,440. (Source: 2023 U.S. Census Bureau American Community Survey 5-Year Estimates.)

Larger Employers

The larger employers located within the area in and around the District include:

<u>Name</u>	<u>Type</u>	Number Employed
Five Points Correctional Facility	Correctional Facility	412
Romulus Central School District	Public Education	124
Seneca County Jail	Correctional Facility	105
Swedish Hill Winery	Winery	38
Knapps Winery & Restaurant	Winery/Restaurant	35
Keystone Mills	Agriculture	29

Source: District officials.

Selected Wealth and Income Indicators

Per capita income statistics are not available for the District as such. The smallest areas for which such statistics are available, which include the District, are the Towns and the County listed below. The figures set below with respect to such Towns and County are included for information only. It should not be inferred from the inclusion of such data in the Official Statement that the Towns or the County are necessarily representative of the District, or vice versa.

]	Per Capita Incor	<u>ne</u>	Med	Median Family Income		
	<u>2006-2010</u>	<u>2016-2020</u>	<u>2019-2023</u>	<u>2006-2010</u>	2016-2020	<u>2019-2023</u>	
Towns of:							
Fayette	\$ 23,699	\$ 37,848	\$ 48,490	\$ 52,143	\$ 73,456	\$ 90,625	
Romulus	13,854	16,267	23,294	59,226	69,663	88,250	
Varick	26,127	31,136	35,804	59,821	70,000	82,188	
County of:							
Seneca	21,818	28,703	36,170	53,857	70,915	86,917	
State of:							
New York	30,948	40,898	49,520	67,405	87,270	105,060	

Note: 2020-2024 American Community Survey estimates are not available as of the date of this Official Statement.

Source: 2006-2010, 2016-2020, and 2019-2023 5-Year American Community Survey estimates.

Unemployment Rate Statistics

Per capita income statistics are not available for the District as such. The smallest area for which such statistics are available, which includes the District, is Seneca County. The figures set below with respect to such County and the State of New York are included for information only. It should not be inferred from the inclusion of such data in the Official Statement that the County or State is necessarily representative of the District, or vice versa.

				<u> </u>	Annual A	verages			
	2018		<u>2019</u>	2	020	<u>2021</u>	<u>2022</u>	<u>2023</u>	<u>2024</u>
Seneca County	3.9%		3.8%	8	.1%	5.0%	3.4%	3.4%	3.7%
New York State	4.1		3.9	9	.8	7.1	4.3	4.1	4.3
				<u>202</u>	25 Monthl	y Figures			
	<u>Jan</u>	<u>Feb</u>	Mar	<u>Apr</u>	<u>May</u>	<u>Jun</u>			
Seneca County	4.7%	5.1%	4.3%	3.1%	2.9%	N/A			
New York State	4.6	4.3	4.1	3.7	3.5%	N/A			

Note: Unemployment rates for June of 2025 are not available as of the date of this Official Statement.

Source: Department of Labor, State of New York. (Note: Figures not seasonally adjusted).

Form of School Government

The Board of Education, which is the policy-making body of the District, consists of seven members with overlapping three-year terms so that as nearly as possible an equal number are elected to the Board each year. Each Board member must be a qualified voter of the District and no Board member may hold certain other District offices or positions while serving on the Board of Education. The President and the Vice President are selected by the Board members.

Investment Policy

Pursuant to the statutes of the State of New York, the District is permitted to invest only in the following investments: (1) special time deposits or certificates of deposits in a bank or trust company located and authorized to do business in the State of New York; (2) obligations of the United States of America; (3) obligations guaranteed by agencies of the United States of America where the payment of principal and interest is guaranteed by the United States of America; (4) obligations of the State of New York; (5) with the approval of the New York State Comptroller, tax anticipation notes and revenue anticipation notes issued by any New York municipality or district corporation, other than the District; (6) obligations of a New York public corporation which are made lawful investments by the District pursuant to another provision of law; (7) certain certificates of participation issued on behalf of political subdivisions of the State of New York; and, (8) in the case of District moneys held in certain reserve funds established pursuant to law, obligations issued by the District. These statutes further require that all bank deposits, in excess of the amount insured under the Federal Deposit Insurance Act, be secured by either a pledge of eligible securities, an eligible surety bond or an eligible letter of credit, as those terms are defined in the law.

Consistent with the above statutory limitations, it is the District's current policy to invest in: (1) special time deposits or certificates of deposits in a bank or trust company located and authorized to do business in the State of New York; (2) obligations of the United States of America; (3) obligations guaranteed by agencies of the United States of America where the payment of principal and interest is guaranteed by the United States of America; (4) obligations of the State of New York; (5) with the approval of the New York State Comptroller, tax anticipation notes and revenue anticipation notes issued by any New York municipality or district corporation, other than the District; (6) obligations of a New York public corporation which are made lawful investments by the District pursuant to another provision of law; (7) certain certificates of participation issued on behalf of political subdivisions of the State of New York; and, (8) in the case of District moneys held in certain reserve funds established pursuant to law, obligations issued by the District. These statutes further require that all bank deposits, in excess of the amount insured under the Federal Deposit Insurance Act, be secured by either a pledge of eligible securities, an eligible surety bond or an eligible letter of credit, as those terms are defined in the law.

Budgetary Procedures

Pursuant to the Education Law, the Board of Education annually prepares or causes to be prepared a tentative budget of the District for the ensuing fiscal year. This tentative budget must be completed at least fourteen days before the annual District meeting at which it is to be presented. Copies are available upon request to taxpayers within the District, fourteen days preceding such meeting and at each such meeting. The Board must also give notice that a copy of the tentative budget may be obtained at each schoolhouse within the District.

The Board of Education causes a notice to be published stating the time, date, place and purpose of the annual or district meeting. At least forty-five days must elapse between the first publication of such notice and the date specified for such meeting. The meeting must be held at the time and place specified but it may be adjourned to permit voting on the following day. If the qualified voters at the annual or School District meeting approve the tentative budget, the Board of Education, by resolution adopts the tentative budget as the budget of the District for the ensuing year.

If by majority vote the budget is rejected, the Board of Education may make any change, alteration or revision to the budget and may hold a second public hearing and referendum. If no budget is approved, the Board of Education, must, pursuant to law, adopt by resolution an austerity budget for the ensuing fiscal year. The Board of Education may then levy a tax for ordinary contingent expenses of the School District, which includes debt service.

Pursuant to Chapter 97 of the Laws of 2011 ("Chapter 97"), beginning with the 2012–2013 fiscal year, if the proposed budget requires a tax levy increase that does not exceed the lesser of 2% or the rate of inflation (the "School District Tax Cap"), then a majority vote is required for approval. If the proposed budget requires a tax levy that exceeds the School District Tax Cap, the budget proposition must include special language and a 60% vote is required for approval. Any separate proposition that would cause the District to exceed the School District Tax Cap to be exceeded also must receive at least 60% voter approval.

If the proposed budget is not approved by the required margin, the Board of Education may resubmit the original budget or a revised budget to the voters on the third Tuesday in June, or adopt a contingency budget (which would provide for ordinary contingent expenses, including debt service) that levies a tax levy no greater than that of the prior fiscal year (i.e. a 0% increase in the tax levy).

If the resubmitted and/or revised budget is not approved by the required margin, the Board of Education must adopt a budget that requires a tax levy no greater than that of the prior fiscal year (i.e. a 0% increase in the tax levy). For a complete discussion of Chapter 97, see "Tax Levy Limitation Law" herein.

Recent Budget Vote Results

The District's 2024-2025 budget was approved by the qualified voters of the District on May 21, 2024 by a vote of 156 to 45. The District's adopted budget for 2024-25 fiscal year remained within the Tax Cap imposed by Chapter 97 of the Laws of 2011. The budget called for a tax levy increase of 2.90%, which was below the District's allowable Tax Cap of 4.35%.

The District's budget for the 2025-26 fiscal year was approved by qualified voters on May 20, 2025 by a vote of 96 yes to 21 no. The District's adopted budget for 2025-26 fiscal year remained within the Tax Cap imposed by Chapter 97 of the Laws of 2011. The budget called for a total tax levy increase of 2.90%, which was below the District's tax levy limit of 3.74%.

State Aid

The District receives financial assistance from the State in the form of State aid for operating, building and other purposes at various times throughout its fiscal year, pursuant to formulas and payment schedules set forth by statute. In its adopted budget for the 2025-26 fiscal year, approximately 52.90% of the revenues of the District are estimated to be received in the form of State aid. While the State has a constitutional duty to maintain and support a system of free common schools that provides a "sound basic education" to children of the State, there can be no assurance that the State appropriation for State aid to school districts will be continued in future years, either pursuant to existing formulas or in any form whatsoever.

In addition to the amount of State aid budgeted annually by the District, the State makes payments of STAR aid representing tax savings provided by school districts to their taxpayers under the STAR Program.

The State is not constitutionally obligated to maintain or continue State aid to the District. No assurance can be given that present State aid levels will be maintained in the future. State budgetary restrictions which could eliminate or substantially reduce State aid could have a material adverse effect upon the District, requiring either a counterbalancing increase in revenues from other sources to the extent available, or a curtailment of expenditures. (See "MARKET AND RISK FACTORS" herein.)

State aid, including building aid appropriated and apportioned to the District, can be paid only if the State has such monies available therefor. The availability of such monies and the timeliness of such payment could be affected by a delay in the adoption of the State budget or their elimination therefrom.

There can be no assurance that the State's financial position will not change materially and adversely from current projections. If this were to occur, the State would be required to take additional gap-closing actions. Such actions may include, but are not limited to: reductions in State agency operations; delays or reductions in payments to local governments or other recipients of State aid including school districts in the State. Reductions in the payment of State aid could adversely affect the financial condition of school districts in the State.

The amount of State aid to school districts can vary from year to year and is dependent in part upon the financial condition of the State. During the 2011 to 2019 fiscal years of the State, State aid to school districts was paid in a timely manner; however, during the State's 2010 and 2020 fiscal years, State budgetary restrictions resulted in delayed payments of State aid to school districts in the State. In addition, the availability of State aid and the timeliness of payment of State aid to school districts could be affected by a delay in the adoption of the State budget, which is due at the start of the State's fiscal year of April 1. With the exception of the State's fiscal year 2025-26 Enacted Budget (which was adopted on May 9, 2025, thirty-eight (38) days after the April 1 deadline) and the State's fiscal year 2024-25 Enacted Budget (which was adopted on April 22, 2024, twenty-one (21) days after the April 1 deadline) and the State's fiscal year 2023-24 Enacted Budget (which was adopted on May 2, 2023, thirty-one (31) days after the April 1 deadline), the State's budget has been adopted by April 1 or shortly thereafter for over ten (10) years. No assurance can be given that the State will not experience delays in the adoption of the budget in future fiscal years. Significant delays in the adoption of the State budget could result in delayed payment of State aid to school districts in the State which could adversely affect the financial condition of school districts in the State.

Should the District fail to receive State aid expected from the State in the amounts and at the times expected, occasioned by a delay in the payment of such monies or by a mid-year reduction in State aid, the District is authorized by the Local Finance Law to provide operating funds by borrowing in anticipation of the receipt of uncollected State aid.

Federal Aid Received by the State

The State receives a substantial amount of Federal aid for health care, education, transportation and other governmental purposes, as well as Federal funding to respond to, and recover from, severe weather events and other disasters. Many of the policies that drive this Federal aid may be subject to change under the Federal administration and Congress. Current Federal aid projections, and the assumptions on which they rely, are subject to revision in the future as a result of changes in federal policy, the general condition of the global and national economies and other circumstances.

Reductions in Federal funding levels could have a materially adverse impact on the State budget. In addition to the potential fiscal impact of policies that may be proposed and adopted by the new administration and Congress, the State budget may be adversely affected by other actions taken by the Federal government, including audits, disallowances, and changes to Federal participation rates or other Medicaid rules.

President Trump signed an executive order that directs the Secretary of Education to take all necessary steps to facilitate the closure of the U.S. Department of Education. The executive order aims to minimize the federal role in education but stops short of completely closing the Department as this would require 60 votes in the U.S. Senate. President Trump also indicated his preference that critical functions, like distributing Individuals with Disabilities Education Act funding, would be the responsibility of other federal agencies. The impact that the executive order will have on the State and school districts in the State is unknown at this time.

Building Aid

A portion of the District's State aid consists of building aid which is related to outstanding indebtedness for capital project purposes. In order to receive building aid, the District must have building plans and specifications approved by the Facilities Planning Unit of the State Education Department. A maximum construction and incidental cost allowance is computed for each building project that takes into account a pupil construction cost allowance and assigned pupil capacity. For each project financed with debt obligations, a bond percentage is computed. The bond percentage is derived from the ratio of total approved cost allowances to the total principal borrowed. Approved cost allowances are estimated until a project final cost report is completed.

Building Aid is paid over fifteen years for reconstruction work, twenty years for building additions, or thirty years for new building construction. Building Aid for a specific building project is eligible to begin eighteen months after State Commissioner of Education approval date, for that project, and is paid over the previously described timeframe, assuming all necessary building aid forms are filed with the State in a timely manner. The building aid received is equal to the assumed debt service for that project, which factors in the bond percent, times the building aid ratio that is assigned to the District, and amortized over the predefined timeframe. The building aid ratio is calculated based on a formula that involves the full valuation per pupil in the District compared to a State-wide average.

Pursuant to the provisions of Chapter 760 of the Laws of 1963, the District is eligible to receive a Building Aid Estimate from the New York State Department of Education. Since the gross indebtedness of the District is within the debt limit, the District is not required to apply for a Building Aid Estimate. Based on 2025-26 preliminary building aid ratios, the District expects to receive State building aid of approximately 77.4% of debt service on State Education Department approved expenditures from July 1, 2004 to the present.

The State building aid ratio is calculated each year based upon a formula which reflects Resident Weighted Average Daily Attendance (RWADA) and the full value per pupil compared with the State average. Consequently, the estimated aid will vary over the life of each issue. State building aid is further dependent upon the continued apportionment of funds by the State Legislature.

State Aid History

School district fiscal year (2021-2022): The State's 2021-22 Budget includes \$29.5 billion in state aid to school districts, and significantly increased funding for schools and local governments, including a \$1.4 billion increase in Foundation Aid and a three-year phase-in of the full restoration to school districts of Foundation Aid that was initially promised in 2007. Additionally, the budget includes the use of \$13 billion of federal funds for emergency relief, along with the Governor's Emergency Education Relief, which includes, in part, the allocation of \$629 million to school districts as targeted grants in an effort to address learning loss as a result of the loss of enrichment and after-school activities. In addition, \$105 million of federal funds are to be allocated to expand full-day kindergarten programs. Under the budget, school districts are to be reimbursed for the cost of delivering school meals and instructional materials in connection with COVID-19-related school closures in spring 2020, along with the costs of keeping transportation employees and contractors on stand-by during the short-term school closures prior to the announcement of the closure of schools for the remainder of the 2019-20 year.

School district fiscal year (2022-2023): The State's 2022-23 Enacted Budget provides \$31.5 billion in State funding to school districts for the 2022-23 school year, the highest level of State aid ever. This represents an increase of \$2.1 billion or 7.2 percent compared to the 2021-22 school year, and includes a \$1.5 billion or 7.7 percent Foundation Aid increase. The State's 2022-23 Enacted Budget also programs \$14 billion of federal Elementary and Secondary School Emergency Relief and Governor's Emergency Education Relief funds to public schools. This funding, available for use over multiple years, is designed to assist public schools to reopen for in-person instruction, address learning loss, and respond to students' academic, social, and emotional needs due to the disruptions of the COVID-19 pandemic. The State's 2022-23 Enacted Budget allocates \$100 million over two years for a new State matching fund for school districts with the highest needs to support efforts to address student well-being and learning loss. In addition, the State's 2022-23 Enacted Budget increases federal funds by \$125 million to expand access to full-day prekindergarten programs for four-year-old children in school districts statewide in the 2022-23 school year.

School District fiscal year (2023-2024): The State's 2023-24 Enacted Budget included \$34.5 billion for school aid, an increase of \$3.1 billion or 10%, which was the highest level of State aid to date. The States 2023-24 Budget also provided a \$2.6 billion increase in Foundation Aid, fully funding the program for the first time in history. The State's 2023-24 Enacted Budget provided \$134 million to increase access to free school meals. An additional \$20 million in grant funding established new Early College High School and Pathways in Technology Early College High School Programs. An investment of \$10 million over two years in competitive funding for school districts, boards of cooperative educational services, and community colleges was made to promote job readiness. An additional \$150 million was used to expand high-quality full-day prekindergarten, resulting in universal prekindergarten to be phased into 95% of the State.

School district fiscal year (2024-2025): The State's 2024-25 Enacted Budget provided \$35.9 billion in State funding to school districts for the 2024-25 school year. This represented an increase of \$1.3 billion compared to the 2023-24 school year and included a \$934 million or 3.89 percent Foundation Aid increase. The State's 2024-25 Enacted Budget maintained the "save harmless" provision, which ensured a school district received at least the same amount of Foundation Aid as it received in the prior year. The State's 2024-25 Enacted Budget also authorized a comprehensive study by the Rockefeller Institute and the State Department of Education to develop a modernized school funding formula.

School district fiscal year (2025-2026): The State's 2025-26 Budget includes approximately \$37.6 billion in State funding to school districts for the 2025-2026 school year, an estimated year-to-year funding increase of \$1.7 billion. The State's 2025-26 Budget provides an estimated \$26.3 billion in Foundation Aid, a year over year increase of \$1.42 billion and includes a 2% minimum increase in Foundation Aid to all school districts. The State's 2025-26 Budget also makes a number of alterations to the Foundation Aid formula to more accurately reflect low-income student populations and provide additional aid to low-wealth school districts.

Provisions in the State's 2025-26 Enacted Budget grant the State Budget Director the authority to withhold all or some of the amounts appropriated therein, including amounts that are to be paid on specific dates prescribed in law or regulation (such as State Aid) if, on a cash basis of accounting, a "general fund imbalance" has or is expected to occur in fiscal year 2025-26. Specifically, the State's 2025-26 Enacted Budget provides that a "general fund imbalance" has occurred, and the State Budget Director's powers are activated, if any State fiscal year 2025-26 quarterly financial plan update required by Subdivision 4 of Section 23 of the New York State Finance Law reflects, or if at any point during the final quarter of State fiscal year 2025-26 the State Budget Director projects, that estimated general fund receipts and/or estimated general fund disbursements have or will vary from the estimates included in the State's 2025-26 Enacted Budget financial plan required by sections 22 and 23 of the New York State Finance Law results in a cumulative budget imbalance of \$2 billion or more. Any significant reductions or delays in the payment of State aid could adversely affect the financial condition of school districts in the State.

In January 2001, the State Supreme Court issued a decision in *Campaign for Fiscal Equity v. New York* mandating that the system of apportionment of State aid to school districts within the State be restructured by the Governor and the State Legislature. On June 25, 2002, the Appellate Division of the State Supreme Court reversed that decision. On June 26, 2003, the State Court of Appeals, the highest court in the State, reversed the Appellate Division, holding that the State must, by July 30, 2004, ascertain the actual cost of providing a sound basic education, enact reforms to the system of school funding and ensure a system of accountability for such reforms. The Court of Appeals further modified the decision of the Appellate Division by deciding against a Statewide remedy and instead limited its ruling solely to the New York City school system.

After further litigation, on appeal in 2006, the Court of Appeals held that \$1.93 billion of additional funds for the New York City schools – as initially proposed by the Governor and presented to the Legislature as an amount sufficient to provide a sound basic education – was reasonably determined. State legislative reforms in the wake of The *Campaign for Fiscal Equity* decision included increased accountability for expenditure of State funds and collapsing over 30 categories of school aid for school districts in the State into one classroom operating formula referred to as foundation aid. The stated purpose of foundation aid is to prioritize funding distribution based upon student need. As a result of the Court of Appeals ruling schools were to receive \$5.5 billion increase in foundation aid over a four fiscal year phase-in covering 2007 to 2011.

In school district fiscal year 2009-2010, foundation aid funding was frozen by the State Legislature to the prior fiscal year level, and in the fiscal year thereafter foundation aid funding was reduced through a "gap elimination adjustment" as described above, and other aid adjustments.

A case related to the Campaign for Fiscal Equity, Inc. v. State of New York was heard on appeal on May 30, 2017 in New Yorkers for Students' Educational Rights v. State of New York ("NYSER") and a consolidated case on the right to a sound basic education. The NYSER lawsuit asserts that the State has failed to comply with the original decision in the Court of Appeals in the Campaign for Fiscal Equity case, and asks the Court of Appeals to require the State to develop new methodologies, formulas and mechanisms for determining State aid, to fully fund the foundation aid formula, to eliminate the supermajority requirement for voter approval of budgets which increase school district property tax levies above the property tax cap limitation, and related matters. On June 27, 2017, the Court of Appeals held that the plaintiffs' causes of action were properly dismissed by the earlier Appellate Division decision except insofar as two causes of action regarding accountability mechanisms and sufficient State funding for a "sound basic education" as applicable solely to the school districts in New York City and Syracuse. The Court emphasized its previous ruling in the Campaign for Fiscal Equity case that absent "gross education inadequacies", claims regarding state funding for a "sound basic education" must be made on a district-by-district basis based on the specific facts therein. On October 14, 2021 Governor Kathy Hochul announced that New York State has reached an agreement to settle and discontinue the New Yorkers for Students' Educational Rights v. New York State case, following through on the State's commitment to fully fund the current Foundation Aid formula to New York's school districts over three years and ending the State's prior opposition to providing this much-needed funding to our students. The litigation, which has been ongoing since 2014, sought to require New York State to fully fund the Foundation Aid formula that was put into place following the historic Campaign for Fiscal Equity cases, and had been previously opposed by the State. Foundation Aid was created in 2007, and takes school district wealth and student need into account to create an equitable distribution of state funding to schools. However, New York State has never fully funded Foundation Aid. The new settlement requires New York State to phase-in full funding of Foundation Aid by the FY 2024 budget. In the FY 2022 Enacted State Budget approved in April, the Executive and Legislature agreed to fully fund Foundation Aid by the FY 2024 budget and enshrined this commitment into law. A breakdown of currently anticipated Foundation Aid funding is available as follows:

A breakdown of currently anticipated Foundation Aid funding is available below

- FY 2022: \$19.8 billion, covering 30% of the existing shortfall
- FY 2023: Approximately \$21.3 billion, covering 50% of the anticipated shortfall
- FY 2024: Approximately \$23.2 billion, eliminating the anticipated shortfall, and funding the full amount of Foundation Aid for all school districts
- FY 2025: Funding the full amount of Foundation Aid for all school districts
- FY 2026: \$26.3 billion in Foundation Aid, a year over year increase of \$1.42 billion and a 2% minimum increase in Foundation Aid to all school districts

The State's 2025-26 Budget also makes a number of alterations to the Foundation Aid formula to more accurately reflect low-income student populations and provide additional aid to low-wealth school districts.

State Aid Revenues

The following table illustrates the percentage of total general fund revenues of the District for the below fiscal years comprised of State aid.

Fiscal Year	Total State Aid	Total Revenues (1)	Percentage of Total Revenues Consisting of State Aid
2019-2020	\$ 6,982,470	\$ 13,044,023	53.53%
2020-2021	6,465,664	12,685,903	50.97
2021-2022	6,344,190	12,716,736	49.89
2022-2023	6,328,173	12,860,055	49.21
2023-2024	6,339,836	12,941,254	48.99
2024-2025 (Budgeted)	6,092,276	12,394,389	49.15
2024-2025 (Unaudited)	6,594,232	13,263,323	49.72
2025-2026 (Budgeted)	7,329,486	13,855,663	52.90

⁽¹⁾ General Fund only. Does not include interfund transfers or appropriated fund balance where applicable.

Source: Audited Financial Statements for the 2019-2020 through 2023-2024 fiscal years, unaudited results for the 2024-2025 fiscal year, and adopted budgets of the District for the 2024-2025 and 2025-2026 fiscal years. This table is not audited. The unaudited projections for the 2024-2025 fiscal year are based upon certain current assumptions and estimates, and the audited results may vary therefrom.

District Facilities

The District currently operates the following facilities:

Name	<u>Grades</u>	<u>Capacity</u>	Year(s) Built
Romulus Central School	Pre-K-12	700	1938, '00, '06

Source: District officials.

Enrollment Trends

	Actual		Projected
School Year	<u>Enrollment</u>	School Year	<u>Enrollment</u>
2020-2021	457	2025-2026	440
2021-2022	450	2026-2027	440
2022-2023	440	2027-2028	440
2023-2024	456	2028-2029	440
2024-2025	431	2029-2030	440

Source: District officials.

Employees

The District currently has 103 full-time and 35 substitute employees. The District employees are represented by various unions as follows:

<u>Association</u>	Periods Covered	Number of Members	<u>Affiliation</u>
Romulus Faculty Association	07-01-24/06-30-28	56	New York State United Teachers
Civil Service Employees'			
Association, Local 1000	07-01-22/06-30-26	41	AFSCME/AFL-CIO Local 850
Romulus Administrators and	07-01-23/06-30-26	3	SAANYS
Supervisors Association			

Source: District officials.

Status and Financing of Employee Pension Benefits

Substantially all employees of the District are members of either the New York State and Local Employees' Retirement System ("ERS") (for non-teaching and non-certified administrative employees) or the New York State Teachers' Retirement System ("TRS") (for teachers and certified administrators). (Both Systems are referred to together hereinafter as the "Retirement Systems" where appropriate.) These Retirement Systems are cost-sharing multiple public employer retirement systems. The obligation of employers and employees to contribute and the benefits to employees are governed by the New York State Retirement and Social Security Law (the "Retirement System Law"). The Retirement Systems offer a wide range of plans and benefits which are related to years of service and final average salary, vesting of retirement benefits, death and disability benefits and optional methods of benefit payments. All benefits generally had vested after ten years of credited service; however, this was changed to five years as of April 9, 2022. The Retirement System Law generally provides that all participating employers in each retirement system are jointly and severally liable for any unfunded amounts. Such amounts are collected through annual billings to all participating employers. Generally, all employees, except certain part-time employees, participate in the Retirement Systems. The Retirement Systems are non-contributory with respect to members hired prior to July 27, 1976. All members working less than ten years must contribute 3% (ERS) or 3.5% (TRS) of gross annual salary towards the cost of retirement programs.

On December 12, 2009, a new Tier V was signed into law. The legislation created a new Tier V pension level, the most significant reform of the State's pension system in more than a quarter-century. Key components of Tier V include:

- Raising the minimum age at which most civilians can retire without penalty from 55 to 62 and imposing a penalty of up to 38% for any civilian who retires prior to age 62.
- Requiring ERS employees to continue contributing 3% of their salaries and TRS employees to continue contributing 3.5% toward pension costs so long as they accumulate additional pension credits.
- Increasing the minimum years of service required to draw a pension from 5 years to 10 years, which has since been changed to 5 years as of April 9, 2022 (for both Tier V and Tier VI).
- Capping the amount of overtime that can be considered in the calculation of pension benefits for civilians at \$15,000 per year, and for police and firefighters at 15% of non-overtime wages.

On March 16, 2012, the Governor signed into law the new Tier VI pension program, effective for new ERS and TRS employees hired after April 1, 2012. The Tier VI legislation provides for increased employee contribution rates of between 3% and 6% and contributions at such rates continue so long as such employee continues to accumulate pension credits, an increase in the retirement age from 62 years to 63 years, a readjustment of the pension multiplier, and a change in the time period for the final average salary calculation from 3 years to 5 years. Effective April 20, 2024, this final average salary calculation for ERS Tier VI members has been changed from five years to the three highest consecutive years of earnings. Tier VI employees would vest in the system after ten years of employment; and employees will continue to make employee contribution throughout employment. As of April 9, 2022, vesting requirements were modified, resulting in employees becoming vested after five years.

The District is required to contribute at an actuarially determined rate. The actual contributions for the fiscal years 2019-2020 through and including 2024-2025 and budgeted figures for the 2025-2026 fiscal years are as follows:

Fiscal Year	<u>ERS</u>	TRS
2020-2021	\$ 162,539	\$ 343,271
2021-2022	156,196	386,004
2022-2023	128,980	426,021
2023-2024	148,000	324,363
2024-2025	190,232	355,000
2025-2026 (Budgeted)	257,602	442,958
· = · ·		

Source: District officials.

Pursuant to various laws enacted between 1991 and 2002, the State Legislature authorized local governments to make available certain early retirement incentive programs to its employees.

The District offered early retirement incentives during the below fiscal years as follows:

Fiscal Year	Staff Participants	Replacement Cost	Savings
2020-2021	5	\$ 2,000	\$ 168,820
2021-2022	0	0	0
2022-2023	N/A	N/A	N/A
2023-2024	0	0	0
2024-2025	0	0	0

Note: The District did not offer early retirement incentives for the 2022-2023 fiscal year.

<u>Historical Trends and Contribution Rates.</u> Historically there has been a State mandate requiring full (100%) funding of the annual actuarially required local governmental contribution out of current budgetary appropriations. With the strong performance of the Retirement System in the 1990s, the locally required annual contribution declined to zero. However, with the subsequent decline in the equity markets, the pension system became underfunded. As a result, required contributions increased substantially to 15% to 20% of payroll for the employees' and the police and fire retirement systems, respectively. Wide swings in the contribution rate resulted in budgetary planning problems for many participating local governments.

A chart of average ERS and TRS rates as a percent of payroll (2021-22 to 2025-26) is shown below:

State Fiscal Year	<u>ERS</u>	<u>TRS</u>
2021-22	16.2%	9.80%
2022-23	11.6	10.29
2023-24	13.1	9.76
2024-25	15.2	10.11
2025-26	16.5	9.59*

^{*}Estimated.

In 2003, Chapter 49 of the Laws of 2003 amended the Retirement and Social Security Law and the Local Finance Law. The amendments empowered the State Comptroller to implement a comprehensive structural reform program for ERS. The reform program established a minimum contribution for any local governmental employer equal to 4.5% of pensionable salaries for bills which were due December 15, 2003 and for all fiscal years thereafter, as a minimum annual contribution where the actual rate would otherwise be 4.5% or less due to the investment performance of the fund. In addition, the reform program instituted a billing system to match the budget cycle of municipalities and school districts that will advise such employers over one year in advance concerning actual pension contribution rates for the next annual billing cycle. Under the previous method, the requisite ERS contributions for a fiscal year could not be determined until after the local budget adoption process was complete. Under the new system, a contribution for a given fiscal year is based on the valuation of the pension fund on the prior April 1 of the calendar year preceding the contribution due date instead of the following April 1 in the year of contribution so that the exact amount may now be included in a budget.

Chapter 57 of the Laws of 2010 (Part TT) amended the Retirement and Social Security Law to authorize participating employers, if they so elect, to amortize an eligible portion of their annual required contributions to ERS when employer contribution rates rise above certain levels. The option to amortize the eligible portion began with the annual contribution due February 1, 2011. The amortizable portion of an annual required contribution is based on a "graded" rate by the State Comptroller in accordance with formulas provided in Chapter 57. Amortized contributions are to be paid in equal annual installments over a ten-year period, but may be prepaid at any time. Interest is to be charged on the unpaid amortized portion at a rate to be determined by the State Comptroller, which approximates a market rate of return on taxable fixed rate securities of a comparable duration issued by comparable issuers. The interest rate is established annually for that year's amortized amount and then applies to the entire ten years of the amortization cycle of that amount. When in any fiscal year, the participating employer's graded payment eliminates all balances owed on prior amortized amounts, any remaining graded payments are to be paid into an employer contribution reserve fund established by the State Comptroller for the employer, to the extent that amortizing employer has no currently unpaid prior amortized amounts, for future such use.

The District is not amortizing any pension payments, nor does it intend to do so in the foreseeable future.

<u>Stable Rate Pension Contribution Option.</u> The 2013-14 State Budget included a provision that provides local governments and school districts, including the District, with the option to "lock-in" long-term, stable rate pension contributions for a period of years determined by the State Comptroller and ERS and TRS. The stable rates would be 12% for ERS and 14% for TRS. The pension contribution rates under this program would reduce near-term payments for employers, but will require higher than normal contributions in later years.

The District did not participate in the Stable Rate Pension Contribution Option, nor does it intend to do so in the foreseeable future.

The investment of monies, and assumptions underlying same, of the Retirement Systems covering the District's employees is not subject to the direction of the District. Thus, it is not possible to predict, control or prepare for future unfunded accrued actuarial liabilities of the Retirement Systems ("UAALs"). The UAAL is the difference between total actuarially accrued liabilities and actuarially calculated assets available for the payment of such benefits. The UAAL is based on assumptions as to retirement age, mortality, projected salary increases attributed to inflation, across-the-board raises and merit raises, increases in retirement benefits, cost-of-living adjustments, valuation of current assets, investment return and other matters. Such UAALs could be substantial in the future, requiring significantly increased contributions from the District which could affect other budgetary matters. Concerned investors should contact the Retirement Systems administrative staff for further information on the latest actuarial valuations of the Retirement Systems.

The State's 2019-2020 Enacted Budget, which was signed into law as Chapter 59 of the Laws of 2019, includes a provision that allows school districts in the State to establish a reserve fund for the purpose of funding the cost of TRS contributions, as a sub-fund of retirement contribution reserve funds presently authorized for amounts payable to the ERS by a school district. School districts will be permitted to pay into such reserve fund during any particular fiscal year, an amount not to exceed two percent of the total compensation or salaries of all district-employed teachers who are members of the TRS paid during the immediately preceding fiscal year; provided that the balance of such fund may not exceed ten percent of the total compensation or salaries of all district-employed teachers who are members of the TRS paid during the immediately preceding fiscal year. The District has established a reserve fund for this purpose.

Other Post-Employment Benefits

<u>Healthcare Benefits.</u> It should also be noted that the District provides employment healthcare benefits to various categories of former employees. These costs may be expected to rise substantially in the future. There is now an accounting rule that requires governmental entities, such as the District, to account for employment healthcare benefits as it accounts for vested pension benefits.

School districts and Boards of Cooperative Educational Services, unlike other municipal units of government in the State, have been prohibited from reducing health benefits received by or increasing health care contributions paid by retirees below the level of benefits or contributions afforded to or required from active employees since the implementation of Chapter 729 of the Laws of 1994. Legislative attempts to provide similar protection to retirees of other local units of government in the State have not succeeded as of this date. Nevertheless, many such retirees of all varieties of municipal units in the State do presently receive such benefits.

<u>OPEB</u>. OPEB refers to "other post-employment benefits," meaning other than pension benefits, disability benefits and OPEB consist primarily of health care benefits, and may include other benefits such as disability benefits and life insurance. Until now, these benefits have generally been administered on a pay-as-you-go basis and have not been reported as a liability on governmental financial statements.

<u>GASB 75.</u> In 2015, the Governmental Accounting Standards Board ("GASB") released new accounting standards for public Other Post-Employment Benefits ("OPEB") plans and participating employers. These standards, GASB Statement No. 75, Accounting and Financial Reporting for Postemployment Benefits Other Than Pensions ("GASB 75"), have substantially revised the valuation and accounting requirements previously mandated under GASB Statements No. 43 and 45. The District implemented GASB 75 for the fiscal year ended June 30, 2018. The implementation of this statement requires school districts to report OPEB liabilities, OPEB expenses, deferred outflow of resources and deferred inflow of resources related to OPEB. GASB Statement No. 75 replaced GASB Statement 45, which also required the District to calculate and report a net OPEB obligation. However, under GASB 45 districts could amortize the OPEB liability over a period of years, whereas GASB 75 requires districts to report the entire OPEB liability on the statement of net position.

The District contracted with BOCES (EBS-RMSCO) to calculate its actuarial valuation under GASB. The following outlines the changes to the Total OPEB Liability during the below fiscal years, by source.

Balance beginning at June 30:	 2022	 2023
Changes for the year:	\$ 7,516,465	\$ 5,013,469
Service cost	197,397	212,320
Interest	269,841	187,722
Differences between expected and actual experience	(2,585,829)	-
Changes in assumptions or other inputs	(200,345)	(188,803)
Changes of benefit terms	=	-
Benefit payments	 (184,060)	 (166,906)
Net Changes	\$ (2,502,996)	\$ 44,333
Balance ending at June 30:	 2023	2024
	\$ 5,013,469	\$ 5,057,802

Note: The above table is not audited. For additional information see "APPENDIX – D" attached hereto.

There is no authority in current State law to establish a trust account or reserve fund for this liability. The District has reserved \$0 towards its OPEB liability. The District funds this liability on a pay-as-you-go basis.

The District's unfunded actuarial accrued OPEB liability could have a material adverse impact upon the District's finances and could force the District to reduce services, raise taxes or both.

Under GASB 75, an actuarial valuation will be required every 2 years for all plans, however, the Alternative Measurement Method continues to be available for plans with less than 100 members.

Other Information

The statutory authority for the power to spend money for the object or purpose, or to accomplish the object or purpose, for which the Notes are to be issued is the Education Law and the Local Finance Law.

The District is in compliance with the procedure for the publication of the estoppel notice with respect to the Notes as provided in Title 6 of Article 2 of the Local Finance Law.

No principal or interest upon any obligation of the District is past due.

The fiscal year of the District is July 1 to June 30.

Except for as shown under "STATUS OF INDEBTEDNESS – Estimated Overlapping Indebtedness", this Official Statement does not include the financial data of any political subdivision having power to levy taxes within the District.

Financial Statements

The District retains independent Certified Public Accountants. The last audit report covers the period ending June 30, 2024 and is attached hereto as "APPENDIX – D". In addition, the State Comptroller's office, i.e., the Department of Audit and Control, periodically performs a compliance review to ascertain whether the District has complied with the requirements of various State and Federal statutes. Certain financial information of the District can be found attached as Appendices to the Official Statement.

The District complies with the Uniform System of Accounts as prescribed for Districts in New York State by the State. This system differs from generally accepted accounting principles as prescribed by the American Institute of Certified Public Accountants' Industry Audit Guide, "Audits of State and Local Governmental Units", and codified in Government Accounting, Auditing and Financial Reporting (GAAFR), published by the Governmental Accounting Standards Board (GASB).

Beginning with the fiscal year ending June 30, 2003, the District issues its financial statements in accordance with GASB Statement No. 34. This statement includes reporting of all assets including infrastructure and depreciation in the Government Wide Statement of Activities, as well as the Management's Discussion and Analysis.

Mengel Metzger Barr & Co. LLP, the independent auditor for the District, has not been engaged to perform and has not performed, since the date of its report included herein, any procedures on the financial statements addressed in that report. Mengel Metzger Barr & Co. LLP also has not performed any procedures relating to this Official Statement.

Anticipated Unaudited Results of Operations for Fiscal Year Ending June 30, 2025

Based on preliminary estimates, the District expects to end the fiscal year ending June 30, 2025 with an unappropriated unreserved fund balance of \$582,766.

Summary unaudited information for the General Fund for the period ending June 30, 2025 is as follows:

 Revenues:
 \$ 13,263,323

 Expenditures:
 12,935,227

 Excess (Deficit) Revenues Over Expenditures:
 \$ 328,096

 Beginning Fund Balance at June 30, 2024:
 \$ 539,738

 Total Projected Fund Balance at June 30, 2025:
 \$ 582,766

(1) Represents unassigned fund balance only.

Note: These projections are based upon certain current assumptions and estimates, and the audited results may vary therefrom.

New York State Comptroller Report of Examination

The State Comptroller's office, i.e., the Department of Audit and Control, periodically performs a compliance review to ascertain whether the District has complied with the requirements of various State and Federal statutes. These audits can be found by visiting the Audits of Local Governments section of the Office of the State Comptroller website.

The Office of the State Comptroller has not released an audit of the District within the past five years, nor are there any that are currently in progress or pending release.

Note: Reference to website implies no warranty of accuracy of information therein, and the website is not incorporated by reference herein.

The State Comptroller's Fiscal Stress Monitoring System

The New York State Comptroller has reported that New York State's school districts and municipalities are facing significant fiscal challenges. As a result, the Office of the State Comptroller has developed a Fiscal Stress Monitoring System ("FSMS") to provide independent, objectively measured and quantifiable information to school district and municipal officials, taxpayers and policy makers regarding the various levels of fiscal stress under which the State's school districts and municipalities are operating.

The fiscal stress scores are based on financial information submitted as part of each school district's ST-3 report filed with the State Education Department annually, and each municipality's annual report filed with the State Comptroller. Using financial indicators that include year-end fund balance, cash position and patterns of operating deficits, the system creates an overall fiscal stress score which classifies whether a school district or municipality is in "Significant Fiscal Stress", in "Moderate Fiscal Stress," as "Susceptible Fiscal Stress" or "No Designation". Entities that do not accumulate the number of points that would place them in a stress category will receive a financial score but will be classified in a category of "No Designation." This classification should not be interpreted to imply that the entity is completely free of fiscal stress conditions. Rather, the entity's financial information, when objectively scored according to the FSMS criteria, did not generate sufficient points to place them in one of the three established stress categories.

The reports of the State Comptroller for the past three fiscal years of the District are as follows:

Fiscal Year Ending	Stress Designation	Fiscal Score
2024	No Designation	20.0
2023	No Designation	20.0
2022	No Designation	10.0

Source: Website of the Office of the New York State Comptroller.

Note: Reference to website implies no warranty of accuracy of information therein, and the website is not incorporated by reference herein.

TAX INFORMATION

Taxable Assessed Valuations

<u>Fiscal Year Ending June 30:</u> Towns of:	<u>2021</u>	<u>2022</u>	<u>2023</u>	<u>2024</u>	<u>2025</u>
Fayette	\$ 79,109,924	\$ 79,798,578	\$ 79,137,776	\$ 79,541,490	\$ 78,750,210
Romulus	70,308,851	70,517,228	71,178,101	71,322,006	71,731,467
Varick	 148,297,939	 147,996,131	 154,955,215	 156,294,471	 155,873,873
Total Assessed Values	\$ 297,716,714	\$ 298,311,937	\$ 305,271,092	\$ 307,157,967	\$ 306,355,550
State Equalization Rates					
Towns of:					
Fayette	100.00%	100.00%	90.00%	72.00%	66.00%
Romulus	65.00%	64.00%	58.00%	49.00%	48.00%
Varick	 69.00%	 69.00%	 62.00%	53.00%	 51.00%
Total Taxable Full Valuation	\$ 402,201,936	\$ 404,468,893	\$ 460,579,492	\$ 550,924,634	\$ 574,394,101

Source: District officials.

Tax Rate Per \$1,000 (Equalized Value)

Fiscal Year Ending June 30:	<u>2021</u>	<u>2022</u>	<u>2023</u>	<u>2024</u>	<u>2025</u>
	\$ 14.30	\$ 14.35	\$ 12.71	\$ 10.83	\$ 10.69

Source: District officials.

Tax Levy and Tax Collection Record

Fiscal Year Ending June 30:	<u>2021</u>	<u>2022</u>	<u>2023</u>	<u>2024</u>	<u>2025</u>
Total Tax Levy	\$ 5,751,810	\$ 5,803,576	\$ 5,855,808	\$ 5,967,068	\$ 6,140,113
Amount Uncollected (1)	297,582	296,133	251,857	298,467	301,798
% Uncollected	5.17%	5.10%	4.30%	5.00%	4.92%

⁽¹⁾ See "Tax Collection Procedure" herein.

Source: District officials.

Tax Collection Procedure

School taxes are due September 1, payable through September 30 without penalty to the School Tax Collector. Payments from October 1 to October 31 carry a 2% penalty, and from November 1 to November 30 carry a 3% penalty. No payments are accepted after November 30. School taxes which remain unpaid after November 30, plus accrued interest and penalties, are relieved on the following year's town and county tax bills. The District is reimbursed by the County for any unpaid taxes in April of the year following the year of levy, and is thus assured of 100% collection of its annual levy.

Real Property Tax Revenues

The following table illustrates the percentage of total general fund revenues of the District for the below fiscal years comprised of Real Property Taxes and Tax Items.

			Percentage of Total
		Total Property Taxes	Revenues Consisting of
Fiscal Year	Total Revenues (1)	and Tax Items	Real Property Tax
2019-2020	\$ 13,044,023	\$ 5,816,812	44.59%
2020-2021	12,685,903	5,802,648	45.74
2021-2022	12,716,736	5,948,516	46.78
2022-2023	12,860,055	5,889,334	45.80
2023-2024	12,941,254	6,007,308	46.42
2024-2025 (Budgeted)	12,394,389	6,179,113	49.85
2024-2025 (Unaudited)	13,263,323	6,140,113	46.29
2025-2026 (Budgeted)	13,855,663	6,351,177	45.84

⁽¹⁾ General Fund only. Does not include interfund transfers or appropriated fund balance where applicable.

Source: Audited Financial Statements for the 2019-2020 through 2023-2024 fiscal years, unaudited results for the 2024-2025 fiscal year, and adopted budgets of the District for the 2024-2025 and 2025-2026 fiscal years. This table is not audited. The unaudited projections for the 2024-2025 fiscal year are based upon certain current assumptions and estimates, and the audited results may vary therefrom.

Larger Taxpayers 2024 for 2024-2025 Tax Roll

<u>Name</u>	<u>Type</u>	Full Valuation
New York State Electric & Gas	Utility	\$4,588,224
Deer Haven Park LLC	Depot	3,835,600 (1)
Spring Meadows	Multiple Residences	2,478,600
Peterson, David and Jean	Vineyard	1,669,590
Neil & Lisa Oliver	Vineyard	1,596,532
Trellis Properties, LLC	Rental	1,519,800
Bar-D-Farms	Farm	962,716
KM Realty, LLC	Sales Outlet	949,331
623 Lerch Rd. (Three Brothers)	Winery	947,571
Zugibe Enterprises, LLC	Winery	871,771

⁽¹⁾ Previous largest taxpayer. Significant change from prior year.

The ten larger taxpayers listed have a total estimated full valuation of \$19,419,735, which represents 3.38% of the tax base of the District for the 2024-2025 fiscal year.

The District does not have any pending or outstanding tax certioraris that are known or believed could have a material impact on the finances of the District.

Source: District tax rolls.

STAR - School Tax Exemption

The STAR (School Tax Relief) program provides State-funded exemptions from school property taxes to homeowners for their primary residences. School districts are reimbursed by the State for real property taxes exempted pursuant to the STAR Program. Homeowners over 65 years of age with household adjusted gross incomes, less the taxable amount of total distributions from individual retirement accounts and individual retirement annuities ("STAR Adjusted Gross Income") of \$107,300 or less in the 2025-2026 school year, increased annually according to a cost of living adjustment, are eligible for a "full value" exemption of the first \$86,100 of the full value of a home for the 2025-2026 school year (adjusted annually). Other homeowners with household STAR Adjusted Gross income not in excess of \$250,000 (\$500,000 in the case of a STAR credit, as discussed below) are eligible for a \$30,000 "full value" exemption on their primary residence.

The 2019-2020 State Budget made several changes to the STAR program, which went into effect immediately. The changes are intended to encourage homeowners to switch from the STAR exemption to the STAR credit. The income limit for the exemption was lowered to \$250,000, compared with a \$500,000 limit for the credit. The amount received for the STAR exemption will remain the same each year, while the amount of the STAR credit can increase up to two percent annually. Homeowners with STAR Adjusted Gross Income of \$250,000 or less have the option to select the credit or the exemption.

The 2020-2021 State Budget further modified the STAR program. Under such legislation, property owners with property tax delinquencies greater than one year are not eligible for the Basic STAR exemption or the Basic STAR credit. Recipients of the Enhanced STAR exemptions and credits are not impacted by this program; they may continue to receive STAR benefits even if their property taxes are delinquent.

The below table lists the basic and enhanced exemption amounts for the 2025-2026 District tax roll for the municipalities applicable to the District:

<u>Towns</u>	Enhanced Exemption	Basic Exemption	Date Certified
Fayette	\$ 58,030	\$ 21,390	4/10/2025
Romulus	41,330	14,400	4/10/2025
Varick	43.910	15,300	4/10/2025

\$322,332 of the District's \$6,140,113 school tax levy for the 2024-2025 fiscal year was exempted by the STAR Program. The District received full reimbursement of such exempt taxes from the State by January 2025.

Approximately \$330,000 of the District's \$6,318,177 school tax levy for the 2025-2026 fiscal year is expected to be exempt by the STAR Program. The District anticipates receiving full reimbursement of such exempt taxes from the State by January 2026.

Additional Tax Information

Real property located in the District is assessed by Town Assessors.

Veterans' and senior citizens' exemptions are offered to those who qualify.

The total valuation of the District is estimated to be categorized as follows: Residential-62%, Land-18%, Agricultural-15%, Industrial-3% and Commercial-2%.

The estimated annual school district property tax bill of a \$100,000 market value residential property located in the District is approximately \$1,069.

TAX LEVY LIMITATION LAW

On June 24, 2011, Chapter 97 of the Laws of 2011 was signed into law by the Governor ("Chapter 97" or the "Tax Levy Limitation Law"). The Tax Levy Limitation Law applies to all local governments, including school districts (with the exception of New York City, and the counties comprising New York City and school districts in New York City, Buffalo, Rochester, Syracuse, and Yonkers.)

Prior to the enactment of the Tax Levy Limitation Law, there was no statutory limitation on the amount of real property taxes that a school district could levy as part of its budget if its budget had been approved by a simple majority of its voters. In the event the budget had been defeated by the voters, the school district was required to adopt a contingency budget. Under a contingency budget, school budget increases were limited to the lesser of four percent (4%) of the prior year's budget or one hundred twenty percent (120%) of the consumer price index ("CPI").

Chapter 97 requires that a school district submit its proposed tax levy to the voters each year beginning with the 2012-2013 fiscal year.

Chapter 97 restricts, among other things, the amount of real property taxes that may be levied by or on behalf of a school district in a particular year. It was to expire on June 15, 2020 unless extended; legislation has since made it permanent. Pursuant to the Tax Levy Limitation Law, the tax levy of a school district cannot increase by more than the lesser of (i) two percent (2%) or (ii) the annual increase in the CPI, over the amount of the prior year's tax levy. Certain adjustments are permitted for taxable real property full valuation increases due to changes in physical or quantity growth in the real property base as defined in Section 1220 of the Real Property Tax Law. A school district can exceed the tax levy limitation for the coming fiscal year only if the voters of such school district first approve a tax levy by at least 60% affirmative vote of those voting to override such limitation for such coming fiscal year only. Tax levies that do not exceed the limitation will only require approval by at least 50% of those voting. In the event that the voters reject a tax levy and the district does not go out for a second vote, or if a second vote is likewise defeated, Chapter 97 provides that the tax levy for the new fiscal year may not exceed the tax levy for the prior fiscal year.

A school district's calculation of each fiscal year's tax levy limit is subject to review by the Commissioner of Education and the Commissioner of Taxation and Finance prior to adoption of each fiscal year budget.

There are exceptions for school districts to the tax levy limitation provided in Chapter 97, including expenditures made on account of certain tort settlements and certain increases in the average actuarial contribution rates of the New York State and Local Employees' Retirement System and the Teachers' Retirement System. School districts are also permitted to carry forward a certain portion of their unused levy limitation from a prior year.

There is also an exception for school districts for "Capital Local Expenditures" subject to voter approval where required by law. This term is defined in a manner that does not include certain items for which a school district may issue debt, including the payment of judgments or settled claims, including tax certiorari payments, and cashflow borrowings, including tax anticipation notes, revenue anticipation notes, budget notes and deficiency notes. "Capital Local Expenditures", are defined as "the taxes associated with budgeted expenditures resulting from the financing, refinancing, acquisition, design, construction, reconstruction, rehabilitation, improvement, furnishing and equipping of or otherwise providing for school district capital facilities or school district capital equipment, including debt service and lease expenditures, and transportation capital debt service, subject to the approval of the qualified voters where required by law". The portion of the tax levy necessary to support "Capital Local Expenditures" is defined as the "Capital Tax Levy", and is an exclusion from the tax levy limitation.

On February 20, 2013, the New York State United Teachers ("NYSUT") and several individuals filed a lawsuit in State Supreme Court in Albany County seeking a declaratory judgment and a preliminary injunction that the Tax Levy Limitation Law is unconstitutional as it applies to public school districts. On September 23, 2014, a justice of the New York State Supreme Court dismissed each of NYSUT's causes of action but granted NYSUT's motion to amend the complaint. NYSUT subsequently served a second amended complaint seeking a preliminary injunction and challenging the Tax Levy Limitation Law as violative of the

Education Article of the New York State Constitution, the Equal Protection and Due Process clauses and the First Amendment. On March 16, 2015 a New York State Supreme Court Justice denied NYSUT's motion for a preliminary injunction and dismissed all causes of action contained in NYSUT's second amended complaint. NYSUT appealed the decision to continue its challenge to the constitutionality of the Tax Levy Limitation Law. On May 5, 2016 the Appellate Division upheld the lower court dismissal, noting that while the State is required to provide the opportunity of a sound basic education, the Constitution "does not require that equal educational offerings be provided to every student", and further noted "the legitimate government interest of restraining crippling property tax increases". An appeal by NYSUT was dismissed on October 20, 2016 by the Court of Appeals, New York's highest court, on the ground that no substantial constitutional question was directly involved and thereafter leave to appeal was denied on January 14, 2017 by the Court of Appeals.

Certain additional restrictions on the amount of the personal income tax credit are set forth in Chapter 59 in order for the tax cap to qualify as one which will provide the tax credit benefit to such real property taxpayers. The refundable personal income tax credit amount is increased in the second year if compliance occurs in both taxable years.

For the second taxable year of the program, the refundable personal income tax credit for real property taxpayers is additionally contingent upon adoption by the school district or municipal unit of a state approved "government efficiency plan" which demonstrates "three-year savings and efficiencies of at least one per cent per year from shared services, cooperation agreements and/or mergers or efficiencies".

Municipalities, school districts and independent special districts must provide certification of compliance with the requirements of the new provisions to certain state officials in order to render their real property taxpayers eligible for the personal income tax credit.

While the provisions of Chapter 59 do not directly further restrict the taxing power of the affected municipalities, school districts and special districts, they do provide an incentive for such tax levies to remain within the tax cap limits established by the Tax Levy Limitation Law. The implications of this for future tax levies and for operations and services of the District are uncertain at this time.

An additional real property tax rebate program applicable solely to school districts was enacted by Chapter 20 of the Laws of 2015, signed into law by the Governor on June 26, 2015. While it is understood that the program applies in the years 2016 through 2019 and includes continued tax cap compliance, further details and implications are not available at this time.

See "THE SCHOOL DISTRICT - Budgetary Procedures" herein for additional information regarding the District's Tax Levy.

STATUS OF INDEBTEDNESS

Constitutional Requirements

The New York State Constitution limits the power of the District (and other municipalities and certain school districts of the State) to issue obligations and to otherwise contract indebtedness. Such constitutional limitations in summary form, and as generally applicable to the District and the Notes include the following:

<u>Purpose and Pledge.</u> The District shall not give or loan any money or property to or in aid of any individual or private corporation or private undertaking or give or loan its credit to or in aid of any of the foregoing or any public corporation.

The School District may contract indebtedness only for a District purpose and shall pledge its faith and credit for the payment of principal of and interest thereon.

<u>Payment and Maturity.</u> Except for certain short-term indebtedness contracted in anticipation of taxes or to be paid within three fiscal year periods, indebtedness shall be paid in annual installments commencing no later than two years after the date such indebtedness shall have been contracted and ending no later than the expiration of the period of probable usefulness of the object or purpose determined by statute; unless substantially level or declining annual debt service is authorized by the Board of Education and utilized, no installment may be more than fifty percent in excess of the smallest prior installment. The District is required to provide an annual appropriation for the payment of interest due during the year on its indebtedness and for the amounts required in such year for amortization and redemption of its serial bonds or such required annual installments on its notes.

Statutory Procedure

In general, the State Legislature has authorized the power and procedure for the District to borrow and incur indebtedness by the enactment of the Local Finance Law, subject, of course, to the constitutional provisions set forth above. The power to spend money, however, generally derives from other law, including the Education Law.

The District has the power to contract indebtedness for any School District purpose provided that the aggregate principal amount thereof shall not exceed ten per centum of the full valuation of the taxable real estate of the District as required by the Local Finance Law and subject to certain enumerated deductions such as State aid for building purposes. The statutory method for determining full valuation is by dividing the assessed valuation of taxable real estate for the last completed assessment roll by the equalization rate established by the State Office of Real Property Services in accordance with applicable State law.

The District is generally required by such laws to submit propositions for the expenditure of money for capital purposes to the qualified electors of the District. Upon approval thereby, the Board of Education may adopt a bond resolution authorizing the issuance of bonds, and notes in anticipation of the bonds.

Each bond resolution usually authorizes the construction, acquisition or installation of the object or purpose to be financed, sets forth the plan of financing and specifies the maximum maturity of the bonds subject to the legal (Constitution, Local Finance Law and case law) restrictions relating to the period of probable usefulness with respect thereto.

The Local Finance Law also provides that where a bond resolution is published with a statutory form of notice, the validity of the bonds authorized thereby, including bond anticipation notes issued in anticipation of the sale thereof, may be contested only if:

- (1) Such obligations are authorized for a purpose for which the School District is not authorized to expend money, or
- (2) There has not been substantial compliance with the provisions of law which should have been complied with in the authorization of such obligations and an action contesting such validity, is commenced within twenty days after the date of such publication or,
- (3) Such obligations are authorized in violation of the provisions of the Constitution.

The District complied with this estoppel procedure. It is a procedure that is recommended by Bond Counsel, but it is not an absolute legal requirement.

The Board of Education, as the finance board of the School District, has the power to enact bond resolutions. In addition, such finance board has the power to authorize the sale and issuance of obligations. However, such finance board may delegate the power to sell the obligations to the President of the Board of Education, the chief fiscal officer of the District, pursuant to the Local Finance Law.

Statutory Law in New York permits bond anticipation notes to be renewed each year provided annual principal installments are made in reduction of the total amount of such notes outstanding, commencing no later than two years from the date of the first of such notes and provided that such renewals do not exceed five years beyond the original date of borrowing. (See "Payment and Maturity" under "Constitutional Requirements" herein, and "Details of Outstanding Indebtedness" herein).

In general, the Local Finance Law contains provisions providing the District with power to issue certain other short-term general obligation indebtedness including revenue and tax anticipation notes and budget notes (see "Details of Outstanding Indebtedness" herein).

Debt Outstanding End of Fiscal Year

Fiscal Years Ending June 30:	<u>2020</u>	<u>2021</u>	<u>2022</u>	<u>2023</u>	<u>2024</u>
Bonds	\$ 4,075,000	\$ 3,250,000	\$ 2,825,000	\$ 6,935,000	\$ 6,175,000
Bond Anticipation Notes	7,350,000	6,435,000	5,285,000	0	0
Other Indebtedness (1)	0	0	4,390	47,823	49,841
Total Debt Outstanding	\$ 11,425,000	\$ 9,685,000	\$ 8,114,390	\$ 6,982,823	\$ 6,224,841

⁽¹⁾ In 2022, the District implemented GASB Statement No. 87 for accounting and reporting leases. GASB Statement No. 87 requires the recognition of certain lease assets and liabilities for leases previously classified as operating leases along with the recognition of inflows and outflows of resources, as applicable.

Note: Apart from as noted above, the figures above do not include any energy performance contract, capital lease, or installment purchase indebtedness, to the extent that any such indebtedness may be applicable to the District.

Details of Outstanding Indebtedness

The following table sets forth the indebtedness of the District as of June 25, 2025.

Type of Indebtedness	<u>Maturity</u>		<u>Amount</u>
Bonds	2026-2034		\$ 5,455,000
Bond Anticipation Notes Capital Project	July 24, 2025		7,000,000 (1)
		Total	<u>\$ 12,455,000</u>

To be redeemed and renewed in full at maturity with a portion of the proceeds of the Notes.

Notes: The figures above do not include any energy performance contract, capital lease, or installment purchase indebtedness, to the extent that any such indebtedness may be applicable to the District.

Debt Statement Summary

Summary of Indebtedness, Debt Limit and Net Debt-Contracting Margin as of June 25, 2025:

Full Valuation of Taxable Real Property Debt Limit – 10% thereof	\$ 574,39 57,43	94,101 39,410
Inclusions:		
Bonds		
Total Inclusions prior to issuance of the Notes 12,455,000		
Less: BANs being redeemed from appropriations		
Total Net Inclusions after issuance of the Notes	\$ 15,055,000	
Exclusions:		
State Building Aid (1)		
Total Exclusions	\$ 0	
Total Net Indebtedness after issuance of the Notes	<u>\$</u>	15,055,000
Net Debt-Contracting Margin	<u>\$</u>	42,384,410
The percent of debt contracting power exhausted is		26.21%

Pursuant to the Provisions of Chapter 760 of the Laws of New York State of 1963, the School District receives aid on existing bonded debt. Since the gross indebtedness of the School District is within the debt limit, the School District is not required to apply for a Building aid Estimate. Over the years the building aid ratio has been adjusted based on State legislative changes with an effective date tied to voter authorization dates. Based on 2025-2026 preliminary building aid estimates, the District anticipates State Building aid of 77.4% for debt service on State Education Department approved expenditures from July 1, 2004 to the present. The District has no reason to believe that it will not ultimately receive all of the building aid it anticipates, however, no assurance can be given as to when and how much building aid the District will receive in relation to its capital project indebtedness.

Note: The State Constitution does not provide for the inclusion of tax anticipation or revenue anticipation notes in the computation of the statutory debt limit of the District. The figures above do not include any energy performance contract, capital lease, or installment purchase indebtedness, to the extent that any such indebtedness may be applicable to the District.

Bonded Debt Service

A schedule of bonded debt service may be found in "APPENDIX – B" to this Official Statement.

Cash Flow Borrowings

The District has not issued tax anticipation notes or revenue anticipation notes within the past five fiscal years, and does not anticipate issuing either tax anticipation notes or revenue anticipation notes in the foreseeable future.

Capital Project Plans

On October 18, 2022, District voters approved a \$13,000,000 capital improvements project consisting of reconstruction and improvements to the District's building and facilities. The District applied the use of \$3,400,000 capital reserve fund monies, with \$9,600,000 to be financed with serial bonds. On July 24, 2024, the District issued \$7,000,000 bond anticipation notes as the first borrowing against this authorization. The proceeds of the Notes will redeem and renew said currently-outstanding bond anticipation notes, and will provide \$2,600,000 in new money for this purpose.

The District is in the planning stages of a future capital project. The project size, scope, and vote date are not known as of the date of this Official Statement.

The District currently has a \$200,000 Smart Schools Bond Act project underway.

There are presently no other capital projects authorized and unissued by the District.

Estimated Overlapping Indebtedness

In addition to the District, the following political subdivisions have the power to issue obligations and to levy taxes or cause taxes to be levied on taxable real property in the District. Estimated indebtedness of the respective municipalities is outlined in the table below.

	Status of		Gross					Net	District	Net (Overlapping
<u>Municipality</u>	Debt as of	<u>I</u>	Indebtedness (1)	Ex	clusions (2)		Inc	<u>debtedness</u>	Share	Ind	lebtedness_
County of:											
Seneca	6/30/2024 (3	3)	\$ 10,285,000	\$	2,365,700		\$	7,919,300	19.47%	\$	1,541,888
Town of:											
Fayette	12/31/2022 (4	1)	937,000		=	(5)		937,000	22.87%		214,292
Romulus	12/31/2023 (4	1)	2,893,000		-	(5)		2,893,000	46.51%		1,345,534
Varick	12/31/2023 (4	1)	3,292,944		-	(5)		3,292,944	100.00%		3,292,944
									Total:	\$	6,394,658

- Outstanding bonds and bond anticipation notes of the respective municipality. Not adjusted to include subsequent issuances, if any, from the date of the status of indebtedness stated in the table above for each respective municipality.
- Water debt, sewer debt and budgeted appropriations as applicable to the respective municipality. Water Indebtedness excluded pursuant to Article VIII, Section 5B of the New York State Constitution. Sewer Indebtedness excluded pursuant to Article VIII, Section 5E of the New York State Constitution, as further prescribed under section 124.10 of the Local Finance Law. Appropriations are excluded pursuant to Section 136.00 of the Local Finance Law.
- (3) Gross indebtedness, exclusions, and net-indebtedness sourced from available annual financial information & operating data filings and/or official statements of the respective municipality.
- (4) Gross indebtedness sourced from local government data provided by the State Comptroller's office for the most recent fiscal year such data is available for the respective municipality.
- (5) Information regarding excludable debt not available.

Debt Ratios

The following table sets forth certain ratios relating to the District's indebtedness as of June 25, 2025:

		Per	Percentage of
	Amount	Capita (a)	Full Value (b)
Net Indebtedness (c) \$	15,055,000	\$ 3,390.77	2.62%
Net Indebtedness Plus Net Overlapping Indebtedness (d)	21,449,658	4,831.00	3.73

- (a) The 2023 estimated population of the District is 4,440. (See "THE SCHOOL DISTRICT Population" herein.)
- (b) The District's full value of taxable real estate for the 2024-2025 fiscal year is \$574,394,101. (See "TAX INFORMATION Taxable Assessed Valuations" herein.)
- (c) See "Debt Statement Summary" herein for the calculation of Net Indebtedness.
- (d) Estimated net overlapping indebtedness is \$6,394,658. (See "Estimated Overlapping Indebtedness" herein.)

Note: The above ratios do not take into account State building aid the District will receive for past and current construction building projects.

SPECIAL PROVISIONS AFFECTING REMEDIES UPON DEFAULT

State Aid Intercept For School Districts. In the event of a default in the payment of the principal of and/or interest on the Notes, the State Comptroller is required to withhold, under certain conditions prescribed by Section 99-b of the State Finance Law, state aid and assistance to the School District and to apply the amount thereof so withheld to the payment of such defaulted principal and/or interest, which requirement constitutes a covenant by the State with the holders from time to time of the Notes. The covenant between the State of New York and the purchasers and the holders and owners from time to time of the notes and bonds issued by the school districts in the State for school purposes provides that it will not repeal, revoke or rescind the provisions of Section 99-b, or amend or modify the same so as to limit, impair or impede the rights and remedies granted thereby.

Said section provides that in the event a holder or owner of any bond issued by a school district for school purposes shall file with the State Comptroller a verified statement describing such bond and alleging default in the payment thereof or the interest thereon or both, it shall be the duty of the State Comptroller to immediately investigate the circumstances of the alleged default and prepare and file in his office a certificate setting forth his determinations with respect thereto and to serve a copy thereof by registered mail upon the chief fiscal officer of the school district which issued the bond. Such investigation by the State Comptroller shall cover the current status with respect to the payment of principal of and interest on all outstanding bonds of such school district issued for school purposes and the statement prepared and filed by the State Comptroller shall set forth a description of all such bonds of the school district found to be in default and the amount of principal and interest thereon past due.

Upon the filing of such a certificate in the office of the State Comptroller, he shall thereafter deduct and withhold from the next succeeding allotment, apportionment or payment of such State aid or assistance due to such school district such amount thereof as may be required to pay (a) the school district's contribution to the State teachers retirement system, and (b) the principal of and interest on such bonds of such school district then in default. In the event such State aid or assistance initially so withheld shall be insufficient to pay said amounts in full, the State Comptroller shall similarly deduct and withhold from each succeeding allotment, apportionment or payment of such State aid or assistance due such school district such amount or amounts thereof as may be required to cure such default. Allotments, apportionments and payments of such State aid so deducted or withheld by the State Comptroller for the payment of principal and interest on bonds shall be forwarded promptly to the paying agent or agents for the bonds in default of such school district for the sole purpose of the payment of defaulted principal of and interest on such bonds. If any of such successive allotments, apportionments or payments of such State Aid so deducted or withheld shall be less than the amount of all principal and interest on the bonds in default with respect to which the same was so deducted or withheld, then the State Comptroller shall promptly forward to each paying agent an amount in the proportion that the amount of such bonds in default payable to such paying agent bears to the total amount of the principal and interest then in default on such bonds of such school district. The State Comptroller shall promptly notify the chief fiscal officer of such school district of any payment or payments made to any paying agent or agents of defaulted bonds pursuant to said Section 99-b.

General Municipal Law Contract Creditors' Provision. Each Note when duly issued and paid for will constitute a contract between the School District and the holder thereof. Under current law, provision is made for contract creditors of the School District to enforce payments upon such contracts, if necessary, through court action. Section 3-a of the General Municipal Law provides, subject to exceptions not pertinent, that the rate of interest to be paid by the School District upon any judgment or accrued claim against it on an amount adjudged due to a creditor shall not exceed nine per centum per annum from the date due to the date of payment. This provision might be construed to have application to the holders of the Notes in the event of a default in the payment of the principal of and interest on the Notes.

Execution/Attachment of Municipal Property. As a general rule, property and funds of a municipal corporation serving the public welfare and interest have not been judicially subjected to execution or attachment to satisfy a judgment, although judicial mandates have been issued to officials to appropriate and pay judgments out of certain funds or the proceeds of a tax levy. In accordance with the general rule with respect to municipalities, judgments against the School District may not be enforced by levy and execution against property owned by the School District.

Authority to File For Municipal Bankruptcy. The Federal Bankruptcy Code allows public bodies, such as municipalities, recourse to the protection of a Federal Court for the purpose of adjusting outstanding indebtedness. Section 85.80 of the Local Finance Law contains specific authorization for any municipality in the State or its emergency control board to file a petition under any provision of Federal bankruptcy law for the composition or adjustment of municipal indebtedness. While this Local Finance Law provision does not apply to school districts, there can be no assurance that it will not be made so applicable in the future.

Constitutional Non-Appropriation Provision. There is in the Constitution of the State, Article VIII, Section 2, the following provision relating to the annual appropriation of monies for the payment of due principal of and interest on indebtedness of every county, city, town, village and school district in the State: "If at any time the respective appropriating authorities shall fail to make such appropriations, a sufficient sum shall be set apart from the first revenues thereafter received and shall be applied to such purposes. The fiscal officer of any county, city, town, village or school district may be required to set aside and apply such revenues as aforesaid at the suit of any holder of obligations issued for any such indebtedness." This constitutes a specific non-exclusive constitutional remedy against a defaulting municipality or school district; however, it does not apply in a context in which monies have been appropriated for debt service but the appropriating authorities decline to use such monies to pay debt service. However,

Article VIII, Section 2 of the Constitution of the State also provides that the fiscal officer of any county, city, town, village or school district may be required to set apart and apply such revenues at the suit of any holder of any obligations of indebtedness issued with the pledge of the faith of the credit of such political subdivision. See "General Municipal Law Contract Creditors' Provision" herein.

The Constitutional provision providing for first revenue set asides does not apply to tax anticipation notes, revenue anticipation notes or bond anticipation notes.

Default Litigation. In prior years, certain events and legislation affecting a holder's remedies upon default have resulted in litigation. While courts of final jurisdiction have upheld and sustained the rights of bondholders, such courts might hold that future events including financial crises as they may occur in the State and in political subdivisions of the State require the exercise by the State or its political subdivisions of emergency and police powers to assure the continuation of essential public services prior to the payment of debt service.

No Past Due Debt. No principal of or interest on School District indebtedness is past due.

MARKET AND RISK FACTORS

There are various forms of risk associated with investing in the Notes. The following is a discussion of certain events that could affect the risk of investing in the Notes. In addition to the events cited herein, there are other potential risk factors that an investor must consider. In order to make an informed investment decision, an investor should be thoroughly familiar with the entire Official Statement, including its appendices, as well as all areas of potential risk.

The financial and economic condition of the District as well as the market for the Notes could be affected by a variety of factors, some of which are beyond the District's control. There can be no assurance that adverse events in the State and in other jurisdictions, including, for example, the seeking by a municipality or large taxable property owner of remedies pursuant to the Federal Bankruptcy Code or otherwise, will not occur which might affect the market price of and the market for the Notes. If a significant default or other financial crisis should occur in the affairs of the State or another jurisdiction or any of its agencies or political subdivisions thereby further impairing the acceptability of obligations issued by borrowers within the State, both the ability of the District to arrange for additional borrowings, and the market for and market value of outstanding debt obligations, including the Notes, could be adversely affected.

The District is dependent in part on financial assistance from the State. However, if the State should experience difficulty in borrowing funds in anticipation of the receipt of State taxes and revenues in order to pay State aid to municipalities and school districts in the State, including the District, in any year, the District may be affected by a delay, until sufficient taxes have been received by the State to make State aid payments to the District. In several recent years, the District has received delayed payments of State aid which resulted from the State's delay in adopting its budget and appropriating State aid to municipalities and school districts, and consequent delay in State borrowing to finance such appropriations. (See also "THE SCHOOL DISTRICT – State Aid").

<u>Federal Policy Risk.</u> Federal policies on trade, immigration, and other topics can shift dramatically from one administration to another. From time to time, such shifts can result in reductions to the State's level of federal funding for a variety of social services, health care, public safety, transportation, public health, and other federally funded programs. There can be no prediction of future changes in federal policy or the potential impact on any related federal funding that the State may or may not receive in the future.

<u>Cybersecurity</u>. The District, like many other public and private entities, relies on a large and complex technology environment to conduct its operations. As such, it may face multiple cybersecurity threats including, but not limited to, hacking, viruses, malware and other attacks on computer or other sensitive digital systems and networks. There can be no assurances that any security and operational control measures implemented by the District will be completely successful to guard against and prevent cyber threats and attacks. The result of any such attacks could impact business operations and/or digital networks and systems and the costs of remedying any such damage could be significant.

TAX MATTERS

In the opinion of Trespasz Law Offices, LLP ("Bond Counsel"), based upon an analysis of existing laws, regulations, rulings, and court decisions, and assuming, among other matters, compliance with certain covenants, interest on the Notes is excluded from gross income for federal income tax purposes under Section 103 of the Internal Revenue Code of 1986, as amended (the "Code"), and is excluded from adjusted gross income for purposes of New York State and New York City personal income taxes. Interest on the Notes is not treated as a preference item in calculating the alternative minimum tax under the Code, however, interest on the Notes is included in the "adjusted financial statement income" of certain corporations that are subject to the alternative minimum tax under Section 55 of the Code. A complete copy of the proposed form of opinion of Bond Counsel is set forth in "APPENDIX—E" hereto.

The Code imposes various restrictions, conditions and requirements relating to the exclusion from gross income for federal income tax purposes of interest on obligations such as the Notes. The School District has covenanted to comply with certain restrictions designed to insure that interest on the Notes will not be included in federal gross income. Failure to comply with these covenants will result in interest on the Notes being included in gross income for federal income tax purposes as well as adjusted gross income for purposes of personal income taxes imposed by the State of New York or the City of New York, from the date of original issuance of the Notes. The opinion of Bond Counsel assumes compliance with these covenants. Bond Counsel has not undertaken to determine (or to inform any person) whether any actions taken (or not taken) or events occurring (or not occurring) after the date of issuance of the Notes may adversely affect the value of, or the tax status of interest on, the Notes. Further, no assurance can be given that pending or future legislation or amendments to the Code, if enacted into law, or any proposed legislation or amendments to the Code, will not adversely affect the value of, or the tax status of interest on, the Notes.

Certain requirements and procedures contained or referred to the in the Arbitrage Certificate, and other relevant documents may be changed and certain actions (including, without limitation, economic defeasance of the Notes) may be taken or omitted under the circumstances and subject to the terms and conditions set forth in such documents. Bond Counsel expresses no opinion as to any Notes or the interest thereon if any such change occurs or action is taken or omitted.

Although Bond Counsel is of the opinion that interest on the Notes is excluded from gross income for federal income tax purposes and is excluded from adjusted gross income for federal income taxes imposed by the State of New York and the City of New York, the ownership or disposition of, or the accrual or receipt of interest on, the Notes may otherwise affect an Owner's federal or state tax liability. The nature and extent of these other tax consequences will depend upon the particular tax status of the owner or the owner's other items of income or deduction. Bond Counsel expresses no opinion regarding any such other tax consequences.

Future legislative proposals, if enacted into law, or clarification of the Code or court decisions may cause interest on the Notes to be subject, directly or indirectly, to federal income taxation or to be subject to or exempted from state income taxation, or otherwise prevent beneficial owners from realizing the full current benefit of the tax status of such interest. For example, legislative proposals have been advanced that would limit the exclusion from gross income of interest on obligations like the Notes to some extent for taxpayers who are individuals whose income is subject to higher marginal income tax rates. Other proposals have been made that could significantly reduce the benefit of, or otherwise affect, the exclusion from gross income of interest on obligations like the Notes. The introduction or enactment of any such legislative proposals, clarification of the Code or court decisions may also affect, perhaps significantly, the market price for, or marketability of, the Notes. Prospective purchasers of the Notes should consult their own tax advisors regarding any pending or proposed federal or state tax legislation, regulations or litigation, and regarding the impact of future legislation, regulations or litigation, as to which Bond Counsel expresses no opinion.

LEGAL MATTERS

Legal matters incident to the authorization, issuance and sale of the Notes are subject to the approving legal opinions of Trespasz Law Offices, LLP, Bond Counsel. Bond Counsel's opinion will be in substantially the form attached hereto as APPENDIX – E".

LITIGATION

The District is subject to a number of lawsuits in the ordinary conduct of its affairs. The District does not believe, however, that such suits, individually or in the aggregate, are likely to have a material adverse effect on the financial condition of the District.

There is no action, suit, proceedings or investigation, at law or in equity, before or by any court, public board or body pending or, to the best knowledge of the District, threatened against or affecting the District to restrain or enjoin the issuance, sale or delivery of bonds and notes or the levy and collection of taxes or assessments to pay same, or in any way contesting or affecting the validity of bonds and notes or any proceedings or authority of the District taken with respect to the authorization, issuance or sale of bonds and notes or contesting the corporate existence or boundaries of the District

CONTINUING DISCLOSURE

In order to assist the purchasers in complying with Rule 15c2-12 promulgated by the Securities and Exchange Commission under the Securities Exchange Act of 1934, as amended ("Rule 15c2-12"), the District will enter into an Undertaking to provide Material Event Notices, the form of which is attached hereto as "APPENDIX – C".

Historical Compliance

The District is, in all material respects, in compliance with all prior undertakings pursuant to Rule 15c2-12 for the past five years.

MUNICIPAL ADVISOR

Fiscal Advisors & Marketing, Inc. (the "Municipal Advisor") is a Municipal Advisor registered with the Securities and Exchange Commission and the Municipal Securities Rulemaking Board. The Municipal Advisor serves as independent financial advisor to the District on matters relating to debt management. The Municipal Advisor is a financial advisory and consulting organization and is not engaged in the business of underwriting, marketing, or trading municipal securities or any other negotiated instruments. The Municipal Advisor has provided advice as to the plan of financing and the structuring of the Notes. The advice on the plan of financing and the structuring of the Notes was based on materials provided by the District and other sources of information believed to be reliable. The Municipal Advisor has not audited, authenticated, or otherwise verified the information provided by the District or the information set forth in this Official Statement or any other information available to the District with respect to the appropriateness, accuracy, or completeness of disclosure of such information and no guarantee, warranty, or other representation is made by the Municipal Advisor respecting the accuracy and completeness of or any other matter related to such information and this Official Statement. The fees to be paid by the District to the Municipal Advisor are partially contingent on the successful closing of the Notes.

CUSIP IDENTIFICATION NUMBERS

It is anticipated that CUSIP (an acronym that refers to Committee on Uniform Security Identification Procedures) identification numbers will be printed on the Notes. All expenses in relation to the printing of CUSIP numbers on the Notes will be paid for by the District provided, however; the District assumes no responsibility for any CUSIP Service Bureau charge or other charge that may be imposed for the assignment of such numbers.

RATING

The Notes are <u>not</u> rated. The purchaser(s) of the Notes may choose to request that a rating be assigned after the sale pending the approval of the District and applicable rating agency, and at the expense of the purchaser(s), including any rating agency and other fees to be incurred by the District, as such rating action may result in a material event notice to be posted to EMMA and/or the provision of a Supplement to the final Official Statement.

S&P Global Ratings, a business unit of Standard & Poor's Financial Services LLC ("S&P") has assigned its underlying rating of "A" with a stable outlook to the District's outstanding bonds. A rating reflects only the view of the rating agency assigning such rating, and any desired explanation of the significance of such rating should be obtained from S&P, Public Finance Ratings, 55 Water Street, 38th Floor, New York, New York 10041, Phone: (212) 438-2118.

Generally, rating agencies base their ratings on the information and materials furnished to it and on investigations, studies and assumptions by the respective rating agency. There is no assurance that a particular rating will apply for any given period of time or that it will not be lowered or withdrawn entirely if, in the judgment of the agency originally establishing the rating, circumstances so warrant. Any downward revision or withdrawal of the rating of the outstanding bonds may have an adverse effect on the market price of the outstanding bonds.

MISCELLANEOUS

So far as any statements made in this Official Statement involve matters of opinion or estimates whether or not expressly stated, they are set forth as such and not as representations of fact, and no representation is made that any of the statements will be realized. Neither this Official Statement nor any statement which may have been made verbally or in writing is to be construed as a contract with the holders of the Notes.

Statements in this Official Statement, and the documents included by specific reference, that are not historical facts are forward-looking statements, which are based on the District management's beliefs as well as assumptions made by, and information currently available to, the District's management and staff. Because the statements are based on expectations about future events and economic performance and are not statements of fact, actual results may differ materially from those projected. Important factors that could cause future results to differ include legislative and regulatory changes, changes in the economy, and other factors discussed in this and other documents that the District's files with the repositories. When used in District documents or oral presentation, the words "anticipate", "estimate", "expect", "objective", "projection", "forecast", "goal", or similar words are intended to identify forward-looking statements.

To the extent any statements made in this Official Statement involve matters of opinion or estimates, whether or not expressly stated, they are set forth as such and not as representations of fact, and no representation is made that any of the statements will be realized. Neither this Official Statement nor any statement which may have been made verbally or in writing is to be construed as a contract with the holder of the Notes.

Trespasz Law Offices, LLP, Syracuse, New York, Bond Counsel, expresses no opinions as to the accuracy or completeness of information in any documents prepared by or on behalf of the District for use in connection with the offer and sale of the Notes, including but not limited to, the financial or statistical information in this Official Statement.

References herein to the Constitution of the State and various State and federal laws are only brief outlines of certain provisions thereof and do not purport to summarize or describe all of such provisions.

Concurrently with the delivery of the Notes, the District will furnish a certificate to the effect that as of the date of the Official Statement, the Official Statement did not contain any untrue statement of a material fact or omit to state a material fact necessary to make the statements herein, in the light of the circumstances under which they were made, not misleading, subject to a limitation as to information in the Official Statement obtained from sources other than the District.

The Official Statement is submitted only in connection with the sale of the Notes by the District and may not be reproduced or used in whole or in part for any other purpose.

The District hereby disclaims any obligation to update developments of the various risk factors or to announce publicly any revision to any of the forward-looking statements contained herein or to make corrections to reflect future events or developments except to the extent required by Rule 15c2-12 promulgated by the Securities and Exchange Commission.

Fiscal Advisors & Marketing, Inc. may place a copy of this Official Statement on its website at www.fiscaladvisors.com. Unless this Official Statement specifically indicates otherwise, no statement on such website is included by specific reference or constitutes a part of this Official Statement. Fiscal Advisors & Marketing, Inc. has prepared such website information for convenience, but no decisions should be made in reliance upon that information. Typographical or other errors may have occurred in converting original source documents to digital format, and neither the District nor Fiscal Advisors & Marketing, Inc. assumes any liability or responsibility for errors or omissions on such website. Further, Fiscal Advisors & Marketing, Inc. and the District disclaim any duty or obligation either to update or to maintain that information or any responsibility or liability for any damages caused by viruses in the electronic files on the website. Fiscal Advisors & Marketing, Inc. and the District also assume no liability or responsibility for any errors or omissions or for any updates to dated website information.

The District's contact information is as follows: Ed Ninestine, Business Manager, 5705 Main Street, Romulus, New York 14541, Phone: (866) 810-0345 Ext. 409, Fax: (607) 869-5961, Email: eninestine@romuluscsd.org.

Additional copies of the Notice of Sale and the Official Statement may be obtained upon request from the offices of Fiscal Advisors & Marketing, Inc., Phone: (315) 752-0051, or at www.fiscaladvisors.com and www.fiscaladvisorsauction.com.

ROMULUS CENTRAL SCHOOL DISTRICT

Dated: June 25, 2025

PRESIDENT OF THE BOARD OF EDUCATION AND CHIEF FISCAL OFFICER

GENERAL FUND

Balance Sheets

Fiscal Years Ending June 30:	<u>2020</u>	<u>2021</u>	<u>2022</u>	<u>2023</u>	<u>2024</u>
<u>ASSETS</u>					
Cash and Cash Equivalents	\$ 5,231,112	\$ 5,738,465	\$ 6,175,906	\$ 3,589,520	\$ 4,524,864
Accounts Receivable	351,288	499,243	571,139	526,938	424,579
Due from Other Funds	226,541	89,246	192,145	449,386	707,421
Prepaid Items	 134,857	 203,321	 195,699	 202,202	 268,524
TOTAL ASSETS	\$ 5,943,798	\$ 6,530,275	\$ 7,134,889	\$ 4,768,046	\$ 5,925,388
LIABILITIES AND FUND EQUITY					
Accounts Payable	\$ 126,241	\$ 19,505	\$ 62,033	\$ 108,996	\$ 41,798
Accrued Liabilities	3,428	21,031	30,364	20,187	47,693
Unearned Revenue	6,950	14,497	13,936	-	57,360
Due to Other Governments	_	3,997	-	-	-
Due to Other Funds	-	-	23,028	6,015	18,784
Other Liabilities	-	63,195	58,023	53,368	45,803
Due to State Teacher's Retirement System	356,734	375,902	419,281	467,557	423,748
Due to Employees' Retirement System	 44,676	50,894	 39,487	 53,900	 65,866
TOTAL LIABILITIES	 538,029	 549,021	 646,152	 710,023	 701,052
FUND EQUITY					
Nonspendable	\$ 134,857	\$ 203,321	\$ 195,699	\$ 202,202	\$ 268,524
Restricted	4,629,674	5,246,296	5,727,878	3,325,399	4,416,074
Assigned	121,789	26,281	57,392	14,633	23,962
Unassigned	 519,449	505,356	 507,768	 515,789	 515,776
TOTAL FUND EQUITY	 5,405,769	 5,981,254	 6,488,737	 4,058,023	5,224,336
TOTAL LIABILITIES & FUND EQUITY	\$ 5,943,798	\$ 6,530,275	\$ 7,134,889	\$ 4,768,046	\$ 5,925,388

Source: Audited Financial Statements of the District. This Appendix is not itself audited.

GENERAL FUND

Revenues, Expenditures and Changes in Fund Balance

Fiscal Years Ending June 30:	<u>2019</u>	<u>2020</u>	<u>2021</u>	<u>2022</u>	<u>2023</u>
REVENUES Real Property Taxes & Tax Items Charges for Services Use of Money & Property Sale of Property and	\$ 5,810,745 29,154 8,896	\$ 5,816,812 3,147 40,828	\$ 5,802,648 1,530 5,128	\$ 5,948,516 2,002 11,893	\$ 5,889,334 - 223,897
Compensation for Loss Miscellaneous Revenues from State Sources Revenues from Federal Sources Total Revenues	14,473 142,448 6,238,888 45,287 \$ 12,289,891	30,960 135,073 6,982,470 34,733	2,937 188,887 6,465,664 219,109	9,980 309,558 6,344,190 90,597	332,186 6,328,173 86,465 \$ 12,860,055
	\$ 12,289,891	\$ 13,044,023	\$ 12,685,903	\$ 12,716,736	\$ 12,860,055
Other Sources: Interfund Transfers	100,000				
Total Revenues and Other Sources	12,389,891	13,044,023	12,685,903	12,716,736	12,860,055
EXPENDITURES General Support Instruction Pupil Transportation Community Services Employee Benefits Debt Service	\$ 1,517,737 5,520,636 568,245 - 2,233,137 1,324,650	\$ 1,378,447 5,630,033 506,840 - 2,448,823 1,896,761	\$ 1,477,015 5,554,334 520,683 - 2,339,844 2,045,700	\$ 1,685,592 5,526,341 572,337 - 2,405,672 1,802,421	\$ 1,769,547 5,271,076 683,246 - 2,726,858 1,239,762
Total Expenditures	\$ 11,164,405	\$ 11,860,904	\$ 11,937,576	\$ 11,992,363	\$ 11,690,489
Other Uses: Interfund Transfers	214,675	266,216	172,842	216,890	3,600,280
Total Expenditures and Other Uses	11,379,080	12,127,120	12,110,418	12,209,253	15,290,769
Excess (Deficit) Revenues Over Expenditures	1,010,811	916,903	575,485	507,483	(2,430,714)
FUND BALANCE Fund Balance - Beginning of Year Prior Period Adjustments (net)	3,578,055	4,488,866	5,405,769	5,981,254	6,488,737
Fund Balance - End of Year	\$ 4,588,866	\$ 5,405,769	\$ 5,981,254	\$ 6,488,737	\$ 4,058,023

Source: Audited Financial Statements of the District. This Appendix is not itself audited.

GENERAL FUND

Revenues, Expenditures and Changes in Fund Balance - Budget and Actual

Fiscal Years Ending June 30:		2024		2025	2026
	Original	Amended		Adopted	Adopted
	<u>Budget</u>	<u>Budget</u>	<u>Actual</u>	<u>Budget</u>	<u>Budget</u>
<u>REVENUES</u>	# # 002 0.00	Φ 500000	ф. 600 7.2 00	ф. с.1 5 0.112	A (251.155
Real Property Taxes & Tax Items	\$ 5,993,968	\$ 5,993,968	\$ 6,007,308	\$ 6,179,113	\$ 6,351,177
Charges for Services	- 65.000	- 65.000	2,948	30,000	30,000
Use of Money & Property Sale of Property and	65,000	65,000	293,404	80,000	145,000
Compensation for Loss			1,376		
Miscellaneous	95,700	95,700	217,617	13,000	-
Revenues from State Sources	6,540,052	6,540,052	6,339,836	6,092,276	7,329,486
Revenues from Federal Sources	-	-	78,765	-	-
Total Revenues	\$ 12,694,720	\$ 12,694,720	\$ 12,941,254	\$ 12,394,389	\$ 13,855,663
Other Sources:					
Appropriated Reserves	\$ 100,000	\$ 299,000	\$ -	\$ 500,000	\$ 713,500
Appropriated Fund Balance	- -	, -	-	-	· -
Prior Year Encumbrances	14,633	14,633	-	-	-
Interfund Transfers	100,000	100,000	<u></u> _		
Total Revenues and Other Sources	12,909,353	13,108,353	12,941,254	12,894,389	14,569,163
EVDENINTLIBEC					
EXPENDITURES General Support	\$ 1,667,613	\$ 1,864,714	\$ 1,700,618	\$ 1,605,398	\$ 1,793,844
Instruction	6,145,583	5,963,871	5,447,402	6,111,768	6,349,906
Pupil Transportation	972,362	946,872	715,995	845,351	878,652
Community Services	-	740,072	713,773	045,551	070,032
Employee Benefits	2,947,895	2,933,996	2,629,298	3,306,272	3,502,962
Debt Service	1,100,900	1,124,900	1,057,794	975,600	1,918,800
Total Expenditures	\$ 12,834,353	\$ 12,834,353	\$ 11,551,107	\$ 12,844,389	\$ 14,444,164
•					
Other Uses:					
Interfund Transfers	75,000	274,000	223,834	50,000	125,000
Total Expenditures and Other Uses	12,909,353	13,108,353	11,774,941	12,894,389	14,569,164
Excess (Deficit) Revenues Over					
Expenditures		<u> </u>	1,166,313		
FUND BALANCE					
Fund Balance - Beginning of Year	-	-	4,058,023	-	-
Prior Period Adjustments (net)	<u> </u>	<u> </u>			
Fund Balance - End of Year	\$ -	\$ -	\$ 5,224,336	\$ -	\$ -

Source: Audited Financial Statements and budgets (unaudited) of the District. This Appendix is not itself audited.

BONDED DEBT SERVICE

Fiscal Year

Ending					
June 30th	h Principal			Interest	Total
					_
2025	\$	720,000	\$	255,600.00	\$ 975,600.00
2026		750,000		226,800.00	976,800.00
2027		780,000		196,700.00	976,700.00
2028		805,000		165,300.00	970,300.00
2029		825,000		128,950.00	953,950.00
2030		425,000		91,800.00	516,800.00
2031		440,000		74,800.00	514,800.00
2032		460,000		57,200.00	517,200.00
2033		475,000		38,800.00	513,800.00
2034		495,000		19,800.00	514,800.00
TOTALS	\$	6,175,000	\$	1,255,750.00	\$ 7,430,750.00

The table above does not include any capital lease or installment purchase indebtedness, to the extent any such indebtedness may be applicable to the District.

CURRENT BONDS OUTSTANDING

Fiscal Year	2015						2023						
Ending		DASNY						Capital Project					
June 30th]	Principal	Interest		Total		Principal		Interest		Total		
2025	\$	360,000	\$	98,500.00	\$	458,500.00	\$	360,000	\$	157,100.00	\$	517,100.00	
2026		380,000		80,500.00		460,500.00		370,000		146,300.00		516,300.00	
2027		400,000		61,500.00		461,500.00		380,000		135,200.00		515,200.00	
2028		415,000		41,500.00		456,500.00		390,000		123,800.00		513,800.00	
2029		415,000		20,750.00		435,750.00		410,000		108,200.00		518,200.00	
2030		-		-		-		425,000		91,800.00		516,800.00	
2031		-		-		-		440,000		74,800.00		514,800.00	
2032		-		-		-		460,000		57,200.00		517,200.00	
2033		-		-		-		475,000		38,800.00		513,800.00	
2034		-		-				495,000		19,800.00		514,800.00	
TOTALS	\$	1,970,000	\$	302,750.00	\$2.	,272,750.00	\$	4,205,000	\$	953,000.00	\$5	5,158,000.00	

MATERIAL EVENT NOTICES

In accordance with the provisions of Rule 15c2-12, as the same may be amended or officially interpreted from time to time (the "Rule"), promulgated by the Securities and Exchange Commission (the "SEC") pursuant to the Securities Exchange Act of 1934, the School District has agreed to provide or cause to be provided, in a timely manner not in excess of ten (10) business days after the occurrence of the event, during the period in which the Notes are outstanding, to the Electronic Municipal Market Access ("EMMA") system of the Municipal Securities Rulemaking Board ("MSRB") or any other entity designated or authorized by the SEC to receive reports pursuant to the Rule, notice of the occurrence of any of the following events with respect to the Notes:

- (a) principal and interest payment delinquencies
- (b) non-payment related defaults, if material
- (c) unscheduled draws on debt service reserves reflecting financial difficulties
- (d) in the case of credit enhancement, if any, provided in connection with the issuance of the securities, unscheduled draws on credit enhancements reflecting financial difficulties
- (e) substitution of credit or liquidity providers, or their failure to perform
- (f) adverse tax opinions, the issuance by the Internal Revenue Service of proposed or final determinations of taxability, Notices of Proposed Issue (IRS Form 5701 TEB) or other material notices or determinations with respect to the tax status of the securities, or other material events affecting the tax status of the Notes
- (g) modifications to rights of security holders, if material
- (h) note calls, if material and tender offers
- (i) defeasances
- (i) release, substitution, or sale of property securing repayment of the securities
- (k) rating changes
- (l) bankruptcy, insolvency, receivership or similar event of the School District
- (m) the consummation of a merger, consolidation, or acquisition involving the School District or the sale of all or substantially all of the assets of the School District, other than in the ordinary course of business, the entry into a definitive agreement to undertake such an action or the termination of a definitive agreement relating to any such actions, other than pursuant to its terms, if material
- (n) appointment of a successor or additional trustee or the change of name of a trustee, if material
- (o) incurrence of a "financial obligation" of the District, if material, or agreement to covenants, events of default, remedies, priority rights, or other similar terms of a financial obligation of the District, any of which affect noteholders, if material; and
- (p) default, event of acceleration, termination event, modification of terms, or other similar events under the terms of a financial obligation of the District, any of which reflect financial difficulties.

Event (c) is included pursuant to a letter from the SEC staff to the National Association of Bond Lawyers dated September 19, 1995. However, event (c) is not applicable, since no "debt service reserves" will be established for the Notes.

With respect to event (d) the School District does not undertake to provide any notice with respect to credit enhancement added after the primary offering of the Notes.

With respect to event (l) above, the event is considered to occur when any of the following occur: the appointment of a receiver, fiscal agent or similar officer for the School District in a proceeding under the U.S. Bankruptcy Code or in any other proceeding under state or federal law in which a court or government authority has assumed jurisdiction over substantially all of the assets or business of the School District, or if such jurisdiction has been assumed by leaving the existing governing body and officials or officers in possession but subject to the supervision and orders of a court or governmental authority, or the entry of an order confirming a plan of reorganization, arrangement or liquidation by a court or governmental authority having supervision or jurisdiction over substantially all of the assets or business of the School District.

With respect to events (o) and (p), the term "financial obligation" means a (i) debt obligation; (ii) derivative instrument entered into in connection with, or pledged as security or a source of payment for, an existing or planned debt obligation; or (iii) guarantee of (i) or (ii). The term "financial obligation" shall not include municipal securities as to which a final official statement has been provided to the Municipal Securities Rulemaking Board consistent with the Rule.

The School District may from time to time choose to provide notice of the occurrence of certain other events, in addition to those listed above, if the School District determines that any such other event is material with respect to the Notes; but the School District does not undertake to commit to provide any such notice of the occurrence of any material event except those events listed above.

The School District has agreed to provide, or course to be provided, during the period in which the Notes are outstanding in a timely manner, to EMMA or any other entity designated or authorized by the SEC to receive reports pursuant to the Rule, notice of its failure to provide the aforedescribed material event notices, if any, on or before the date specified.

The School District reserves the right to terminate its obligation to provide the aforedescribed notices of material events, as set forth above, if and when the School District no longer remains an obligated person with respect to the Notes within the meaning of the Rule. The School District acknowledges that its undertaking pursuant to the Rule described under this heading is intended to be for the benefit of the holders of the Notes (including holders of beneficial interests in the Notes). The right of holders of the Notes to enforce the provisions of the undertaking will be limited to a right to obtain specific enforcement of the School District's obligations under its material event notices undertaking and any failure by the School District to comply with the provisions of the undertaking will neither be a default with respect to the Notes nor entitle any holder of the Notes to recover monetary damages.

The School District reserves the right to modify from time to time the specific types of information provided or the format of the presentation of such information, to the extent necessary or appropriate in the judgment of the School District; provided that the School District agrees that any such modification will be done in a manner consistent with the Rule.

An "Undertaking to Provide Notice of Material Events" to this effect shall be provided to the purchaser at closing.

THE REMAINDER OF THIS PAGE IS INTENTIONALLY LEFT BLANK

ROMULUS CENTRAL SCHOOL DISTRICT SENECA COUNTY, NEW YORK

AUDITED FINANCIAL STATEMENTS

JUNE 30, 2024

The Audited Financial Statements, including opinion, were prepared as of date thereof and have not been reviewed and/or updated in connection with the preparation and dissemination of this Official Statement.

ROMULUS CENTRAL SCHOOL DISTRICT

BASIC FINANCIAL STATEMENTS

For Year Ended June 30, 2024



TABLE OF CONTENTS

	Pages
Independent Auditors' Report	1 - 3
Management's Discussion and Analysis (Unaudited)	4 - 13
Basic Financial Statements:	
Statement of Net Position	14
Statement of Activities	15
Balance Sheet - Governmental Funds	16
Statement of Revenues, Expenditures, and Changes in Fund Balances - Governmental Funds	17
Reconciliation of Governmental Funds Statement of Revenues, Expenditures, and Changes in Fund Balances of Governmental Funds to Statement of Activities	18
Statement of Fiduciary Net Position and Statement of Changes in Fiduciary Net Position	19
Notes to the Basic Financial Statements:	20 - 48
Required Supplementary Information:	
Schedule of Changes in District's Total OPEB Liability and Related Ratio	49
Schedule of the District's Proportionate Share of the Net Pension Liability	50
Schedule of District Contributions	51
Schedule of Revenues, Expenditures and Changes in Fund Balance - Budget (Non-GAAP Basis) and Actual - General Fund	52 - 53
Supplementary Information:	
Schedule of Change from Adopted Budget to Final Budget and the Real Property Tax Limit	54
Capital Projects Fund Schedule of Project Expenditures	55
Combining Balance Sheet - Nonmajor Governmental Funds	56
Combining Statement of Revenues, Expenditures and Changes in Fund Balances - Nonmajor Governmental Funds	57
Net Investment in Capital Assets/Right to Use Assets	58
Schedule of Expenditures of Federal Awards	59
Report on Internal Control Over Financial Reporting and on Compliance and Other Matters Based on an Audit of Financial Statements Performed in Accordance with Government Auditing Standards	60 - 61



INDEPENDENT AUDITORS' REPORT

To the Board of Education Romulus Central School District, New York

Report on the Audit of the Financial Statements

Opinions

We have audited the financial statements of the governmental activities, each major fund, and the aggregate remaining fund information of Romulus Central School District, New York, as of and for the year ended June 30, 2024, and the related notes to the financial statements, which collectively comprise the District's basic financial statements as listed in the table of contents.

In our opinion, the accompanying financial statements present fairly, in all material respects, the respective financial position of the governmental activities, each major fund, and the aggregate remaining fund information of the Romulus Central School District, New York, as of June 30, 2024, and the respective changes in financial position and, where applicable, cash flows thereof for the year then ended in accordance with accounting principles generally accepted in the United States of America.

Basis for Opinions

We conducted our audit in accordance with auditing standards generally accepted in the United States of America (GAAS) and the standards applicable to financial audits contained in *Government Auditing Standards*, issued by the Comptroller General of the United States. Our responsibilities under those standards are further described in the Auditor's Responsibilities for the Audit of the Financial Statements section of our report. We are required to be independent of Romulus Central School District and to meet our other ethical responsibilities, in accordance with the relevant ethical requirements relating to our audit. We believe that the audit evidence we have obtained is sufficient and appropriate to provide a basis for our audit opinions.

Responsibilities of Management for the Financial Statements

Romulus Central School District's management is responsible for the preparation and fair presentation of the financial statements in accordance with accounting principles generally accepted in the United States of America, and for the design, implementation, and maintenance of internal control relevant to the preparation and fair presentation of financial statements that are free from material misstatement, whether due to fraud or error.

In preparing the financial statements, management is required to evaluate whether there are conditions or events, considered in the aggregate, that raise substantial doubt about the District's ability to continue as a going concern for twelve months beyond the financial statement date, including any currently known information that may raise substantial doubt shortly thereafter.

Auditor's Responsibilities for the Audit of the Financial Statements

Our objectives are to obtain reasonable assurance about whether the financial statements as a whole are free from material misstatement, whether due to fraud or error, and to issue an auditor's report that includes our opinions. Reasonable assurance is a high level of assurance but is not absolute assurance and therefore is not a guarantee that an audit conducted in accordance with GAAS and *Government Auditing Standards* will always detect a material misstatement when it exists. The risk of not detecting a material misstatement resulting from fraud is higher than for one resulting from error, as fraud may involve collusion, forgery, intentional omissions, misrepresentations, or the override of internal control. Misstatements are considered material if there is a substantial likelihood that, individually or in the aggregate, they would influence the judgment made by a reasonable user based on the financial statements.

In performing an audit in accordance with GAAS and Government Auditing Standards, we:

- Exercise professional judgment and maintain professional skepticism throughout the audit.
- Identify and assess the risks of material misstatement of the financial statements, whether due to fraud or error, and design and perform audit procedures responsive to those risks. Such procedures include examining, on a test basis, evidence regarding the amounts and disclosures in the financial statements.
- Obtain an understanding of internal control relevant to the audit in order to design audit procedures that are appropriate in the circumstances, but not for the purpose of expressing an opinion on the effectiveness of the District's internal control. Accordingly, no such opinion is expressed.
- Evaluate the appropriateness of accounting policies used and the reasonableness of significant accounting estimates made by management, as well as evaluate the overall presentation of the financial statements.
- Conclude whether, in our judgment, there are conditions or events, considered in the aggregate, that raise substantial doubt about the District's ability to continue as a going concern for a reasonable period of time.

We are required to communicate with those charged with governance regarding, among other matters, the planned scope and timing of the audit, significant audit findings, and certain internal control—related matters that we identified during the audit.

Required Supplementary Information

Accounting principles generally accepted in the United States of America require that the management's discussion and analysis, schedule of changes in District's total OPEB liability and related ratio, schedule of the District's proportionate share of the net pension liability, schedule of District contributions, and budgetary comparison information on pages 4-13 and 49-53 be presented to supplement the basic financial statements. Such information is the responsibility of management and, although not a part of the basic financial statements, is required by the Governmental Accounting Standards Board who considers it to be an essential part of financial reporting for placing the basic financial statements in an appropriate operational, economic, or historical context. We have applied certain limited procedures to the required supplementary information in accordance with auditing standards generally accepted in the United States of America, which consisted of inquiries of management about the methods of preparing the information and comparing the information for consistency with management's responses to our inquiries, the basic financial statements, and other knowledge we obtained during our audit of the basic financial statements. We do not express an opinion or provide any assurance on the information because the limited procedures do not provide us with sufficient evidence to express an opinion or provide any assurance.

Supplementary Information

Our audit was conducted for the purpose of forming opinions on the financial statements that collectively comprise Romulus Central School District's basic financial statements. The accompanying supplemental information as listed in the table of contents and schedule of expenditures of federal awards, as required by Title 2 U.S. Code of Federal Regulations, Part 200, Uniform Administrative Requirements, Cost Principles, and Audit Requirements for Federal Awards are presented for purposes of additional analysis and are not a required part of the basic financial statements.

The accompanying supplementary information as listed in the table of contents and schedule of expenditures of federal awards is the responsibility of management and was derived from and relates directly to the underlying accounting and other records used to prepare the basic financial statements. Such information has been subjected to the auditing procedures applied in the audit of the basic financial statements and certain additional procedures, including comparing and reconciling such information directly to the underlying accounting and other records used to prepare the basic financial statements or to the basic financial statements themselves, and other additional procedures in accordance with auditing standards generally accepted in the United States of America. In our opinion, the supplementary information as listed in the table of contents and schedule of expenditures of federal awards is fairly stated, in all material respects, in relation to the basic financial statements as a whole.

Other Reporting Required by Government Auditing Standards

In accordance with *Government Auditing Standards*, we have also issued our report dated October 7, 2024 on our consideration of Romulus Central School District's internal control over financial reporting and on our tests of its compliance with certain provisions of laws, regulations, contracts, and grant agreements and other matters. The purpose of that report is solely to describe the scope of our testing of internal control over financial reporting and compliance and the results of that testing, and not to provide an opinion on the effectiveness of internal control over financial reporting or on compliance. That report is an integral part of an audit performed in accordance with *Government Auditing Standards* in considering Romulus Central School District's internal control over financial reporting and compliance.

Mengel, Metzger, Barn & Co. LLP

Rochester, New York October 7, 2024

Romulus Central School District, New York

Management's Discussion and Analysis

For the Fiscal Year Ended June 30, 2024

The following is a discussion and analysis of the School District's financial performance for the fiscal year ended June 30, 2024. This section is a summary of the School District's financial activities based on currently known facts, decisions, and/or conditions. It is also based on both the government-wide and fund-based financial statements. The results of the current year are discussed in comparison with the prior year, with an emphasis placed on the current year. This section is only an introduction and should be read in conjunction with the School District's financial statements, which immediately follow this section.

Financial Highlights

At the close of the fiscal year, the total assets plus deferred outflows (what the district owns) exceeded its total liabilities plus deferred inflows (what the district owes) by \$22,590,060 (net position) an increase of \$1,954,691 from the prior year.

General revenues which include State and Federal Aid, Property Taxes, Investment Earnings, Compensation for Loss, and Miscellaneous accounted for \$13,180,742 or 86% of all revenues. Program specific revenues in the form of Charges for Services, Operating Grants and Contributions, and Capital Grants and Contribution accounted for \$2,141,890 or 14% of total revenues.

As of the close of the fiscal year, the School District's governmental funds reported combined fund balances of \$9,125,669, an increase of \$814,811 in comparison with the prior year.

Overview of the Financial Statements

This management's discussion and analysis is intended to serve as an introduction to the School District's basic financial statements. The School District's basic financial statements are comprised of three components: (1) government-wide financial statements, (2) fund financial statements and (3) notes to the financial statements. This report also contains individual fund statements and schedules in addition to the basic financial statements.

Government-Wide Financial Statements

The *government-wide financial statements* are designed to provide readers with a broad overview of the School District's finances, in a manner similar to a private-sector business.

The *statement of net position* presents information on all of the School District's assets plus deferred outflow of resources and liabilities plus deferred inflow of resources, with the difference between the two reported as *net position*. Over time, increases or decreases in net position may serve as a useful indicator of whether the financial position of the School District is improving or deteriorating.

The *statement of activities* presents information showing how the government's net position changed during the most recent fiscal year. All changes in net position are reported as soon as the underlying event giving rise to the change occurs, regardless of the timing of related cash flows.

The *governmental* activities of the School District include instruction, pupil transportation, cost of food sales, general administrative support, community service, and interest on long-term debt.

The government-wide financial statements can be found on the pages immediately following this section as the first two pages of the basic financial statements.

Fund Financial Statements

A *fund* is a grouping of related accounts that is used to maintain control over resources that have been segregated for specific activities or objectives. The School District, like other state and local governments, uses fund accounting to ensure and demonstrate compliance with finance related legal requirements. All of the funds of the School District can be divided into two categories: governmental funds and fiduciary funds.

Governmental funds are used to account for essentially the same functions reported as governmental activities in the government-wide financial statements. However, unlike the government-wide financial statements, governmental fund financial statements focus on near-term inflows and outflows of spendable resources, as well as on balances of spendable resources available at the end of the fiscal year. Such information may be useful in evaluating the School District's near-term financing requirements.

Because the focus of governmental funds is narrower than that of the government-wide financial statements, it is useful to compare the information presented for *governmental funds* with similar information presented for *governmental activities* in the government-wide financial statements. By doing so, readers may better understand the long-term impact of the government's near term financing decisions. Both the governmental fund balance sheet and the governmental fund statement of revenues, expenditures, and changes in fund balances provide a reconciliation to facilitate this comparison between *governmental funds* and *governmental activities*.

The School District maintains six individual governmental funds; General Fund, Special Aid Fund, Capital Projects Fund, School Lunch Fund, Miscellaneous Special Revenue Fund, and Debt Service Fund. Information is presented separately in the governmental fund balance sheet and in the governmental fund statement of revenues, expenditures and changes in fund balances for the general fund, the debt service fund, the special aid fund, and the capital projects fund which are reported as major funds. Data for the school lunch fund, and the miscellaneous special revenue fund are aggregated into a single column and reported as non-major funds.

The School District adopts and voters approve an annual budget for its General Fund. A budgetary comparison statement has been provided for the General Fund within the basic financial statements to demonstrate compliance with the budget.

The *Fiduciary Funds* are used to account for assets held by the School District in an agency capacity which accounts for assets held by the School District on behalf of others. Fiduciary funds are not reflected in the government-wide financial statement because the resources of these funds are *not* available to support the School District's programs.

The financial statements for the governmental and fiduciary funds can be found in the basic financial statement section of this report.

Major Feature of the District-Wide and Fund Financial Statements									
	Government-Wide	Fund Financi	al Statements						
	Statements	Governmental Funds	Fiduciary Funds						
Scope	Entire District (except fiduciary funds)	The activities of the School District that are not proprietary or fiduciary, such as special education, scholarship programs, and building maintenance	Instances in which the School District administers resources on behalf of someone else, such as student activities monies						
Required financial statements	Statement of net position Statement of activities	Balance sheet Statement of revenues, expenditures, and changes in fund balance	Statement of fiduciary net position statement of changes in fiduciary net position						
Accounting basis and measurement focus	Accrual accounting and economic resources focus	Modified accrual accounting and current financial focus	Accrual accounting and economic resources focus						
Type of asset/liability information	All assets and liabilities, both financial and capital, short-term and long-term	Generally, assets expected to be used up and liabilities that come due during the year or soon thereafter; no capital assets or long-term liabilities included	All assets and liabilities, both short-term and long-term; funds do not currently contain capital assets, although they can						
Type of inflow/outflow information	All revenues and expenses during year, regardless of when cash is received or paid	Revenues for which cash is received during or soon after the end of the year; expenditures when goods or services have been received and the related liability is due and payable	All additions and deductions during the year, regardless of when cash is received or paid						

Notes to the Financial Statements

The notes provide additional information that is essential to a full understanding of the data provided in the government-wide and fund financial statements. The notes to the financial statements can be found following the basic financial statement section of this report.

Government-Wide Statements

The government-wide statements report information about the District as a whole using accounting methods similar to those used by private-sector companies. The statement of net position includes all the School District's assets and liabilities. All of the current year's revenues and expenses are accounted for in the statement of activities regardless of when cash is received or paid.

The two government-wide statements report the District's net position and how they have changed. Net position, the difference between the District's assets plus deferred outflow of resources and liabilities plus deferred inflow of resources, is one way to measure the District's financial health or position. Over time, increases or decreases in the District's net position are an indicator of whether its financial position is improving or deteriorating, respectively. Additional non-financial factors such as changes in the District's property tax base and the condition of the school buildings and facilities must also be considered to assess the District's overall health.

All of the District's services are reported in the government-wide financial statements as governmental activities. Most of the District's basic services are included here, such as regular and special education, transportation and administration. Property taxes, federal and state aid, and investment earnings finance most of these activities.

Financial Analysis of the School District As A Whole

Net Position

					Total
	 Government	ctivities	<u>Variance</u>		
ASSETS:	 <u>2024</u>		<u>2023</u>		
Current and Other Assets	\$ 9,832,157	\$	9,233,339	\$	598,818
Capital Assets	28,433,784		28,171,866		261,918
Total Assets	\$ 38,265,941	\$	37,405,205	\$	860,736
DEFERRED OUTFLOWS OF RESOURCES:					
Deferred Outflows of Resources	\$ 3,329,362	\$	4,243,570	\$	(914,208)
LIABILITIES:					
Long-Term Debt Obligations	\$ 12,505,468	\$	13,694,151	\$	(1,188,683)
Other Liabilities	714,083		930,992		(216,909)
Total Liabilities	\$ 13,219,551	\$	14,625,143	\$	(1,405,592)
DEFERRED INFLOWS OF RESOURCES:					
Deferred Inflows of Resources	\$ 5,785,692	\$	6,388,263	\$	(602,571)
NET POSITION:					
Net Investment in Capital Assets	\$ 21,943,707	\$	21,257,045	\$	686,662
Restricted For,					
Debt Service Reserve	1,711,166		1,226,686		484,480
Reserve for ERS	834,240		803,212		31,028
Capital Projects	2,007,395		2,536,262		(528,867)
Capital Reserve	2,131,618		1,419,336		712,282
Other Purposes	1,547,778		1,150,533		397,245
Unrestricted	(7,585,844)		(7,757,705)		171,861
Total Net Position	\$ 22,590,060	\$	20,635,369	\$	1,954,691

Key Variances

- Deferred Outflows of Resources decreased \$914,208 as a result of changes to the actuarially determined amounts for the NYS pension systems and OPEB for GASB #'s 68 and 75.
- Long-Term Debt Obligations decreased \$1,188,683 as a result of payments on outstanding debt, and a reduction in the actuarially determined proportionate share of the NYS pension systems' liabilities.

The District's financial position is the product of many factors.

By far, the largest component of the School District's net position reflects its investment in capital assets, less any related debt used to acquire those assets that is still outstanding. The School District uses these capital assets to provide services to the students and consequently, these assets are not available for future spending. Although the School District's investment in its capital assets is reported net of related debt, it should be noted that the resources needed to repay this debt must be provided from other sources, since the capital assets themselves cannot be used to liquidate these liabilities.

There are five restricted net asset balances, Debt Service, Reserve for ERS, Capital Projects, Capital Reserve, and Other Purposes. The remaining balance of unrestricted net position is a deficit of \$7,585,844.

Changes in Net Position

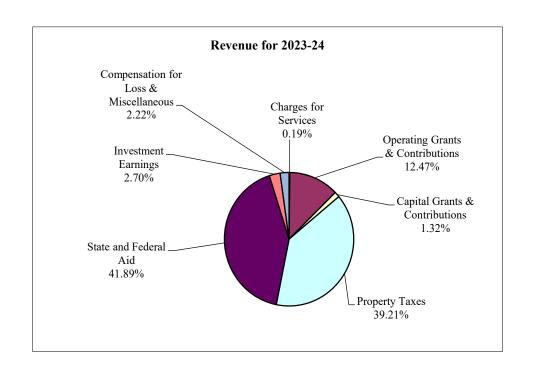
The District's total revenue increased to \$15,322,632. State and federal aid 42% and property taxes 39% accounted for most of the District's revenue. The remaining 19% of the revenue comes from operating grants, capital grants, charges for services, investment earnings, compensation for loss and miscellaneous revenues.

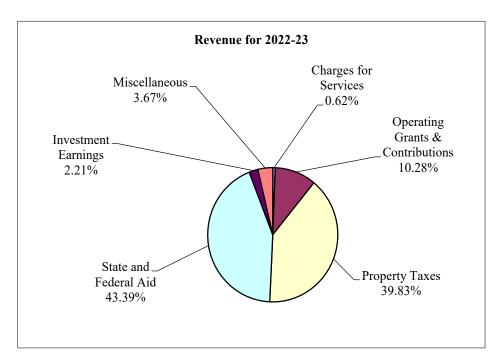
The total cost of all the programs and services increased to \$13,367,941. The District's expenses are predominately related to education and caring for the students (Instruction) 69%. General support which included expenses associated with the operation, maintenance and administration of the District accounted for 16% of the total costs. See table below:

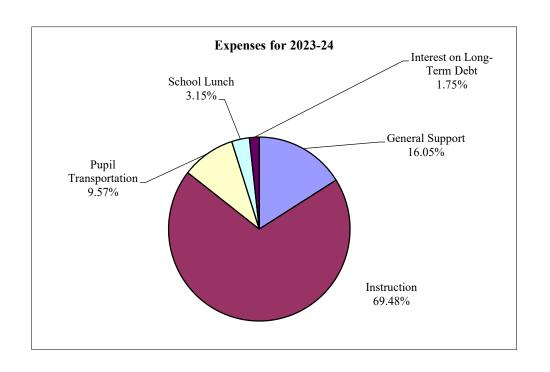
				Total		
		Governmen	<u> </u>	Variance		
	<u>2024</u> <u>2023</u>					
REVENUES:						
<u>Program -</u>						
Charges for Service	\$	29,698	\$	91,194	\$	(61,496)
Operating Grants & Contributions		1,910,211		1,520,489		389,722
Capital Grants & Contributions		201,981		-		201,981
Total Program	\$	2,141,890	\$	1,611,683	\$	530,207
General -						
Property Taxes	\$	6,007,308	\$	5,889,334	\$	117,974
State and Federal Aid		6,418,601		6,414,638		3,963
Investment Earnings		414,376		327,455		86,921
Compensation for Loss		1,376		-		1,376
Miscellaneous		339,081		541,470		(202,389)
Total General	\$	13,180,742	\$	13,172,897	\$	7,845
TOTAL REVENUES	\$	15,322,632	\$	14,784,580	\$	538,052
EXPENSES:						
General Support	\$	2,145,552	\$	2,134,623	\$	10,929
Instruction		9,287,868		8,872,576		415,292
Pupil Transportation		1,279,446		1,209,332		70,114
School Lunch		421,276		398,798		22,478
Interest		233,799		197,972		35,827
TOTAL EXPENSES	\$	13,367,941	\$	12,813,301	\$	554,640
CHANGE IN NET POSITION	\$	1,954,691	\$	1,971,279		
NET POSITION, BEGINNING						
OF YEAR		20,635,369		18,664,090		
NET POSITION, END OF YEAR	\$	22,590,060	\$	20,635,369		

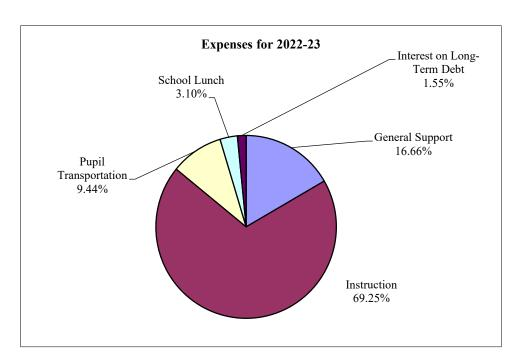
Key Variances

- Operating Grants & Contributions increased \$389,722 as a result of increased use of stimulus funding for ARP grants, in order to ensure funds are fully utilized within the period of availability.
- Instruction increased \$415,292 as a result of as a result of increased use of stimulus funding for ARP grants, in order to ensure funds are fully utilized within the period of availability.









Financial Analysis of the School District's Funds

The financial performance of the District as a whole is reflected in its governmental funds. As the District completed the year, its governmental funds reported combined fund balances of \$9,125,669 which is more than last year's ending fund balance of \$8,310,858.

The General Fund is the chief operating fund of the District. At the end of the current year, the total fund balance of the General Fund was \$5,224,336. Fund balance for the General Fund increased by \$1,166,313 compared with the prior year. See table below:

				Total
General Fund Balances:	<u>2024</u>	<u>2023</u>	,	<u>Variance</u>
Nonspendable	\$ 268,524	\$ 202,202	\$	66,322
Restricted	4,416,074	3,325,399		1,090,675
Assigned	23,962	14,633		9,329
Unassigned	 515,776	 515,789		(13)
Total General Fund Balances	\$ 5,224,336	\$ 4,058,023	\$	1,166,313

General Fund Budgetary Highlights

The difference between the original budget and the final amended budget was \$213,633. This change is attributable to \$14,633 of carryover encumbrances from the 2022-23 school year and \$199,000 for bus purchase vote.

The key factors for budget variances in the general fund are listed below along with explanations for each.

	Budget Variance Original Vs.	
Expenditure Items:	Amended	Explanation for Budget Variance
		Increases in the following Budget Lines: Professional Services
		Operation of Plant (\$100K), BOCES Services (\$66K),
General Support	\$197,101	Professional Services Legal (\$35K)
		Decreases in the following Budget Lines: BOCES Services
Instructional	(\$181,712)	Special Education (\$165K), Salaries Media Center (\$16K)
Transfer-Out	\$199,000	Increase was due to a transfer for the Purchase of a Bus

	Budget Variance	
	Amended	
	Vs.	
Revenue Items:	Actual	Explanation for Budget Variance
Use of Money and		Interest Rates were much higher then budgeted resulting in
Property	\$228,404	much higher revenues.
Miscellaneous	\$121,917	Refund of prior year expenditures were down \$108K
		BOCES Aid was \$124K Less then Budget, Other State Aids
State Sources	(\$200,216)	were down \$76K
Transfer-In	(\$100,000)	Transfer was not made for Debt Service (\$100K)
	Budget	
	Variance	
	Amended	
	Vs.	
Expenditure Items:	Actual	Explanation for Budget Variance
		Decreases in the following Expenses: Contractual Expenses
		(\$39K), Salaries (\$22K), Utilities (\$25K), Equipment (\$19K),
General Support	\$153,209	Professional Services Legal (\$15K), Postage (\$6K)
		Decreases in the following Expenses: Salaries (\$191K),
		BOCES Services (\$116K), Contractual (\$67K), Equipment
Instructional	\$503,394	7. 11
		Decreases in the following Expenses: Fuel (\$90K), Salaries
		(\$79K), Professional Services (\$22K), BOCES (\$16K),
Pupil Transportation	\$230,877	Equipment (\$10K), Insurance (\$5K)
		Decreases in the following Expenses: TRS(\$97K), Medical
Employee Benefits	\$304,698	(\$146K), Social Security (\$61K)

Capital Asset and Debt Administration

Capital Assets

By the end of the 2024 fiscal year, the District had invested \$28,091,447 in a broad range of capital assets, including land, work in progress, buildings and improvements, and machinery and equipment. The change in capital assets, net of accumulated depreciation, is reflected below:

	<u>2024</u>	<u>2023</u>
Capital Assets:		
Land	\$ 24,100	\$ 24,100
Work in Progress	1,808,251	13,295,252
Buildings and Improvements	25,688,654	13,677,680
Machinery and Equipment	570,442	784,275
Total Capital Assets	\$ 28,091,447	\$ 27,781,307
Lease Assets:	 	
Equipment	\$ 342,337	\$ 390,559
Grand Total	\$ 28,433,784	\$ 28,171,866

More detailed information can be found in the notes to the financial statements.

Long-Term Debt

At year end, the District had \$12,505,468 in general obligation bonds and other long-term debt outstanding as follows:

Type	<u>2024</u>	<u>2023</u>
Serial Bonds	\$ 6,175,000	\$ 6,935,000
Lease Liability	49,841	47,823
OPEB	5,057,802	5,013,469
Net Pension Liability	820,101	1,224,517
Amortized Bond Premium	250,406	300,486
Retainage Payable	14,830	_
Compensated Absences	137,488	172,856
Total Long-Term Obligations	\$ 12,505,468	\$ 13,694,151

More detailed information can be found in the notes to the financial statements.

Factors Bearing on the District's Future

As state and federal stimulus programs sunset, the District is challenged with continuing forward with quality programming with reduced funding. Additionally, increases in health care, fuel, utilities and supplies will have a significant impact on the future of the overall economic situation in the District.

Contacting the School District's Financial Management

This financial report is designed to provide the District's citizens, taxpayers, customers, investors, and creditors with a general overview of the District's finances and to demonstrate the District's accountability for the money it receives. Questions concerning any of the information provided in this report or requests for additional information should be addressed to the following:

Romulus Central School District 5705 Route 96 Romulus, New York 14541

Statement of Net Position

June 30, 2024

ASSETS \$ 8,456,76 Cash and cash equivalents \$ 8,456,76 Accounts receivable 1,096,56 Inventories 10,31 Prepaid items 268,52 Capital Assets: 24,10 Work in progress 1,808,25 Other capital assets (net of depreciation) 26,601,43 TOTAL ASSETS \$ 38,265,94	ıl
Accounts receivable 1,096,56 Inventories 10,31 Prepaid items 268,52 Capital Assets: 24,10 Land 24,10 Work in progress 1,808,25 Other capital assets (net of depreciation) 26,601,43 TOTAL ASSETS \$ 38,265,94	
Inventories 10,31 Prepaid items 268,52 Capital Assets: 24,10 Work in progress 1,808,25 Other capital assets (net of depreciation) 26,601,43 TOTAL ASSETS \$ 38,265,94	
Prepaid items 268,52 Capital Assets: 24,10 Land 24,10 Work in progress 1,808,25 Other capital assets (net of depreciation) 26,601,43 TOTAL ASSETS \$ 38,265,94 DEFERRED OUTFLOWS OF RESOURCES	
Capital Assets: Land 24,10 Work in progress 1,808,25 Other capital assets (net of depreciation) 26,601,43 TOTAL ASSETS \$ 38,265,94 DEFERRED OUTFLOWS OF RESOURCES	
Land 24,10 Work in progress 1,808,25 Other capital assets (net of depreciation) 26,601,43 TOTAL ASSETS \$ 38,265,94 DEFERRED OUTFLOWS OF RESOURCES	24
Work in progress Other capital assets (net of depreciation) TOTAL ASSETS DEFERRED OUTFLOWS OF RESOURCES 1,808,25 26,601,43 38,265,94	
Other capital assets (net of depreciation) 26,601,43 TOTAL ASSETS \$ 38,265,94 DEFERRED OUTFLOWS OF RESOURCES	
TOTAL ASSETS \$ 38,265,94 DEFERRED OUTFLOWS OF RESOURCES	
DEFERRED OUTFLOWS OF RESOURCES	33
	11
D C 1 (C) C	
Deferred outflows of resources \$ 3,329,36	<u>52</u>
LIABILITIES	
Accounts payable \$ 41,91	15
Accrued liabilities 58,15	
Unearned revenues 78,39	
Due to other governments	
Due to teachers' retirement system 423,74	
Due to employees' retirement system 65,86	
Other Liabilities 45,80	
Long-Term Obligations:	,5
Due in one year 833,78	37
Due in more than one year 11,671,68	
TOTAL LIABILITIES \$ 13,219,55	
DEFERRED INFLOWS OF RESOURCES	
Deferred inflows of resources \$ 5,785,69	<u>)2</u>
NET POSITION	
Net investment in capital assets \$ 21,943,70)7
Restricted For:	
Capital projects 2,007,39) 5
Debt service 1,711,16	56
Reserve for employee retirement system 834,24	
Capital reserves 2,131,61	
Other purposes 1,547,77	
Unrestricted (7,585,84	
TOTAL NET POSITION \$ 22,590,06	

Statement of Activities

For The Year Ended June 30, 2024

									N	et (Expense)	
									R	Revenue and	
									(Changes in	
					Prog	ram Revenue	S		N	Net Position	
					Operating			Capital			
			Ch	arges for	(Grants and	G	rants and	G	overnmental	
Functions/Programs		Expenses	<u>s</u>	ervices	<u>C</u> (ontributions	Co	ntributions	Activities		
Primary Government -											
General support	\$	2,145,552	\$	-	\$	-	\$	-	\$	(2,145,552)	
Instruction		9,287,868		2,948		1,544,820		201,981		(7,538,119)	
Pupil transportation		1,279,446		-		-		-		(1,279,446)	
School lunch		421,276		26,750		365,391		-		(29,135)	
Interest		233,799								(233,799)	
Total Primary Government	\$	13,367,941	\$	29,698	\$	1,910,211	\$	201,981	\$	(11,226,051)	
	Gene	ral Revenues:									
	Pro	perty taxes							\$	6,007,308	
	Stat	te and federal a	id							6,418,601	
	Inve	estment earning	gs							414,376	
	Cor	npensation for	loss							1,376	
	Mis	scellaneous								339,081	
	T	otal General R	Revenu	ies					\$	13,180,742	
	Changes in Net Position								\$	1,954,691	
	Net	Position, Begi	inning	of Year						20,635,369	
	Net	Position, End	of Ye	ar					\$	22,590,060	

Balance Sheet

Governmental Funds

June 30, 2024

		General		Special Aid		Debt Service		Capital Projects		onmajor vernmental	Go	Total vernmental
ASSETS		<u>Fund</u>		Fund		Fund		Fund		Funds		Funds
Cash and cash equivalents	\$	4,524,864	\$	226,624	\$	1,361,312	\$	2,175,067	\$	168,894	\$	8,456,761
Receivables		424,579		444,777		-		201,982		25,224		1,096,562
Inventories		-		-		-		-		10,310		10,310
Due from other funds		707,421		18,261		349,854		-		523		1,076,059
Prepaid items		268,524								-		268,524
TOTAL ASSETS		5,925,388	\$	689,662	\$	1,711,166		2,377,049	<u>\$</u>	204,951	\$	10,908,216
LIABILITIES AND FUND BALAN	NCES											
<u>Liabilities</u> -												
Accounts payable	\$	41,798	\$	117	\$	-	\$	-	\$	-	\$	41,915
Accrued liabilities		47,693		1,530		-		-		1,333		50,556
Due to other funds		18,784		687,621		-		369,654		-		1,076,059
Due to other governments		-		-		-		-		203		203
Due to TRS		423,748		-		-		-		-		423,748
Due to ERS		65,866		-		-		-		-		65,866
Other liabilities		45,803		-		-		-		-		45,803
Unearned revenue		57,360		394		-				20,643		78,397
TOTAL LIABILITIES	\$	701,052	\$	689,662	\$		\$	369,654	\$	22,179	\$	1,782,547
Fund Balances -												
Nonspendable	\$	268,524	\$	-	\$	-	\$	-	\$	10,311	\$	278,835
Restricted		4,416,074		-		1,711,166		2,007,395		97,562		8,232,197
Assigned		23,962		-		-		-		74,899		98,861
Unassigned		515,776		-		-						515,776
TOTAL FUND BALANCE	\$	5,224,336	\$	-	\$	1,711,166	\$	2,007,395	\$	182,772	\$	9,125,669
TOTAL LIABILITIES AND												
FUND BALANCES		5,925,388	\$	689,662	\$	1,711,166		2,377,049	\$	204,951		
		nts reported	_									
		nent of Net Po						1				
		l assets used in erefore are not				es are not mia	ancia	resources				28,433,784
			-									20,433,764
		t is accrued or	n outs	tanding bond	ls in	the statement	of n	et position				
	but no	t in the funds.										(7,595)
	The fo	llowing long-	term o	bligations ar	e no	t due and pay	able	in the				
	curren	t period and th	nerefo	re are not rep	orte	d in the gover	nme	ntal funds:				
	Seri	al bonds paya	ble									(6,175,000)
	Leas											(49,841)
	Reta	inage										(14,830)
	OPE	EB										(5,057,802)
	Con	npensated abse	ences									(137,488)
	Una	mortized bond	d pren	nium								(250,406)
	Defe	rred outflow -	pensi	ion								2,171,487
		erred outflow										1,157,875
		pension liabil										(820,101)
	Defe	rred inflow - p	pensio	n								(493,307)
		erred inflow -										(5,292,385)
	Net Po	osition of Gov	ernm	ental Activi	ities						\$	22,590,060

Statement of Revenues, Expenditures and Changes in Fund Balances Governmental Funds

For The Year Ended June 30, 2024

REVENUES	General <u>Fund</u>		Special Aid <u>Fund</u>		Debt Service <u>Fund</u>		Capital Projects <u>Fund</u>		onmajor vernmental <u>Funds</u>	Ge	Total overnmental <u>Funds</u>
Real property taxes and tax items	\$ 6,007,308	\$	_	\$	_	\$	_	\$	_	\$	6,007,308
Charges for services	2,948	Ψ		Ψ		Ψ		Ψ	_	Ψ	2,948
Use of money and property	293,404		_		140,118		_		65		433,587
Sale of property and compensation for loss	1,376		_		-		_		-		1,376
Miscellaneous	217.617		69,984		_		_		102.253		389.854
State sources	6,339,836		273,633		_		201,981		96.087		6,911,537
Federal sources	78,765		1,201,203		_		-		269,304		1,549,272
Sales	-		-		_		_		26,750		26,750
TOTAL REVENUES	\$ 12,941,254	\$	1,544,820	\$	140,118	\$	201,981	\$	494,459	\$	15,322,632
EXPENDITURES											
General support	\$ 1,700,618	\$	66,762	\$	-	\$	-	\$	-	\$	1,767,380
Instruction	5,447,402		1,176,415		-		-		-		6,623,817
Pupil transportation	715,995		41,082		-		-		-		757,077
Employee benefits	2,629,298		285,561		-		-		71,505		2,986,364
Debt service - principal	772,999		-		-		-		-		772,999
Debt service - interest	284,795		-		-		-		-		284,795
Cost of sales	-		-		-		-		208,239		208,239
Other expenses	-		-		-		-		153,342		153,342
Capital outlay	_		-				968,825		-		968,825
TOTAL EXPENDITURES	\$ 11,551,107	\$	1,569,820	\$	-	\$	968,825	\$	433,086	\$	14,522,838
EXCESS (DEFICIENCY) OF REVENUES	S										
OVER EXPENDITURES	\$ 1,390,147	\$	(25,000)	\$	140,118	\$	(766,844)	\$	61,373	\$	799,794
OTHER FINANCING SOURCES (USES)											
Transfers - in	\$ -	\$	25,000	\$	344,362	\$	198,834	\$	-	\$	568,196
Transfers - out	(223,834)		-		-		(344,362)		-		(568,196)
Proceeds from obligations	_		_				15,017				15,017
TOTAL OTHER FINANCING											
SOURCES (USES)	\$ (223,834)	\$	25,000	\$	344,362	\$	(130,511)	\$		\$	15,017
NET CHANGE IN FUND BALANCE	\$ 1,166,313	\$	-	\$	484,480	\$	(897,355)	\$	61,373	\$	814,811
FUND BALANCE, BEGINNING	4.0.00.555								404.00-		0.440.04-
OF YEAR	4,058,023	-		_	1,226,686	_	2,904,750		121,399		8,310,858
FUND BALANCE, END OF YEAR	\$ 5,224,336	\$		\$	1,711,166	\$	2,007,395	\$	182,772	\$	9,125,669

Reconciliation of Governmental Funds Statement of Revenues, Expenditures, and Changes in Fund Balances of Governmental Funds to Statement of Activities For The Year Ended June 30, 2024

NET CHANGE IN FUND BALANCES -TOTAL GOVERNMENTAL FUNDS

\$ 814,811

Amounts reported for governmental activities in the Statement of Activities are different because:

Governmental funds report capital outlays as expenditures. However, in the Statement of Activities the cost of those assets is allocated over their estimated useful lives and reported as depreciation expense. The following are the amounts by which capital outlays and additions of assets in excess depreciation in the current period:

Capital Outlay	\$ 879,678
Additions to Assets, Net	58,936
Depreciation and Amortization	(676,696)

261,918

Bond proceeds provide current financial resources to governmental funds, but issuing debt increases long-term obligations in the Statement of Net Position. Repayment of bond principal is an expenditure in the governmental funds, but the repayment reduces long-term obligations in the Statement of Net Position. The following details these items as they effect the governmental activities:

Debt Repayments	\$ 772,999
Unamortized Bond Premium	50,080
Proceeds from Lease Purchases	(15,017)

808,062

In the Statement of Activities, interest is accrued on outstanding bonds, whereas in governmental funds, an interest expenditure is reported when due.

916

The Retainage liability does not require the use of current financial resources and, therefore, is not reported as an expenditure in the governmental funds.

(14,830)

The net OPEB liability does not require the use of current financial resources and, therefore, is not reported as an expenditure in the governmental funds.

457,104

(Increase) decrease in proportionate share of net pension asset/liability reported in the Statement of Activities do not provide for or require the use of current financial resources and therefore are not reported as revenues or expenditures in the governmental funds

Teachers' Retirement System (325,279) Employees' Retirement System (83,379)

In the Statement of Activities, vacation pay, teachers' retirement incentive and judgments and claims are measured by the amount accrued during the year. In the governmental funds, expenditures for these items are measured by the amount actually paid. The following provides the differences of these items as presented in the governmental activities:

Compensated Absences

35,368

CHANGE IN NET POSITION OF GOVERNMENTAL ACTIVITIES

1,954,691

ROMULUS CENTRAL SCHOOL DISTRICT, NEW YORK Statement of Fiduciary Net Position June 30, 2024

ASSETS	-	ustodial Funds
Cash and cash equivalents	\$	57,163
TOTAL ASSETS	\$	57,163
NET POSITION		
Restricted for individuals, organizations and other governments	\$	57,163
TOTAL NET POSITION	\$	57,163

Statement of Changes in Fiduciary Net Position For The Year Ended June 30, 2024

	C	ustodial
		Funds
ADDITIONS		
Library taxes	\$	29,000
Student activity		120,124
TOTAL ADDITIONS	\$	149,124
DEDUCTIONS		
Student activity	\$	118,720
Library taxes		29,000
TOTAL DEDUCTIONS	\$	147,720
CHANGE IN NET POSITION	\$	1,404
NET POSITION, BEGINNING OF YEAR		55,759
NET POSITION, END OF YEAR	\$	57,163

Notes To The Basic Financial Statements

June 30, 2024

I. Summary of Significant Accounting Policies

The financial statements of the Romulus Central School District, New York (the District) have been prepared in conformity with generally accepted accounting principles (GAAP) as applied to government units. The Governmental Accounting Standards Board (GASB) is the accepted standard setting body for establishing governmental accounting and financial reporting principles. The more significant of the District's accounting policies are described below.

A. Reporting Entity

The Romulus Central School District is governed by the laws of New York State. The District is an independent entity governed by an elected Board of Education consisting of seven members. The President of the Board serves as the chief fiscal officer and the Superintendent is the chief executive officer. The Board is responsible for, and controls all activities related to public school education within the District. Board members have authority to make decisions, power to appoint management, and primary accountability for all fiscal matters.

The reporting entity of the District is based upon criteria set forth by GASB Statement 14, *The Financial Reporting Entity*, as amended by GASB Statement 39, *Component Units* and GASB Statement 61, *The Financial Reporting Entity*. The financial reporting entity consists of the primary government, organizations for which the primary government is financially accountable and other organizations for which the nature and significance of their relationship with the primary government are such that exclusion would cause the reporting entity's financial statements to be misleading or incomplete.

The District is not a component unit of another reporting entity. The decision to include a potential component unit in the District's reporting entity is based on several criteria including legal standing, fiscal dependency, and financial accountability. Based on the application of these criteria, the following is a brief review of certain entities included in the District's reporting entity.

1. Extraclassroom Activity Funds

The extraclassroom activity funds of the District represent funds of the students of the District. The Board of Education exercises general oversight of these funds. The extraclassroom activity funds are independent of the District with respect to its financial transactions, and the designation of student management. Separate audited financial statements (cash basis) of the extraclassroom activity funds can be found at the District's business office. The District accounts for assets held for various student organizations in the fiduciary fund.

B. <u>Joint Venture</u>

The District is a component of the Wayne Finger Lakes (BOCES). The BOCES is a voluntary, cooperative association of school districts in a geographic area that shares planning, services, and programs which provide educational and support activities. There is no authority or process by which a school district can terminate its status as a BOCES component.

BOCES are organized under §1950 of the New York State Education Law. A BOCES Board is considered a corporate body. Members of a BOCES Board are nominated and elected by their component member boards in accordance with provisions of §1950 of the New York State Education Law. All BOCES property is held by the BOCES Board as a corporation (§1950(6)). In addition, BOCES Boards also are considered municipal corporations to permit them to contract with other municipalities on a cooperative basis under §119-n(a) of the New York State General Municipal Law.

A BOCES' budget is comprised of separate budgets for administrative, program, and capital costs. Each component school district's share of administrative and capital cost is determined by resident public school district enrollment as defined in Education Law, Section 1950(4)(b)(7). In addition, component districts pay tuition or a service fee for programs in which its students participate.

During the year, the District was billed \$2,372,049 for BOCES administrative and program costs.

The District's share of BOCES aid amounted to \$388.985.

Financial statements for the BOCES are available from the BOCES administrative office.

C. Basis of Presentation

1. Districtwide Statements

The Statement of Net Position and the Statement of Activities present financial information about the District's governmental activities. These statements include the financial activities of the overall government in its entirety, except those that are fiduciary. Eliminations have been made to minimize the double counting of internal transactions. Governmental activities generally are financed through taxes, state aid, intergovernmental revenues, and other exchange and non-exchange transactions. Operating grants include operating-specific and discretionary (either operating or capital) grants, while the capital grants column reflects capital specific grants.

The Statement of Activities presents a comparison between program expenses and revenues for each function of the District's governmental activities. Direct expenses are those that are specifically associated with and are clearly identifiable to a particular function. Indirect expenses, principally employee benefits, are allocated to functional areas in proportion to the payroll expended for those areas. Program revenues include charges paid by the recipients of goods or services offered by the programs, and grants and contributions that are restricted to meeting the operational or capital requirements of a particular program. Revenues that are not classified as program revenues, including all taxes, are presented as general revenues.

2. Fund Statements

The fund statements provide information about the District's funds, including fiduciary funds. Separate statements for each fund category (governmental and fiduciary) are presented. The emphasis of fund financial statements is on major governmental funds, each displayed in a separate column. All remaining governmental funds are aggregated and reported as nonmajor funds.

The District reports the following governmental funds:

a. <u>Major Governmental Funds</u>

<u>General Fund</u> - This is the District's primary operating fund. It accounts for all financial transactions that are not required to be accounted for in another fund.

Special Aid Fund - This fund accounts for the proceeds of specific revenue sources, such as federal and state grants, that are legally restricted to expenditures for specified purposes. These legal restrictions may be imposed either by governments that provide the funds, or by outside parties.

<u>Capital Projects Fund</u> - Used to account for the financial resources used for acquisition, construction, or major repair of capital facilities.

<u>Debt Service Fund</u> - This fund accounts for the accumulation of resources and the payment of principal and interest on long-term obligations for governmental activities.

b. Nonmajor Governmental Funds - The other funds which are not considered major are aggregated and reported as nonmajor governmental funds as follows:

<u>School Lunch Fund</u> - Used to account for transactions of the District's lunch, breakfast and milk programs.

<u>Miscellaneous Special Revenue Fund</u> – used to account for and report those revenues that are restricted or committed to expenditures for specified purposes.

c. <u>Fiduciary Fund</u> - Fiduciary activities are those in which the District acts as trustee or agent for resources that belong to others. These activities are not included in the District-wide financial statements, because their resources do not belong to the District, and are not available to be used.

<u>Custodial Funds</u> - These funds are strictly custodial in nature and do not involve the measurement of results of operations. Assets are held by the District as agent for various student groups or extraclassroom activity funds.

D. Measurement Focus and Basis of Accounting

Accounting and financial reporting treatment is determined by the applicable measurement focus and basis of accounting. Measurement focus indicates the type of resources being measured such as current financial resources or economic resources. The basis of accounting indicates the timing of transactions or events for recognition in the financial statements.

The District-Wide and fiduciary fund financial statements are reported using the economic resources measurement focus and the accrual basis of accounting. Revenues are recorded when earned and expenses are recorded at the time liabilities are incurred, regardless of when the related cash transaction takes place. Nonexchange transactions, in which the District gives or receives value without directly receiving or giving equal value in exchange, include property taxes, grants and donations. On an accrual basis revenue from property taxes is recognized in the fiscal year for which the taxes are levied. Revenue from grants and donations is recognized in the fiscal year in which all eligibility requirements have been satisfied.

The fund financial statements are reported using the current financial resources measurement focus and the modified accrual basis of accounting. Under this method, revenues are recognized when measurable and available. The District considers all revenues reported in the governmental funds to be available if the revenues are collected within one year after the end of the fiscal year.

Expenditures are recorded when the related fund liability is incurred, except for principal and interest on general long-term debt, claims and judgments, and compensated absences, which are recognized as expenditures to the extent they have matured. General capital asset acquisitions are reported as expenditures in governmental funds. Proceeds of general long-term debt and acquisitions under capital leases are reported as other financing sources.

E. Property Taxes

Real property taxes are levied annually by the Board of Education no later than September 1, and become a lien on August 8, 2023. Taxes are collected during the period September 1 to November 30, 2023.

Uncollected real property taxes are subsequently enforced by the County in which the District is located. The County pays an amount representing uncollected real property taxes transmitted to the County for enforcement to the District no later than the following April 1.

F. Restricted Resources

When an expense is incurred for purposes for which both restricted and unrestricted net position are available, the District's policy concerning which to apply first varies with the intended use, and with associated legal requirements, many of which are described elsewhere in these notes.

G. <u>Interfund Transactions</u>

The operations of the District include transactions between funds. These transactions may be temporary in nature, such as with interfund borrowing. The District typically loans resources between funds for the purpose of providing cash flow. These interfund receivables and payables are expected to be repaid within one year. Permanent transfers of funds include the transfer of expenditures and revenues to provide financing or other services.

In the District-wide statements, the amounts reported on the Statement of Net Position for interfund receivables and payables represent amounts due between different fund types (governmental activities and fiduciary funds). Eliminations have been made for all interfund receivables and payables between the funds.

The governmental funds report all interfund transactions as originally recorded. Interfund receivables and payables may be netted on the accompanying governmental funds balance sheet when it is the District's practice to settle these amounts at a net balance based upon the right of legal offset.

Refer to Note VI for a detailed disclosure by individual fund for interfund receivables, payables, expenditures, and revenues activity.

H. Estimates

The preparation of financial statements in conformity with accounting principles generally accepted in the United States of America requires management to make estimates and assumptions that affect the reported amount of assets, deferred outflows of resources, liabilities, and deferred inflows of resources and disclosure of contingent assets and liabilities at the date of the financial statements and the reported revenues and expenses/expenditures during the reporting period. Actual results could differ from those estimates. Estimates and assumptions are made in a variety of areas, including computation of encumbrances, compensated absences, potential contingent liabilities and useful lives of long-lived assets.

I. Cash and Cash Equivalents

The District's cash and cash equivalents consist of cash on hand, demand deposits, and short-term investments with original maturities of three months or less from the date of acquisition.

New York State Law governs the District's investment policies. Resources must be deposited in FDIC-insured commercial banks or trust companies located within the State. Permissible investments include obligations of the United States Treasury, United States Agencies, repurchase agreements and obligations of New York State or its localities.

Collateral is required for demand and time deposits and certificates of deposit not covered by FDIC insurance. Obligations that may be pledged as collateral are obligations of the United States and its agencies and obligations of the State and its municipalities and Districts.

J. <u>Receivables</u>

Receivables are shown net of an allowance for uncollectible accounts, when applicable.

In addition, the District will report a receivable relating to a lease arrangement. The receivable is recorded at the present value of the future payments and recognized over the life of the lease.

No allowance for uncollectible accounts has been provided since it is believed that such allowance would not be material.

K. <u>Inventory and Prepaid Items</u>

Inventories of food and/or supplies for school lunch are recorded at cost on a first-in, first-out basis or, in the case of surplus food, at stated value which approximates market. Purchases of inventoriable items in other funds are recorded as expenditures at the time of purchase and are considered immaterial in amount.

Prepaid items represent payments made by the District for which benefits extend beyond year end. These payments to vendors reflect costs applicable to future accounting periods and are recorded as prepaid items in both the District-wide and fund financial statements. These items are reported as assets on the statement of net position or balance sheet using the consumption method. A current asset for the prepaid amounts is recorded at the time of purchase and an expense/expenditure is reported in the year the goods or services are consumed.

L. Capital Assets

In the District-wide financial statements, capital assets are accounted for at historical cost or estimated historical cost if actual is unavailable, except for donated capital assets which are recorded at their estimated fair value at the date of donation.

Depreciation of all exhaustible capital assets is recorded as an allocated expense in the Statement of Activities, with accumulated depreciation reflected in the Statement of Net Position. Depreciation is provided over the assets' estimated useful lives using the straight-line method of depreciation. The range of estimated useful lives and capitalization threshold by type of assets is as follows:

	Cap	italization	Depreciation	Estimated
<u>Class</u>	<u>Tł</u>	<u>reshold</u>	Method	Useful Life
Buildings	\$	50,000	SL	15-50 Years
Machinery and Equipment	\$	5,000	SL	5-25 Years

The investment in infrastructure type assets have not been segregated for reporting purposes since all costs associated with capital projects are consolidated and reported as additions to buildings and improvements.

M. Right to Use Assets

The District-wide financial statements, right-to-use-assets are reported within the major class of the underlying asset and valued at the future minimum lease payment. Amortization is between 4 and 10 years based on the contract terms and/or estimated replacement of the assets.

N. <u>Unearned Revenue</u>

The District reports unearned revenues on its Statement of Net Position and its Balance Sheet. On the Statement of Net Position, unearned revenue arises when resources are received by the District before it has legal claim to them, as when grant monies are received prior to incurrence of qualifying expenditures. In subsequent periods, when the District has legal claim to resources, the liability for unearned revenue is removed and revenue is recognized.

O. Deferred Outflows and Inflows of Resources

In addition to assets, the Statement of Net Position will sometimes report a separate section for deferred outflows of resources. This separate financial statement element, *deferred outflows of resources*, represents a consumption of net position that applies to a future period and so will not be recognized as an outflow of resources (expenses/expenditure) until then.

In addition to liabilities, the statement of net position will sometimes report a separate section for deferred inflows of resources. This separate financial statement element, *deferred inflows of resources*, represents an acquisition of net position that applies to a future period(s) and so will not be recognized as an inflow of resources (revenue) until that time.

P. <u>Vested Employee Benefits</u>

1. Compensated Absences

Compensated absences consist of unpaid accumulated annual sick leave, vacation, and sabbatical time.

Sick leave eligibility and accumulation is specified in negotiated labor contracts, and in individual employment contracts. Upon retirement, resignation or death, employees may contractually receive a payment based on unused accumulated sick leave.

Certain District employees are granted vacation in varying amounts, based primarily on length of service and service position. Some earned benefits may be forfeited if not taken within varying time periods.

Consistent with GASB Statement 16, Accounting for Compensated Absences, the liability has been calculated using the vesting/termination method and an accrual for that liability is included in the District-wide financial statements. The compensated absences liability is calculated based on the pay rates in effect at year end.

In the funds' statements only the amount of matured liabilities is accrued within the General Fund based upon expendable and available financial resources. These amounts are expensed on a pay-as-you-go basis.

Q. Other Benefits

District employees participate in the New York State Employees' Retirement System and the New York State Teachers' Retirement System.

District employees may choose to participate in the District's elective deferred compensation plans established under Internal Revenue Code Sections 403(b) and 457.

In addition to providing pension benefits, the District provides post-employment health coverage to retired employees in accordance with the provision of various employment contracts in effect at the time of retirement. Substantially all of the District's employees may become eligible for these benefits if they reach normal retirement age while working for the District.

Health care benefits are provided through plans whose premiums are based on the benefits paid during the year. The cost of providing post-retirement benefits may be shared between the District and the retired employee. The District recognizes the cost of providing health insurance by recording its share of insurance premiums as an expenditure.

R. Accrued Liabilities and Long-Term Obligations

Payables, accrued liabilities, and long-term obligations are reported in the district-wide financial statements. In the governmental funds, payables and accrued liabilities are paid in a timely manner and in full from current financial resources. Claims and judgments, other postemployment benefits payable and compensated absences that will be paid from governmental funds are reported as a liability in the funds' financial statements only to the extent that they are due for payment in the current year. Bonds and other long-term obligations that will be paid from governmental funds are recognized as a liability in the fund financial statements when due.

Long-term obligations represent the District's future obligations or future economic outflows. The liabilities are reported as due in one year or due within more than one year in the Statement of Net Position.

S. Equity Classifications

1. District-Wide Statements

In the District-wide statements there are three classes of net position:

- **a.** <u>Net Investment in Capital Assets</u> consists of net capital assets (cost less accumulated depreciation) reduced by outstanding balances of related debt obligations from the acquisition, constructions or improvements of those assets.
- **b.** Restricted Net Position reports net position when constraints placed on the assets or deferred outflows of resources are either externally imposed by creditors (such as through debt covenants), grantors, contributors, or laws or regulations of other governments, or imposed by law through constitutional provisions or enabling legislation.

On the Statement of Net Position, the following balances represent the restricted for other purposes:

	<u>Total</u>
Workers' Compensation	\$ 448,847
Unemployment Costs	63,879
Retirement Contribution - TRS	411,216
Insurance	36,499
Liability Reserve	200,000
Miscellaneous Special Revenue	97,562
Employee Benefit Accrued Liability	289,775
Total Net Position - Restricted for	
Other Purposes	\$ 1,547,778

c. <u>Unrestricted Net Position</u> - reports the balance of net position that does not meet the definition of the above two classifications. The reported deficit of \$7,585,844 at year end is the result of full implementation of GASB #75 regarding retiree health obligations.

2. Fund Statements

In the fund basis statements there are five classifications of fund balance:

a. <u>Nonspendable Fund Balance</u> – Includes amounts that cannot be spent because they are either not in spendable form or legally or contractually required to be maintained intact. Nonspendable fund balance includes:

	<u>10tai</u>
Inventory in School Lunch	\$ 10,311
Prepaid Items	268,524
Total Nonspendable Fund Balance	\$ 278,835

Tatal

Restricted Fund Balances – Includes amounts with constraints placed on the use of resources either externally imposed by creditors, grantors, contributors, or laws or regulations of other governments; or imposed by law through constitutional provisions or enabling legislation. All encumbrances of funds other than the general fund are classified as restricted fund balance. The District has established the following restricted fund balances:

<u>Capital Reserve</u> - According to Education Law §3651, must be used to pay the cost of any object or purpose for which bonds may be issued. The creation of a capital reserve fund requires authorization by a majority of the voters establishing the purpose of the reserve, the ultimate amount, its probable term and the source of the funds. Expenditures may be made from the reserve only for a specific purpose further authorized by the voters. The form for required legal notice for the vote on establishing and funding the reserve and the form of the proposition to be placed on the ballot are set forth in §3651 of the Education Law. The Reserve is accounted for in the General Fund under restricted fund balance. Year end balances are as follows:

						Total
Name	Ma	ximum	Tot	tal Funding	Y	ear to Date
of Reserve	<u>Fu</u>	nding]	<u>Provided</u>		Balance
Building Reserve 2023	\$ 15	,000,000	\$	672,915	\$	682,419
Buses 2023	\$ 4	,000,000	\$	1,606,252	\$	1,449,199

Reserve for Debt Service - According to General Municipal Law §6-1, the Reserve for Debt Service must be established for the purpose of retiring the outstanding obligations upon the sale of District property or capital improvement that was financed by obligations that remain outstanding at the time of the sale. Also, earnings on project monies invested together with unused proceeds are reported here.

<u>Employee Benefit Accrued Liability Reserve</u> - According to General Municipal Law §6-p, must be used for the payment of accrued employee benefits due to an employee upon termination of the employee's service. This reserve may be established by a majority vote of the Board and is funded by budgetary appropriations and such other reserves and funds that may be legally appropriated.

Insurance Reserve - According to General Municipal Law §6-n, must be used to pay liability, casualty and other types of losses, except losses incurred for which the following types of insurance may be purchased: life, accident, health, annuities, fidelity and surety, credit, title residual value and mortgage guarantee. In addition, this reserve may not be used for any purpose for which a special reserve may be established pursuant to law (for example, for unemployment compensation insurance). The reserve may be established by Board action, and funded by budgetary appropriation, or such other funds as may be legally appropriated. There is no limit on the amount that may be accumulated in the Insurance Reserve, however, the annual contribution to this reserve may not exceed the greater of \$33,000 or 5% of the budget. Settled or compromised claims up to \$25,000 may be paid from the reserve without judicial approval.

<u>Liability Reserve</u> - According to General Municipal Law §1709(8)(c), must be used to pay for property loss and liability claims incurred. Separate funds for property loss and liability claims are required, and this reserve may not in total exceed 3% of the annual budget or \$15,000, whichever is greater.

<u>Retirement Contribution Reserve</u> - According to General Municipal Law §6-r, must be used financing retirement contributions. The reserve must be accounted for separate and apart from all other funds and a detailed report of the operation and condition of the fund must be provided to the Board.

<u>Teachers' Retirement Reserve</u> – General Municipal Law §6-r was amended to include a Teachers' Retirement Reserve (TRS) sub-fund. The reserve has an annual funding limit of 2% of the prior year TRS salaries and a maximum cumulative total balance of 10% of the previous year's TRS salary.

<u>Unemployment Insurance Reserve</u> - According to General Municipal Law §6-m, must be used to pay the cost of reimbursement to the State Unemployment Insurance Fund for payments made to claimants where the employer has elected to use the benefit reimbursement method. The reserve may be established by Board action and is funded by budgetary appropriations and such other funds as may be legally appropriated. Within sixty days after the end of any fiscal year, excess amounts may either be transferred to another reserve or the excess applied to the appropriations of the next succeeding fiscal year's budget. If the District elects to convert to tax (contribution) basis, excess resources in the fund over the sum sufficient to pay pending claims may be transferred to any other reserve fund.

<u>Workers' Compensation Reserve</u> - According to General Municipal Law §6-j, must be used to pay for compensation benefits and other expenses authorized by Article 2 of the Workers' Compensation Law, and for payment of expenses of administering this self-insurance program. The reserve may be established by Board action and is funded by budgetary appropriations and such other funds as may be legally appropriated. Within sixty days after the end of any fiscal year, excess amounts may either be transferred to another reserve or the excess applied to the appropriations of the next succeeding fiscal year's budget.

<u>Encumbrances</u> - Encumbrance accounting, under which purchase orders, contracts and other commitments of expenditures are recorded for budgetary control purposes in order to reserve applicable appropriations, is employed as a control in preventing over-expenditure of established appropriations. Open encumbrances are reported as restricted fund balance in all funds other than the General Fund and the School Lunch Fund, since they do not constitute expenditures or liabilities and will be honored through budget appropriations in the subsequent year.

Total

Restricted fund balances include the following:

	<u> 1 otai</u>
General Fund -	
Workers' Compensation	\$ 448,847
Unemployment Costs	63,879
Retirement Contribution - ERS	834,240
Retirement Contribution - TRS	411,216
Insurance	36,499
Liability	200,000
Capital Reserves	2,131,618
Employee Benefit Accrued Liability	289,775
Misc. Special Revenue Fund -	
Miscellaneous Special Revenue	97,562
<u>Debt Service Fund -</u>	
Debt Service	1,711,166
Capital Projects Fund -	
Capital Projects	2,007,395
Total Restricted Fund Balance	\$ 8,232,197

The District appropriated and/or budgeted funds from the following reserves for the 2024-25 budget:

	<u>Total</u>
Workers' Compensation	\$ 50,000
Retirement Contribution	50,000
Debt Service	250,000
Unemployment	50,000
Employee Benefit Accrued Liability	 100,000
Total	\$ 500,000

- **c.** <u>Committed</u> Includes amounts that can only be used for the specific purposes pursuant to constraints imposed by formal action of the school districts highest level of decision making authority, i.e., the Board of Education. The District has no committed fund balances as of June 30, 2024.
- **d.** <u>Assigned Fund Balance</u> Includes amounts that are constrained by the District's intent to be used for specific purposes but are neither restricted nor committed. All encumbrances of the General Fund are classified as assigned fund balance. Encumbrances represent purchase commitments made by the District's purchasing agent through their authorization of a purchase order prior to year-end. The District assignment is based on the functional level of expenditures.

Management has determined significant encumbrances for the general fund to be \$22,000, the capital projects fund to be \$4,000, the special aid fund to be \$4,000, school lunch fund to be \$1,900.

<u> Capital Projects Fund -</u>	
Capital Improvements	\$ 10,050,426
Bus Purchases	\$ 199,000
School Lunch Fund -	
Cost of Sales	\$ 3,305
Special Aid Fund -	
Instructional	\$ 30,557

Assigned fund balances include the following:

	<u>Total</u>	
General Fund - Encumbrances	\$	23,962
School Lunch Fund - Year End Equity		74,899
Total Assigned Fund Balance	\$	98,861

(I.) (Continued)

e. <u>Unassigned Fund Balance</u> – Includes all other general fund amounts that do not meet the definition of the above four classifications and are deemed to be available for general use by the school district and could report a surplus or deficit. In funds other than the general fund, the unassigned classification is used to report a deficit fund balance resulting from overspending for specific purposes for which amounts had been restricted or assigned.

NYS Real Property Tax Law 1318 limits the amount of unexpended surplus funds a school district can retain to no more than 4% of the District's budget for the general fund for the ensuing fiscal year. Nonspendable and restricted fund balance of the general fund are excluded from the 4% limitation. Amounts appropriated for the subsequent year and encumbrances are also excluded from the 4% limitation.

3. Order of Use of Fund Balance

The District's policy is to apply expenditures against nonspendable fund balance, restricted fund balance, committed fund balance, assigned fund balance, and unassigned fund balance at the end of the fiscal year. For all funds, nonspendable fund balances are determined first and then restricted fund balances for specific purposes are determined. Any remaining fund balance amounts for funds other than the general fund are classified as restricted fund balance. In the general fund, the remaining amounts are reported as unassigned. Assignments of fund balance cannot cause a negative unassigned fund balance.

T. New Accounting Standards

The District has adopted all current Statements of the Governmental Accounting Standards Board (GASB) that are applicable. At June 30, 2024, the District implemented the following new standards issued by GASB:

GASB has issued Statement No. 99, *Omnibus 2022 (financial guarantees and derivative instruments)*.

GASB has issued Statement No. 100, Accounting Changes and Error Corrections – an Amendment of GASB Statement No. 62.

U. Future Changes in Accounting Standards

GASB has issued Statement No. 101, *Compensated Absences*, which will be effective for fiscal years beginning after December 15, 2023.

GASB has issued Statement No. 102, *Certain risk Disclosures*, which will be effective for fiscal years beginning after June 15, 2024.

GASB has issued Statement No. 103, *Financial Reporting Model Improvements*, which will be effective for fiscal years beginning after June 15, 2025.

The District will evaluate the impact each of these pronouncements may have on its financial statements and will implement them as applicable and when material.

II. Stewardship, Compliance and Accountability

By its nature as a local government unit, the District is subject to various federal, state, and local laws and contractual regulations. An analysis of the District's compliance with significant laws and regulations and demonstration of its stewardship over District resources follows.

A. Budgets

The District administration prepares a proposed budget for approval by the Board of Education for the General Fund.

The voters of the District approved the proposed appropriation budget.

Appropriations established by adoption of the budget constitute a limitation on expenditures (and encumbrances) which may be incurred. Appropriations lapse at the end of the fiscal year unless expended or encumbered. Encumbrances will lapse if not expended in the subsequent year. Appropriations authorized for the current year are increased by the planned use of specific reserves, and budget amendments approved by the Board of Education as a result of selected new revenue sources not included in the original budget (when permitted by law). These supplemental appropriations may occur subject to legal restriction, if the Board approves them because of a need which exists which was not determined at the time the budget was adopted. During the 2023-24 fiscal year the budget was revised \$199,000 for the voter approved purchase of buses and \$14,633 in carryover encumbrances from the prior year.

Budgets are adopted annually on a basis consistent with GAAP. Appropriations authorized for the year are increased by the amount of encumbrances carried forward from the prior year.

Budgets are established and used for individual capital projects fund expenditures as approved by a special referendum of the District's voters. The maximum project amount authorized is based primarily upon the cost of the project, plus any requirements for external borrowings, not annual appropriations. These budgets do not lapse and are carried over to subsequent fiscal years until the completion of the projects.

B. Encumbrances

Encumbrance accounting is used for budget control and monitoring purposes and is reported as a part of the governmental funds. Under this method, purchase orders, contracts, and other commitments for the expenditure of monies are recorded to reserve applicable appropriations. Outstanding encumbrances as of year-end are presented as reservations of fund balance and do not represent expenditures or liabilities. These commitments will be honored in the subsequent period. Related expenditures are recognized at that time, as the liability is incurred, or the commitment is paid.

III. Cash and Cash Equivalents

<u>Credit Risk</u> – In compliance with the State Law, District investments are limited to obligations of the United States of America, obligations guaranteed by agencies of the United States of America where the payment of principal and interest are guaranteed by the United States of America, obligations of the State, time deposit accounts and certificates of deposit issued by a bank or trust company located in, and authorized to do business in, the State, and obligations used by other municipalities and authorities within the State.

(III.) (Continued)

<u>Concentration of Credit Risk</u> – To promote competition in rates and service costs, and to limit the risk of institutional failure, District deposits and investments are placed with multiple institutions. The District's investment policy limits the amounts that may be deposited with any one financial institution.

<u>Interest Rate Risk</u> – The District has an investment policy that limits investment maturities as a means of managing its exposure to fair value losses arising from rising interest rates.

The District's aggregate bank balances (disclosed in the financial statements), included balances not covered by depository insurance at year end, collateralized as follows:

Uncollateralized	\$ -
Collateralized within Trust Department or Agent	 3,497,562
Total	\$ 3,497,562

Restricted cash represents cash where use is limited by legal requirements. These assets represent amounts required by statute to be reserved for various purposes. The District has \$8,232,197 of restricted cash recorded in the governmental funds and \$57,163 in the fiduciary funds.

IV. Investment Pool

The District participates in a multi-municipal cooperative investment pool agreement pursuant to New York State General Municipal Law Article 5-G, §119-O, whereby it holds a portion of the investments in cooperation with other participants. The investments are highly liquid and are considered to be cash equivalents.

Total investments of the cooperative as of year-end are \$5,440,760, which consisted of \$893,372 in repurchase agreements, \$3,728,009 in U.S. Treasury Securities, \$106,639 in FDIC insured deposits and \$712,740 in collateralized bank deposits, with various interest rates and due dates.

The following amounts are included as unrestricted and restricted cash:

	Bank	Carrying	Description		
Fund	Amount	Amount	of Investment		
General Fund	\$ 2,816,010	\$ 2,816,010	NY CLASS		
Capital Fund	1,263,439	1,263,439	NY CLASS		
Debt Service Fund	1,361,311	1,361,311	NY CLASS		
Total	\$ 5,440,760	\$ 5,440,760			

V. Receivables

Receivables at June 30, 2024 for individual major funds and nonmajor funds, including the applicable allowances for uncollectible accounts, are as follows:

		Governmental Activities									
	General			Special Aid Capital Projects		Non-Major			_		
Description	Fund		<u>und</u> <u>Fund</u>			Fund		Funds		Total	
Due From State and Federal	\$	128,174	\$	444,777	\$	201,982	\$	25,224	\$	800,157	
Due From Other Governments		296,405		-		-		-		296,405	
Total Receivables	\$	424,579	\$	444,777	\$	201,982	\$	25,224	\$	1,096,562	

District management has deemed the amounts to be fully collectible.

VI. <u>Interfund Receivables, Payables, Revenues and Expenditures</u>

Interfund Receivables, Payables, Revenues and Expenditures at June 30, 2024 were as follows:

	Interfund								
	R	Receivables		<u>Payables</u>	R	Revenues	Expenditures		
General Fund	\$	707,421	\$	18,784	\$	-	\$	223,834	
Special Aid		18,261		687,621		25,000		-	
Debt Service Fund		349,854		-		344,362		-	
Capital Projects Fund		-		369,654		198,834		344,362	
Non-major Funds		523						-	
Total	\$	1,076,059	\$	1,076,059	\$	568,196	\$	568,196	

Interfund receivables and payables between governmental activities are eliminated on the Statement of Net Position. The District typically loans resources between funds for the purpose of mitigating the effects of transient cash flow issues. All interfund payables are not necessarily expected to be repaid within one year.

Transfers are used to finance certain special aid programs, support capital project expenditures, school lunch programs and debt service expenditures.

VII. Capital Assets and Lease Assets

A. Capital Assets

Capital asset balances and activity were as follows:

Туре	Balance 7/1/2023	Additions	Deletions	Balance 6/30/2024
Governmental Activities:	.,			
Capital Assets that are not Depreciated -				
Land	\$ 24,100	\$ _	\$ _	\$ 24,100
Work in progress	 13,295,252	983,655	 12,470,656	 1,808,251
Total Nondepreciable	\$ 13,319,352	\$ 983,655	\$ 12,470,656	\$ 1,832,351
Capital Assets that are Depreciated -				
Buildings and Improvements	\$ 19,584,066	\$ 12,381,509	\$ -	\$ 31,965,575
Machinery and equipment	2,278,590		_	2,278,590
Total Depreciated Assets	\$ 21,862,656	\$ 12,381,509	\$ _	\$ 34,244,165
Less Accumulated Depreciation -	 _		_	_
Buildings and Improvements	\$ 5,906,386	\$ 370,535	\$ -	\$ 6,276,921
Machinery and equipment	1,494,315	213,833		1,708,148
Total Accumulated Depreciation	\$ 7,400,701	\$ 584,368	\$ _	\$ 7,985,069
Total Capital Assets Depreciated, Net				
of Accumulated Depreciation	\$ 14,461,955	\$ 11,797,141	\$ 	\$ 26,259,096
Total Capital Assets	\$ 27,781,307	\$ 12,780,796	\$ 12,470,656	\$ 28,091,447

B. <u>Lease Assets</u>

A summary of the lease asset activity during the year ended June 30, 2024 is as follows:

Type Lease Assets:	Balance 7/1/2023	<u>A</u>	<u>dditions</u>	<u>D</u>	<u>eletions</u>	-	Balance /30/2024
Equipment	\$ 741,513	\$	44,106	\$	21,754	\$	763,865
Total Lease Assets	\$ 741,513	\$	44,106	\$	21,754	\$	763,865
Less Accumulated Amortization -							
Equipment	\$ 350,954	\$	92,328	\$	21,754	\$	421,528
Total Accumulated Amortization	\$ 350,954	\$	92,328	\$	21,754	\$	421,528
Total Lease Assets, Net	\$ 390,559	\$	(48,222)	\$	-	\$	342,337

C. Other capital assets (net of depreciation and amortization):

Depreciated Capital Assets, net	\$ 26,259,096
Amortized Lease Assets, net	342,337
Other Capital Assets, Net	\$ 26,601,433

(VII.) (Continued)

D. Depreciation/Amortization expense for the period was charged to functions/programs as follows:

De	<u>preciation</u>	Am	<u>ortization</u>	Total		
\$	53,450	\$	-	\$	53,450	
	292,512		92,328		384,840	
	200,453		-		200,453	
	37,953		-		37,953	
\$	584,368	\$	92,328	\$	676,696	
		292,512 200,453 37,953	\$ 53,450 \$ 292,512 200,453 37,953	\$ 53,450 \$ - 292,512 92,328 200,453 - 37,953 -	\$ 53,450 \$ - \$ 292,512 92,328 200,453 - 37,953 -	

VIII. Long-Term Debt Obligations

Long-term liability balances and activity for the year are summarized below:

	Balance 7/1/2023	A	dditions	1	Deletions	Balance 6/30/2024		ie Within ne Year
Governmental Activities:	.,,			=			_	
Bonds and Notes Payable -								
Serial Bonds	\$ 6,935,000	\$	-	\$	760,000	\$ 6,175,000	\$	720,000
Amortized Bond Premium	300,486		-		50,080	250,406		50,080
Lease Liability	47,823		15,017		12,999	49,841		14,505
Total Bonds and Notes Payable	\$ 7,283,309	\$	15,017	\$	823,079	\$ 6,475,247	\$	784,585
Other Liabilities -								
Net Pension Liability	\$ 1,224,517	\$	-	\$	404,416	\$ 820,101	\$	-
OPEB	5,013,469		44,333		-	5,057,802		-
Retainage Payable	-		14,830		-	14,830		14,830
Compensated Absences	172,856		-		35,368	137,488		34,372
Total Other Liabilities	\$ 6,410,842	\$	59,163	\$	439,784	\$ 6,030,221	\$	49,202
Total Long-Term Obligations	\$ 13,694,151	\$	74,180	\$	1,262,863	\$ 12,505,468	\$	833,787

The General Fund has typically been used to liquidate long-term liabilities such as compensated absences.

Existing serial and statutory bond obligations:

<u>Description</u>	Original <u>Amount</u>	Issue <u>Date</u>	Final <u>Maturity</u>	Interest <u>Rate</u>	O	Amount utstanding 6/30/2024
<u>Serial Bonds -</u>						
Reconstruction	\$ 4,470,000	2015	2029	3%-5%	\$	1,970,000
Construction	\$ 4,555,000	2023	2034	3-4%		4,205,000
Total Serial Bonds					\$	6,175,000
Leases -						
Leases	\$ 47,846	2023	2027	4.49%	\$	35,721
Leases	\$ 15,018	2024	2029	4.53%		14,120
Total Leases					\$	49,841

(VIII.) (Continued)

The following is a summary of debt service requirements:

		Serial	Bond	ls		Lea	ases	
<u>Year</u>	Principal			Interest	Pı	rincipal	I	nterest
2025	\$	720,000	\$	255,600	\$	14,505	\$	1,947
2026		750,000		226,800		15,172		1,281
2027		780,000		196,700		14,776		585
2028		805,000		165,300		3,184		178
2029		825,000		128,950		2,204		38
2020-34		2,295,000		282,400		-		-
Total	\$	6,175,000	\$	1,255,750	\$	49,841	\$	4,029

Interest on long-term debt for June 30, 2024 was composed of:

Total Long-Term Interest Expense	\$ 233,799
Plus: Interest Accrued in the Current Year	7,595
Less: Amortization of bond premium	(50,080)
Less: Interest Accrued in the Prior Year	(8,511)
Interest Paid	\$ 284,795

IX. <u>Deferred Inflows/Outflows of Resources</u>

The following is a summary of the deferred inflows/outflows of resources:

	Deferred		Deferred		
	9	<u>Outflows</u>	Inflows		
Pension	\$	2,171,487	\$ 493,307		
OPEB		1,157,875	 5,292,385		
Total	\$	3,329,362	\$ 5,785,692		

X. Pension Plans

A. General Information

The District participates in the New York State Teacher's Retirement System (TRS) and the New York State and Local Employee's Retirement System (ERS). These are cost-sharing multiple employer public employee retirement systems. The Systems offer a wide range of plans and benefits, which are related to years of service and final average salary, vesting of retirement benefits, death, and disability.

B. Provisions and Administration

A 10-member Board of Trustees of the New York State Teachers' Retirement Board administers TRS. TRS provides benefits to plan members and beneficiaries as authorized by the Education Law and the New York State Retirement and Social Security Law (NYSRSSL). Membership is mandatory and automatic for all full-time teachers, teaching assistants, guidance counselors and administrators employed in New York Public Schools and BOCES who elected to participate in TRS. Once a public employer elects to participate in the system, the election is irrevocable. The New York State Constitution provides that pension membership is a contractual relationship and plan benefits cannot be diminished or impaired. Benefits can be changed for future members only by enactment of a State statute. TRS issues a publicly available financial report that contains financial statements and required supplementary information. The report may be obtained by writing to NYSTRS, 10 Corporate Woods Drive, Albany, New York 12211-2395 or by referring to the TRS Comprehensive Annual Financial report, which can be found on the System's website at www.nystrs.org.

ERS provides retirement benefits as well as death and disability benefits. The net position of the System is held in the New York State Common Retirement Fund (the Fund), which was established to hold all net assets and record changes in plan net position allocated to the System. The Comptroller of the State of New York serves as the trustee of the Fund and is the administrative head of the System. NYSRSSL govern obligations of employers and employees to contribute, and benefits to employees. Once a public employer elects to participate in the System, the election is irrevocable. The New York State Constitution provides that pension membership is a contractual relationship and plan benefits cannot be diminished or impaired. Benefits can be changed for future members only by enactment of a State statute. The District also participates in the Public Employees' Group Life Insurance Plan (GLIP), which provides death benefits in the form of life insurance. The System is included in the State's financial report as a pension trust fund. ERS issues a publicly available financial report that includes financial statements and required supplementary information. That report may be obtained by writing to NYSERS, Office of the State Comptroller, 110 State Street, Albany, New York 12244 or by referring to the ERS Comprehensive Annual Report, which can be found at www.osc.state.ny.us/retire/publications/index.php.

C. Funding Policies

The Systems are noncontributory except for employees who joined after July 27, 1976, who contribute 3 percent of their salary for the first ten years of membership, and employees who joined on or after January 1, 2010 who generally contribute 3.0 to 3.5 percent of their salary for their entire length of service. In addition, employee contribution rates under ERS Tier 6 vary based on a sliding salary scale. For TRS, contribution rates are established annually by the New York State Teachers' Retirement Board pursuant to Article 11 of the Education Law. For ERS, the Comptroller annually certifies the actuarially determined rates expressly used in computing the employers' contributions for the ERS' fiscal year ended March 31. The District paid 100% of the required contributions as billed by the TRS and ERS for the current year.

The District's share of the required contributions, based on covered payroll paid for the District's year ended June 30, 2024:

Contributions	<u>ERS</u>		<u>TRS</u>		
2024	\$	152,380	\$	423,748	

(X.) (Continued)

D. <u>Pension Liabilities, Pension Expense, and Deferred Outflows of Resources and Deferred</u> Inflows of Resources related to Pensions

At June 30, 2024, the District reported the following asset/(liability) for its proportionate share of the net pension asset/(liability) for each of the Systems. The net pension asset/(liability) was measured as of March 31, 2024 for ERS and June 30, 2023 for TRS. The total pension asset/(liability) used to calculate the net pension asset/(liability) was determined by an actuarial valuation. The District's proportion of the net pension asset/(liability) was based on a projection of the District's long-term share of contributions to the Systems relative to the projected contributions of all participating members, actuarially determined. This information was provided by the TRS and ERS Systems in reports provided to the District.

		<u>ERS</u>		<u>TRS</u>
Measurement date	Maı	rch 31, 2024	Jui	ne 30, 2023
Net pension assets/(liability)	\$	(565,326)	\$	(254,775)
District's portion of the Plan's total				
net pension asset/(liability)		0.00384%		0.02228%

For the year ended June 30, 2024, the District recognized pension expenses of \$249,121 for ERS and \$701,619 for TRS. At June 30, 2024 the District's reported deferred outflows of resources and deferred inflows of resources related to pensions from the following sources:

	Deferred Outflows of Resources			Deferred Inflows of Resources				
		ERS		TRS		ERS	TRS	
Differences between expected and								
actual experience	\$	182,091	\$	617,762	\$	15,415	\$	1,527
Changes of assumptions		213,737		548,524		-		119,548
Net difference between projected and								
actual earnings on pension plan								
investments		-		130,236		276,159		-
Changes in proportion and differences								
between the District's contributions and								
proportionate share of contributions		23,278		12,130		12,383		68,275
Subtotal	\$	419,106	\$	1,308,652	\$	303,957	\$	189,350
District's contributions subsequent to the								
measurement date		65,866		377,863		_		_
Grand Total	\$	484,972	\$	1,686,515	\$	303,957	\$	189,350

District contributions subsequent to the measurement date which will be recognized as a reduction of the net pension liability in the year ended June 30, 2024. Other amounts reported as deferred outflows of resources and deferred inflows of resources related to pensions will be recognized in pension expense as follows:

(X.) (Continued)

<u>Year</u>	ERS	TRS
2024	\$ -	\$ 89,663
2025	(101,311)	(144,838)
2026	109,553	1,010,609
2027	164,745	70,366
2028	(57,838)	55,680
Thereafter		37,822
Total	\$ 115,149	\$ 1,119,302

E. Actuarial Assumptions

The total pension liability as of the measurement date was determined by using an actuarial valuation as noted in the table below, with update procedures used to roll forward the total pension liability to the measurement date. The actuarial valuations used the following actuarial assumptions:

	<u>ERS</u>	<u>TRS</u>
Measurement date	March 31, 2024	June 30, 2023
Actuarial valuation date	April 1, 2023	June 30, 2022
Interest rate	5.90%	6.95%
Salary scale	4.50%	5.18%-1.95%
Decrement tables	April 1, 2016- March 31, 2020 System's Experience	July 1, 2015- June 30, 2020 System's Experience
Inflation rate	2.90%	2.40%
COLA's	1.50%	1.30%

For ERS, annuitant mortality rates are based on April 1, 2015 – March 31, 2020 System experience with adjustments for mortality improvements based on the Society of Actuaries' Scale MP-2022. For TRS, annuitant mortality rates are based on plan member experience adjustments for mortality improvements based on Society of Actuaries Scale MP-2022.

The long term rate of return on pension plan investments was determined using a building block method in which best estimate ranges of expected future real rates of return (expected returns net of investment expense and inflation) are developed for each major asset class. These ranges are combined to produce the long term expected rate of return by weighting the expected future real rates of return by the target asset allocation percentage and by adding expected inflation. Best estimates of the arithmetic real rates of return for each major asset class included in the target asset allocation as of March 31, 2024 are summarized as follows:

Long Term Expected Rate of Return

Long 1 ci ii 1	Apecica Naic of Neturn	
	ERS	TRS
Measurement date	March 31, 2024	June 30, 2023
Asset Type -		
Domestic equity	4.00%	6.80%
International equity	6.65%	7.60%
Global equity	0.00%	7.20%
Private equity	7.25%	10.10%
Real estate	4.60%	6.30%
Opportunistic portfolios	5.25%	0.00%
Real assets	5.79%	0.00%
Global bonds	0.00%	1.60%
Cash	0.25%	0.30%
Private debt	0.00%	6.00%
Real estate debt	0.00%	3.20%
High-yield bonds	0.00%	4.40%
Domestic fixed income	0.00%	2.20%
Fixed income	1.50%	0.00%
Credit	5.40%	0.00%

The real rate of return is net of the long-term inflation assumption of 2.9% for ERS and 2.4% for TRS.

F. Discount Rate

The discount rate used to calculate the total pension liability was 5.90% for ERS and 6.95% for TRS. The projection of cash flows used to determine the discount rate assumes that contributions from plan members will be made at the current contribution rates and that contributions from employers will be made at statutorily required rates, actuarially. Based upon the assumptions, the Systems' fiduciary net position was projected to be available to make all projected future benefit payments of current plan members. Therefore, the long term expected rate of return on pension plan investments was applied to all periods of projected benefit payments to determine the total pension liability.

G. Sensitivity of the Net Pension Liability to the Discount Rate Assumption

The following presents the District's proportionate share of the net pension liability calculated using the discount rate of 5.90% for ERS and 6.95% for TRS, as well as what the District's proportionate share of the net pension asset/(liability) would be if it were calculated using a discount rate that is 1-percentagepoint lower (4.90% for ERS and 5.95% for TRS) or 1-percentage-point higher (6.90% for ERS and 7.95% for TRS) than the current assumption:

(X.) (Continued)

ERS Employer's proportionate share of the net pension	1% Decrease (4.90%)	Current Assumption (5.90%)	1% Increase (6.90%)
asset (liability)	\$ (1,777,443)	\$ (565,326)	\$ 447,043
TRS Employer's proportionate share of the net pension	1% Decrease (5.95%)	Current Assumption (6.95%)	1% Increase (7.95%)
asset (liability)	\$ (3,880,357)	\$ (254,775)	\$ 2,794,495

H. Pension Plan Fiduciary Net Position

The components of the current year net pension asset/(liability) of the employers as of the respective valuation dates, were as follows:

	(In Thousands)				
	ERS	TRS			
Measurement date	March 31, 2024	June 30, 2023			
Employers' total pension liability	\$ 240,696,851	\$ 138,365,122			
Plan net position	225,972,801	137,221,537			
Employers' net pension asset/(liability)	\$ (14,724,050)	\$ (1,143,585)			
Ratio of plan net position to the					
employers' total pension asset/(liability)	93.88%	99.20%			

I. Payables to the Pension Plan

For ERS, employer contributions are paid annually based on the System's fiscal year which ends on March 31st. Accrued retirement contributions as of June 30, 2024 represent the projected employer contribution for the period of April 1, 2024 through June 30, 2024 based on paid ERS wages multiplied by the employer's contribution rate, by tier. Accrued retirement contributions as of June 30, 2024 amounted to \$65,866.

For TRS, employer and employee contributions for the fiscal year ended June 30, 2024 are paid to the System in September, October and November 2024 through a state aid intercept. Accrued retirement contributions as of June 30, 2024 represent employee and employer contributions for the fiscal year ended June 30, 2024 based on paid TRS wages multiplied by the employer's contribution rate, by tier and employee contributions for the fiscal year as reported to the TRS System. Accrued retirement contributions as of June 30, 2024 amounted to \$423,748.

XI. Postemployment Benefits

A. General Information About the OPEB Plan

Plan Description – The District's defined benefit OPEB plan, provides OPEB for all permanent full-time general and public safety employees of the District. The plan is a single employer defined benefit OPEB plan administered by the District. Article 11 of the State Compiled Statutes grants the authority to establish and amend the benefit terms and financing requirements to the District Board. No assets are accumulated in a trust that meets the criteria in paragraph 4 of Statement 75.

Benefits Provided – The District provides healthcare and life insurance benefits for retirees and their dependents. The benefit terms are dependent on which contract each employee falls under. The specifics of each contract are on file at the District offices and are available upon request.

Employees Covered by Benefit Terms – At June 30, 2024, the following employees were covered by the benefit terms:

Inactive employees or beneficiaries currently receiving benefit payments	37
Active Employees	79
Total	116

B. Total OPEB Liability

The District's total OPEB liability of \$5,057,802 was measured as of June 30, 2024, and was determined by an actuarial valuation as of that date.

Actuarial Assumptions and Other Inputs – The total OPEB liability in the June 30, 2024 actuarial valuation was determined using the following actuarial assumptions and other inputs, applied to all periods included in the measurement, unless otherwise specified:

Inflation 2.40 percent

Salary Increases 2.40 percent, average, including inflation

Discount Rate 3.93 percent

Healthcare Cost Trend Rates 5.30% to 4.10% over 55 years

Retirees' Share of Benefit-Related Costs various percent of projected health insurance premiums for retirees

Mortality rates were based on the PubT-2010 headcount-Weighted Mortality Table for Teaching Positions and PubG-2010 Headcount-Weighted Mortality Table for Non-Teaching positions, as appropriate, with adjustments for mortality improvements based on Scale MP-2019.

C. Changes in the Total OPEB Liability

Balance at June 30, 2023	\$ 5,013,469
Changes for the Year -	
Service cost	\$ 212,320
Interest	187,722
Changes in assumptions or other inputs	(188,803)
Benefit payments	(166,906)
Net Changes	\$ 44,333
Balance at June 30, 2024	\$ 5,057,802

Sensitivity of the Total OPEB Liability to Changes in the Discount Rate – The following presents the total OPEB liability of the District, as well as what the District's total OPEB liability would be if it were calculated using a discount rate that is 1-percentage-point lower (2.93 percent) or 1-percentage-point higher (4.93 percent) than the current discount rate:

	Discount					
	1%	6 Decrease		Rate	19	% Increase
		<u>(2.93%)</u>		<u>(3.93%)</u>		<u>(4.93%)</u>
Total OPEB Liability	\$	5,783,768	\$	5,057,802	\$	4,460,972

Sensitivity of the Total OPEB Liability to Changes in the Healthcare Cost Trend Rates – The following presents the total OPEB liability of the District, as well as what the District's total OPEB liability would be if it were calculated using healthcare cost trend rates that are 1-percentage-point lower (3.1 percent) or 1-percentage-point higher (5.1 percent) than the current healthcare cost trend rate:

			H	lealthcare		
	19	6 Decrease	Cost	Trend Rates	19	6 Increase
		(4.3%		(5.3%		(6.3%
	Г	Decreasing	D	ecreasing	D	ecreasing
		to 3.1%)	1	to 4.1%)		to 5.1%)
Total OPEB Liability	\$	4,264,686	\$	5,057,802	\$	6,071,808

D. <u>OPEB Expense and Deferred Outflows of Resources and Deferred Inflows of Resources</u> Related to OPEB

For the year ended June 30, 2024, the District recognized OPEB expense of (\$290,198). At June 30, 2024, the District reported deferred outflows of resources and deferred inflows of resources related to OPEB from the following sources:

(XI.) (Continued)

	rred Outflows Resources	erred Inflows Resources
Differences between expected and	_	
actual experience	\$ -	\$ 3,072,828
Changes of assumptions	1,157,875	2,219,557
Total	\$ 1,157,875	\$ 5,292,385

Amounts reported as deferred outflows of resources and deferred inflows of resources related to OPEB will be recognized in OPEB expense as follows:

<u>Year</u>	
2025	\$ (690,240)
2026	(690,240)
2027	(690,240)
2028	(627,856)
2029	(622,319)
Thereafter	(813,615)
Total	\$ (4,134,510)

XII. Risk Management

A. General Information

The District is exposed to various risks of loss related to injuries to employees, theft, damages, natural disasters, etc. These risks are covered by commercial insurance purchased from independent third parties. Settled claims from these risks have not exceeded commercial insurance coverage for the past two years.

B. Workers' Compensation

The District is a member of the Seneca County Workers' Compensation Self-Insurance Plan (the Plan). Current membership of the Plan includes participants from various municipal entities. The Plan is administered by Seneca County and utilizes a third-party administrator who is responsible for processing claims, estimating liabilities and providing actuarial services. The Plan participants are charged an annual assessment which is allocated in light of comparative experience and relative exposure based on the estimated total liability of the participating members actuarially computed each year.

The Plan purchases, on an annual basis, stop-loss insurance to limit exposure for claims paid.

(XII.) (Continued)

The Plan establishes a liability for both reported and unreported insured events, which includes estimates of both future payments of losses and related claim adjustment expenses. However, because actual claims costs depend on complex factors, the process used in computing claims liabilities does not necessarily result in an exact amount. Such claims are based on the ultimate cost of claims (including future claim adjustment expenses) that have been reported but not settled and claims that have been incurred but not reported. Adjustments to claims liabilities are charged or credited to expenses in the period in which they are made. During the year ended June 30, 2024, the District incurred premiums or contribution expenditures totaling \$103,475.

The Plan is audited on an annual basis and is available at Seneca County administrative offices.

C. Unemployment

District employees are entitled to coverage under the New York State Unemployment Insurance Law. The District has elected to discharge its liability to the New York State Unemployment Insurance Fund (the Fund) by the benefit reimbursement method, a dollar-for-dollar reimbursement to the fund for benefits paid from the fund to former employees. The District has established a self-insurance fund to pay these claims. There were no claim and judgment expenditures of this program for the 2023-24 fiscal year. The balance of the fund at June 30, 2024 was \$63,879 and is recorded in the General Fund as an Unemployment Insurance Reserve. In addition, as of June 30, 2024, no loss contingencies existed or were considered probable or estimable for incurred but not reported claims payable.

XIII. Commitments and Contingencies

A. Litigation

There is a notice of claim filed against the District in which the outcome and any potential liability cannot be determined at this time.

B. Grants

The District has received grants, which are subject to audit by agencies of the State and Federal Governments. Such audits may result in disallowances and a request for a return of funds. Based on prior years' experience, the District's administration believes disallowances, if any, will be immaterial.

XIV. Tax Abatement

The County Seneca IDA, and the District enter into various property tax abatement programs for the purpose of Economic Development. As a result, the District property tax revenue was reduced \$50,667. The District received payment in lieu of tax (PILOT) payments totaling \$21,129 to help offset the property tax reduction.

XV. Subsequent Event

On July 24, 2024 the District borrowed a Bond Anticipation Note in the amount of 7,000,000 at 4.5% which matures July 24, 2025.

ROMULUS CENTRAL SCHOOL DISTRICT, NEW YORK

Schedule of Changes in District's Total OPEB Liability and Related Ratio

For The Year Ended June 30, 2024

TOTAL OPEB LIABILITY

			TOTAL	OII	D LIADILII	T				
		<u>2024</u>	<u>2023</u>		<u>2022</u>		<u>2021</u>	<u>2020</u>	<u>2019</u>	<u>2018</u>
Service cost	\$	212,320	\$ 197,397	\$	428,165	\$	391,594	\$ 278,367	\$ 327,394	\$ 387,604
Interest		187,722	269,841		208,396		206,811	244,301	277,136	263,541
Differences between expected										
and actual experiences		-	(2,585,829)		-		(792,493)	-	(1,586,262)	(16,511)
Changes of assumptions or other inputs		(188,803)	(200,345)		(2,265,090)		589,398	1,869,655	(1,110,293)	(128,710)
Benefit payments		(166,906)	(184,060)		(148,853)		(134,934)	(120,037)	(113,695)	
Net Change in Total OPEB Liability	\$	44,333	\$ (2,502,996)	\$	(1,777,382)	\$	260,376	\$ 2,272,286	\$ (2,205,720)	\$ 505,924
Total OPEB Liability - Beginning	\$	5,013,469	\$ 7,516,465	\$	9,293,847	\$	9,033,471	\$ 6,761,185	\$ 8,966,905	\$ 8,460,981
Total OPEB Liability - Ending	\$	5,057,802	\$ 5,013,469	\$	7,516,465	\$	9,293,847	\$ 9,033,471	\$ 6,761,185	\$ 8,966,905
Covered Employee Payroll	\$	4,015,194	\$ 4,015,194	\$	3,736,315	\$	3,736,315	\$ 4,131,799	\$ 4,131,799	\$ 4,183,528
Total OPEB Liability as a Percentage of Co	vered									
Employee Payroll		125.97%	124.86%		201.17%		248.74%	218.63%	163.64%	214.34%

10 years of historical information is not available, and will be added each year subsequent to the year of implementation until 10 years of historical data is present.

ROMULUS CENTRAL SCHOOL DISTRICT, NEW YORK

Schedule of the District's Proportionate Share of the Net Pension Liability

For The Year Ended June 30, 2024

NYSERS Pension Plan																	
		<u>2024</u>		<u>2023</u>		<u>2022</u>		<u>2021</u>		<u>2020</u>		<u>2019</u>		<u>2018</u>	<u>2017</u>	<u>2016</u>	<u>2015</u>
Proportion of the net pension liability (assets)		0.0038%		0.0037%		0.0040%		0.0038%		0.0038%		0.0036%		0.0038%	0.0036%	0.0033%	0.0037%
Proportionate share of the net pension liability (assets)	\$	565,326	\$	797,870	\$	(323,802)	\$	3,785	\$	998,551	\$	252,440	\$	123,253	\$ 340,068	\$ 531,851	\$ 124,370
Covered-employee payroll	\$	1,340,752	\$	1,261,530	\$	1,198,637	\$	1,218,523	\$	1,125,595	\$	1,108,735	\$	1,107,980	\$ 1,024,311	\$ 900,998	\$ 1,009,130
Proportionate share of the net pension liability (assets) as a percentage of its covered-employee payroll		42.165%		63.246%		-27.014%		0.311%		88.713%		22.768%		11.124%	33.200%	59.029%	12.324%
Plan fiduciary net position as a percentage of the total pension liability		93.88%		90.78%		99.20%		99.95%		86.39%		96.27%		98.24%	94.70%	90.70%	97.90%
	NYSTRS Pension Plan																
		<u>2024</u>		<u>2023</u>		<u>2022</u>		<u>2021</u>		<u>2020</u>		<u>2019</u>		<u>2018</u>	<u>2017</u>	<u>2016</u>	<u>2015</u>
Proportion of the net pension liability (assets)		0.0223%		0.0222%		0.0214%		0.0219%		0.0208%		0.0209%		0.0208%	0.0202%	0.0187%	0.0187%
Proportionate share of the net pension liability (assets)	\$	254,775	\$	426,647	\$	(3,702,901)	\$	604,291	\$	(539,352)	\$	(377,214)	\$	(158,395)	\$ 216,867	\$ (1,942,800)	\$ (2,081,648)
Covered-employee payroll	\$	3,871,547	\$	4,114,674	\$	3,979,749	\$	3,640,896	\$	3,745,520	\$	3,473,097	\$	3,455,764	\$ 3,234,217	\$ 3,136,021	\$ 2,820,115
Proportionate share of the net pension liability (assets) as a percentage of its covered-employee payroll		6.581%		10.369%		-93.044%		16.597%		-14.400%		-10.861%		-4.584%	6.705%	-61.951%	-73.814%
Plan fiduciary net position as a percentage of the total pension liability		99.20%		98.60%		113.25%		97.80%		102.20%		101.53%		100.66%	99.01%	110.46%	111.48%
pension natinty		99.20%		98.00%		115.25%		97.80%		102.20%		101.33%		100.00%	99.01%	110.40%	111.4

ROMULUS CENTRAL SCHOOL DISTRICT, NEW YORK

Schedule of District Contributions

For The Year Ended June 30, 2024

NYSERS Pension Plan																
	<u>2024</u>		<u>2023</u>		2022		<u>2021</u>		<u>2020</u>		<u>2019</u>		<u>2018</u>	<u>2017</u>	<u>2016</u>	<u>2015</u>
Contractually required contributions	\$ 152,3	80	\$ 128,980	\$	167,828	\$	156,394	\$	143,780	\$	150,888	\$	144,675	\$ 141,526	\$ 125,829	\$ 159,697
Contributions in relation to the contractually required contribution	(152,3	80)	(128,980)		(167,828)		(156,394)		(143,780)		(150,888)		(144,675)	(141,526)	(125,829)	(159,697)
Contribution deficiency (excess)	\$	-	\$ -	\$	-	\$	-	\$	-	\$	-	\$	-	\$ -	\$ -	\$ -
Covered-employee payroll	\$ 1,340,7	52	\$ 1,261,530	\$	1,198,637	\$	1,218,523	\$	1,125,595	\$	1,108,735	\$	1,107,980	\$ 1,024,311	\$ 900,998	\$ 1,009,130
Contributions as a percentage of covered-employee payroll	11.3	7%	10.22%		14.00%		12.83%		12.77%		13.61%		13.06%	13.82%	13.97%	15.83%
							NYSTRS Pe	nsio	n Plan							
	<u>2024</u>		<u>2023</u>		<u>2022</u>		<u>2021</u>		<u>2020</u>		<u>2019</u>		<u>2018</u>	<u>2017</u>	<u>2016</u>	<u>2015</u>
Contractually required contributions	\$ 423,7	48	\$ 467,557	\$	419,281	\$	375,902	\$	356,734	\$	395,151	\$	358,671	\$ 403,443	\$ 437,154	\$ 448,566
Contributions in relation to the contractually required																
contribution	(423,7	48)	(467,557)		(419,281)		(375,902)		(356,734)		(395,151)	_	(358,671)	 (403,443)	 (437,154)	 (448,566)
Contribution deficiency (excess)	\$	<u> </u>	\$ -	\$		\$		\$		\$		\$		\$ -	\$ 	\$ -
Covered-employee payroll	\$ 3,871,5	47	\$ 4,114,674	\$	3,979,749	\$	3,640,896	\$	3,745,520	\$	3,473,097	\$	3,455,764	\$ 3,234,217	\$ 3,136,021	\$ 2,820,115
Contributions as a percentage of covered-employee payroll	10.9	5%	11.36%		10.54%		10.32%		9.52%		11.38%		10.38%	12.47%	13.94%	15.91%

ROMULUS CENTRAL SCHOOL DISTRICT, NEW YORK

Schedule of Revenues, Expenditures and Changes in Fund Balance -

Budget (Non-GAAP Basis) and Actual - General Fund For The Year Ended June 30, 2024

	Original <u>Budget</u>	Amended <u>Budget</u>	Current Year's <u>Revenues</u>	er (Under) Revised <u>Budget</u>
REVENUES				
Local Sources -				
Real property taxes	\$ 5,967,068	\$ 5,610,318	\$ 5,610,322	\$ 4
Real property tax items	26,900	383,650	396,986	13,336
Charges for services	-	-	2,948	2,948
Use of money and property	65,000	65,000	293,404	228,404
Sale of property and				
compensation for loss	-	-	1,376	1,376
Miscellaneous	95,700	95,700	217,617	121,917
State Sources -				
Basic formula	5,991,391	5,991,391	5,329,984	(661,407)
Lottery aid	-	-	573,698	573,698
BOCES	512,864	512,864	388,985	(123,879)
Textbooks	-	-	12,117	12,117
All Other Aid -				
Computer software	35,797	35,797	11,193	(24,604)
Library loan	-	-	2,604	2,604
Other aid	-	-	21,255	21,255
Federal Sources	 		78,765	 78,765
TOTAL REVENUES	\$ 12,694,720	\$ 12,694,720	\$ 12,941,254	\$ 246,534
Other Sources -				
Transfer - in	\$ 100,000	\$ 100,000	\$ 	\$ (100,000)
TOTAL REVENUES AND OTHER	_	 _	 	
SOURCES	\$ 12,794,720	\$ 12,794,720	\$ 12,941,254	\$ 146,534
Appropriated reserves	\$ 100,000	\$ 299,000		
Prior year encumbrances	\$ 14,633	\$ 14,633		
TOTAL REVENUES AND APPROPRIATED RESERVES/				
FUND BALANCE	\$ 12,909,353	\$ 13,108,353		

ROMULUS CENTRAL SCHOOL DISTRICT, NEW YORK

Schedule of Revenues, Expenditures and Changes in Fund Balance -

Budget (Non-GAAP Basis) and Actual - General Fund

For The Year Ended June 30, 2024

	Current								
	Original		Amended		Year's			Une	encumbered
	Budget		Budget	<u>E</u> :	<u>xpenditures</u>	Enc	<u>umbrances</u>	;	<u>Balances</u>
EXPENDITURES									
General Support -									
Board of education	\$ 25,970	\$	24,134	\$	23,690	\$	-	\$	444
Central administration	301,037		250,775		215,111		-		35,664
Finance	388,320		409,966		390,898		-		19,068
Staff	54,559		98,752		98,001		-		751
Central services	792,095		939,737		837,100		10,887		91,750
Special items	105,632		141,350		135,818		-		5,532
Instructional -									
Instruction, administration and improvement	437,340		397,426		370,346		-		27,080
Teaching - regular school	2,683,933		2,601,885		2,453,467		7,021		141,397
Programs for children with									
handicapping conditions	1,732,518		1,610,540		1,450,011	7			160,457
Occupational education	141,812		161,011		153,995		-		7,016
Teaching - special schools	86,958		51,671		47,875		-		3,796
Instructional media	433,903		507,924		461,560		5,982		40,382
Pupil services	629,119		633,414		510,148		-		123,266
Pupil Transportation	972,362		946,872		715,995		-		230,877
Employee Benefits	2,947,895		2,933,996		2,629,298		-		304,698
Debt service - principal	770,000		794,000		772,999		-		21,001
Debt service - interest	330,900		330,900		284,795		_		46,105
TOTAL EXPENDITURES	\$ 12,834,353	\$	12,834,353	\$	11,551,107	\$	23,962	\$	1,259,284
Other Uses -									
Transfers - out	\$ 75,000	\$	274,000	\$	223,834	\$	-	\$	50,166
TOTAL EXPENDITURES AND									
OTHER USES	\$ 12,909,353	\$	13,108,353	\$	11,774,941	\$	23,962	\$	1,309,450
NET CHANGE IN FUND BALANCE	\$ -	\$	-	\$	1,166,313				
FUND BALANCE, BEGINNING OF YEAR	 4,058,023		4,058,023		4,058,023				
FUND BALANCE, END OF YEAR	\$ 4,058,023	\$	4,058,023	\$	5,224,336				

Note to Required Supplementary Information:

A reconciliation is not necessary since encumbrances are presented in a separate column on this schedule.

ROMULUS CENTRAL SCHOOL DISTRICT, NEW YORK

Schedule of Change From Adopted Budget To Final Budget

And The Real Property Tax Limit

For The Year Ended June 30, 2024

CHANGE FROM ADOPTED BUDGET TO FINAL BUDGET:

Adopted budget			\$ 12,894,720
Prior year's encumbrances			 14,633
Original Budget			\$ 12,909,353
Budget revisions -			
Bus Purchase Vote			199,000
FINAL BUDGET			\$ 13,108,353
SECTION 1318 OF REAL PROPERTY TAX LAW LIMIT CALC	CULATION	:	
2024-25 voter approved expenditure budget			\$ 12,894,389
<u>Unrestricted fund balance:</u>			
Assigned fund balance	\$	23,962	
Unassigned fund balance		515,776	
Total Unrestricted fund balance	\$	539,738	
Less adjustments:			
Encumbrances included in assigned fund balance	\$	23,962	
Total adjustments	\$	23,962	
General fund fund balance subject to Section 1318 of			
Real Property Tax Law			515,776
ACTUAL PERCENTAGE			 4.00%

ROMULUS CENTRAL SCHOOL DISTRICT, NEW YORK

CAPITAL PROJECTS FUND

Schedule of Project Expenditures

For The Year Ended June 30, 2024

				Expenditur	es				Methods of	Financing		
	Original	Revised	Prior	Current		Unexpended			Local	State		Fund
Project Title	Appropriation	Appropriation	Years	<u>Year</u>	<u>Total</u>	Balance	0	<u>bligations</u>	Sources	Sources	<u>Total</u>	Balance
Repairs & Renovations	\$ 12,800,000	\$ 12,800,000	\$ 12,431,512	\$ 368,4	\$ \$ 12,800,000	\$ -	\$	4,555,000	\$ 8,245,000	\$ -	\$ 12,800,000	\$ -
\$13M Capital Improvement	13,000,000	13,000,000	863,738	727,70	1,591,439	11,408,561		-	3,400,000	-	3,400,000	1,808,561
Leases	15,017	15,017	-	15,0	7 15,017	-		15,017	-	-	15,017	-
Bus Purchases	199,000	199,000	-			199,000		-	198,834	-	198,834	198,834
Smart Bonds	484,398	484,398	93,587	201,98	295,568	188,830				295,568	295,568	
TOTAL	\$ 26,498,415	\$ 26,498,415	\$ 13,388,837	\$ 1,313,1	\$ 14,702,024	\$ 11,796,391	\$	4,570,017	\$ 11,843,834	\$ 295,568	\$ 16,709,419	\$ 2,007,395

ROMULUS CENTRAL SCHOOL DISTRICT, NEW YORK

Combining Balance Sheet - Nonmajor Governmental Funds June 30, 2024

α			- 1
•	pe	C)	กเ
١,	IJς		aı

	Revenue Funds				Total		
		School	Miso	cellaneous	N	onmajor	
		Lunch	Speci	al Revenue	Gov	ernmental	
		Fund		Fund		Funds	
ASSETS							
Cash and cash equivalents	\$	70,894	\$	98,000	\$	168,894	
Receivables		25,224		-		25,224	
Inventories		10,310		-		10,310	
Due from other funds		523				523	
TOTAL ASSETS	\$	106,951	\$	98,000	\$	204,951	
LIABILITIES AND FUND BALANCES							
<u>Liabilities</u> -							
Accrued liabilities	\$	895	\$	438	\$	1,333	
Due to other governments		203		-		203	
Unearned revenue		20,643				20,643	
TOTAL LIABILITIES	\$	21,741	\$	438	\$	22,179	
Fund Balances -							
Nonspendable	\$	10,311	\$	-	\$	10,311	
Restricted		-		97,562		97,562	
Assigned		74,899		_		74,899	
TOTAL FUND BALANCE	\$	85,210	\$	97,562	\$	182,772	
TOTAL LIABILITIES AND							
FUND BALANCES	\$	106,951	\$	98,000	\$	204,951	

ROMULUS CENTRAL SCHOOL DISTRICT, NEW YORK

Combining Statement of Revenues, Expenditures and Changes in Fund Balances Nonmajor Governmental Funds

For The Year Ended June 30, 2024

Special

		Revenue Funds				Total	
		School Miscellaneous		Nonmajor Governmental <u>Funds</u>			
	Lunch <u>Fund</u>		Special Revenue <u>Fund</u>				
REVENUES							
Use of money and property	\$	38	\$	27	\$	65	
Miscellaneous		10,372		91,881		102,253	
State sources		96,087		-		96,087	
Federal sources		269,304		-		269,304	
Sales		26,750		_		26,750	
TOTAL REVENUES	\$	402,551	\$	91,908	\$	494,459	
EXPENDITURES							
Employee benefits	\$	67,763	\$	3,742	\$	71,505	
Cost of sales		208,239		-		208,239	
Other expenses		115,056		38,286		153,342	
TOTAL EXPENDITURES	\$	391,058	\$	42,028	\$	433,086	
EXCESS (DEFICIENCY) OF REVENUES							
OVER EXPENDITURES	\$	11,493	\$	49,880	\$	61,373	
FUND BALANCE, BEGINNING							
OF YEAR		73,717		47,682		121,399	
FUND BALANCE, END OF YEAR	\$	85,210	\$	97,562	\$	182,772	

ROMULUS CENTRAL SCHOOL DISTRICT, NEW YORK

Net Investment in Capital Assets/ Right to Use Assets For The Year Ended June 30, 2024

Capital assets/ Right to use assets, net

\$ 28,433,784

Deduct:

Bond payable \$ 6,175,000

Lease liability 49,841

Unamortized bond premium 250,406

Retainage payable 14,830

6,490,077

Net Investment in Capital Assets/ Right to Use Assets

\$ 21,943,707

ROMULUS CENTRAL SCHOOL DISTRICT, NEW YORK SCHEDULE OF EXPENDITURES OF FEDERAL AWARDS

For The Year Ended June 30, 2024

Grantor / Pass - Through Agency Federal Award Cluster / Program	Assistance Listing <u>Number</u>	Pass-Through Agency <u>Number</u>	Total <u>Expenditures</u>	
U.S. Department of Education:				
Rural Education Achievement Program	84.358A	N/A	\$	12,216
Passed Through NYS Education Department -				
Special Education Cluster IDEA -				
Special Education - Grants to States (IDEA, Part B)	84.027	0032-24-0849	\$	110,704
Special Education - Preschool Grants (IDEA Preschool)	84.173	0033-24-0849		1,236
Special Education - Grants to				
States (IDEA, Part B)-COVID-19	84.027X	5532-22-0849		118
Special Education - Preschool				
Grants (IDEA Preschool)-COVID-19	84.173X	5533-22-0849		108
Total Special Education Cluster IDEA			\$	112,166
Education Stabilization Funds -				
CRRSA - ESSER 2-COVID-19	84.425D	5891-21-2815	\$	37,619
CRRSA - ARP ESSER 3-COVID-19	84.425U	5880-21-2815		779,724
Total Education Stabilization Funds			\$	817,343
Title IIA - Supporting Effective				,
Instruction State Grant	84.367	0147-23-2815		5,715
Title IIA - Supporting Effective				,
Instruction State Grant	84.367	0147-24-2815		15,360
Title IV - Student Support and Enrichment Program	84.424	0204-23-2815		180
Title IV - Student Support and Enrichment Program	84.424	0204-24-2815		9,751
Title I - Grants to Local Educational Agencies	84.010	0021-24-2815		226,927
Total U.S. Department of Education			\$	1,199,658
Federal Communications Commission:				
Passed through Wayne Finger Lakes BOCES -				
Emergency Connectivity	32.009	124968	\$	1,545
Total Federal Communications Commission			\$	1,545
<u>U.S. Department of Agriculture:</u> <u>Passed Through NYS Education Department -</u> <u>Child Nutrition Cluster -</u>				
National School Lunch Program	10.555	560603040000	\$	165,861
National School Lunch Program-Non-Cash				
Assistance (Commodities)	10.555	560603040000		13,334
Supply Chain Assistance - COVID -19	10.555	560603040000		21,680
National Summer Food Service program	10.559	560603040000		7,941
National School Breakfast Program	10.553	560603040000		56,522
Total Child Nutrition Cluster			\$	265,338
Local Food for Schools	10.185	560603040000	•	3,966
Total U.S. Department of Agriculture		-	\$	269,304
TOTAL EXPENDITURES OF FEDERAL AWARDS			\$	1,470,507



Report on Internal Control Over Financial Reporting and on Compliance and Other Matters Based on an Audit of Financial Statements Performed in Accordance With Government Auditing Standards

Independent Auditors' Report

To the Board of Education Romulus Central School District, New York

We have audited, in accordance with auditing standards generally accepted in the United States of America and the standards applicable to financial audits contained in *Government Auditing Standards* issued by the Comptroller General of the United States, the financial statements of the governmental activities, each major fund, and the aggregate remaining fund information of the Romulus Central School District as of and for the year ended June 30, 2024, and the related notes to the financial statements, which collectively comprise the District's basic financial statements, and have issued our report thereon dated October 7, 2024.

Report on Internal Control over Financial Reporting

In planning and performing our audit of the financial statements, we considered the District's internal control over financial reporting (internal control) as a basis for designing procedures that are appropriate in the circumstances for the purpose of expressing our opinions on the financial statements, but not for the purpose of expressing an opinion on the effectiveness of the District's internal control. Accordingly, we do not express an opinion on the effectiveness of the District's internal control.

A *deficiency in internal control* exists when the design or operation of a control does not allow management or employees in the normal course of performing their assigned functions, to prevent, or detect and correct misstatements on a timely basis. A *material weakness* is a deficiency, or a combination of deficiencies, in internal control, such that there is a reasonable possibility that a material misstatement of the entity's financial statements will not be prevented or detected and corrected on a timely basis. A *significant deficiency* is a deficiency, or a combination of deficiencies, in internal control that is less severe than a material weakness, yet important enough to merit attention by those charged with governance.

Our consideration of internal control was for the limited purpose described in the first paragraph of this section and was not designed to identify all deficiencies in internal control that might be material weaknesses or significant deficiencies. Given these limitations, during our audit we did not identify any deficiencies in internal control that we consider to be material weaknesses. However, material weaknesses or significant deficiencies may exist that have not been identified.

Report on Compliance and Other Matters

As part of obtaining reasonable assurance about whether Romulus Central School District's financial statements are free from material misstatement, we performed tests of its compliance with certain provisions of laws, regulations, contracts, and grant agreements, noncompliance with which could have a direct and material effect on the financial statements. However, providing an opinion on compliance with those provisions was not an objective of our audit and, accordingly, we do not express such an opinion. The results of our tests disclosed no instances of noncompliance or other matters that are required to be reported under *Government Auditing Standards*.

Purpose of this Report

The purpose of this report is solely to describe the scope of our testing of internal control and compliance and the results of that testing, and not to provide an opinion on the effectiveness of the District's internal control or on compliance. This report is an integral part of an audit performed in accordance with *Government Auditing Standards* in considering the District's internal control and compliance. Accordingly, this communication is not suitable for any other purpose.

Mongel, Metzger, Barr & Co. LLP

Rochester, New York October 7, 2024

FORM OF OPINION OF BOND COUNSEL

July 23, 2025

Romulus Central School District 5705 Main Street Romulus, New York 14541

Re: Romulus Central School District, Seneca County, New York \$9,600,000 Bond Anticipation Notes, 2025 CUSIP No.:776204

Ladies and Gentlemen:

We have examined a record of proceedings relating to the issuance of \$9,600,000 Bond Anticipation Notes, 2025 (the "Notes") of Romulus Central School District, County of Seneca, State of New York (the "District"). The Notes are dated July 23, 2025 and are being issued pursuant to the Constitution and laws of the State of New York, including the Education Law and Local Finance Law, resolutions of the District and a Certificate of Determination dated on or before July 23, 2025 of the President of the Board of Education relative to the form and terms of the Notes.

In our opinion, the Notes are valid and legally binding general obligations of the District for which the District has validly pledged its faith and credit and, unless paid from other sources, all taxable real property within the District is subject to levy of ad valorem real estate taxes to pay the Notes and interest thereon without limitation of rate or amount. The enforceability of rights or remedies with respect to the Notes may be limited by bankruptcy, insolvency, or other laws affecting creditors' rights or remedies heretofore or hereinafter enacted.

The Internal Revenue Code of 1986, as amended (the "Code"), establishes certain requirements that must be met subsequent to the issuance and delivery of the Notes in order that interest on the Notes be and remain excluded from gross income under Section 103 of the Code. The President of the Board of Education of the District, in executing the Arbitrage and Use of Proceeds Certificate, has certified to the effect that the District will comply with the provisions and procedures set forth therein and that it will do and perform all acts and things necessary or desirable to assure that interest on the Notes is excluded from gross income under Section 103 of the Code. We have examined such Arbitrage and Use of Proceeds Certificate of the District delivered concurrently with the delivery of the Notes, and, in our opinion, such certificate contains provisions and procedures under which such requirements can be met.

In our opinion, interest on the Notes is excluded from gross income for federal income tax purposes under Section 103 of the Code and is excluded from adjusted gross income for purposes of New York State and New York City personal income taxes. Interest on the Notes is not treated as a preference item in calculating the alternative minimum tax under the Code. Interest on the Notes is included in the "adjusted financial statement income" of certain corporations that are subject to the alternative minimum tax under Section 55 of the Code. We express no opinion regarding other tax consequences related to the ownership or disposition of, or the accrual or receipt of interest on, the Notes.

The opinions expressed herein are based on an analysis of existing laws, regulations, rulings and court decisions and cover certain matters not directly addressed by such authorities. Such opinions may be affected by actions taken or omitted or events occurring after the date hereof. We have not undertaken to determine or to inform any person, whether any such actions are taken or omitted or events do occur or any other matters come to our attention after the date hereof. Our engagement with respect to the Notes has concluded with their issuance, and we disclaim any obligation to update this opinion. We have assumed, without undertaking to verify, the accuracy of the factual matters represented, warranted or certified in the documents. Furthermore, we have assumed compliance with all covenants and agreements contained in the Arbitrage and Use of Proceeds Certificate, including without limitation covenants and agreements compliance with which is necessary to assure that future actions, omissions or events will not cause interest on the Notes to be included in gross income for federal income tax purposes or adjusted gross income for purposes of personal income taxes imposed by the State of New York and the City of New York. We call attention to the fact that the rights and obligations under the Notes and the Arbitrage and Use of Proceeds Certificate and their enforceability may be subject to bankruptcy, insolvency, reorganization, arrangement, fraudulent conveyance, moratorium or other laws relating to or affecting creditors' rights, to the application of equitable principles, to the exercise of judicial discretion in appropriate cases and to the limitations on legal remedies against New York municipal corporations such as the School District. We express no opinion with respect to any indemnification, contribution, penalty, choice of law, choice of forum, or waiver provisions contained in the foregoing documents.

The scope of our engagement in relation to the issuance of the Notes has extended solely to the examination of the facts and law incident to rendering the opinions expressed herein. The opinions expressed herein are not intended and should not be construed to express or imply any conclusion that the amount of real property subject to taxation within the boundaries of the School District, together with other legally available sources of revenue, if any, will be sufficient to enable the School District to pay the principal of or interest on the Notes as the same respectively become due and payable. Reference should be made to the Official Statement for factual information, which, in the judgment of the School District would materially affect the ability of the School District to pay such principal and interest. We have not verified the accuracy, completeness or fairness of the factual information contained in the Official Statement and, accordingly, no opinion is expressed by us as to whether the School District, in connection with the sale of the Notes, has made any untrue statement of a material fact, or omitted to state a material fact necessary in order to make any statements made, in light of the circumstances under which they were made, not misleading.

We have examined the first executed Note of each said issue and, in our opinion, the form of said Note and its execution are regular and proper.

Very truly yours,

Trespasz Law Offices, LLP