#### **NEW ISSUE**

#### **BOND ANTICIPATION NOTES**

In the opinion of WJ Marquardt PLLC, Bond Counsel to the District, under existing statutes and court decisions and assuming continuing compliance with certain tax certifications described herein, (i) interest on the Notes is excluded from gross income for federal income tax purposes pursuant to Section 103 of the Internal Revenue Code of 1986, as amended (the "Code"), and (ii) interest on the Notes is not treated as a preference item in calculating the alternative minimum tax under the Code, however, interest on the Notes is included in the "adjusted financial statement income" of certain corporations that are subject to the alternative minimum tax under Section 55 of the Code. In addition, under existing statutes, interest on the Notes is exempt from personal income taxes of New York State and its political subdivisions, including the City of New York. Bond counsel expresses no opinion regarding any other tax consequences related to the ownership or disposition of, or the accrual of interest on the Notes. (See "TAX MATTERS" herein.)

The Notes will be "qualified tax-exempt obligations" under Section 265(b)(3) of the Internal Revenue Code of 1986, as amended.



## \$9,000,000

## BRADFORD CENTRAL SCHOOL DISTRICT

## STEUBEN AND SCHUYLER COUNTIES, NEW YORK

**GENERAL OBLIGATIONS** 

**\$9,000,000 Bond Anticipation Notes, 2025** 

(the "Notes")

Dated: July 24, 2025 Due: June 26, 2026

The Notes are general obligations of the Bradford Central School District, Steuben and Schuyler Counties, New York (the "District"), all the taxable real property within which is subject to the levy of ad valorem taxes to pay the Notes and interest thereon, without limitation as to rate or amount. See "NATURE OF OBLIGATION" and "TAX LEVY LIMITATION LAW" herein.

The Notes are not subject to redemption prior to maturity. At the option of the purchaser(s), the Notes will be issued in (i) registered certificated form registered in the name of the purchaser(s) or (ii) registered book-entry-only form registered to Cede & Co., as the partnership nominee for The Depository Trust Company, Jersey City, New Jersey ("DTC").

If the Notes are issued as registered in the name of the purchaser, principal of and interest on the Notes will be payable in Federal Funds at the office of the School District. The Notes will be issued in denominations of \$5,000 or multiples thereof. A single note certificate will be issued for Notes bearing the same rate of interest in the aggregate principal amount awarded to such purchaser at such interest rate.

Alternatively, the Notes will be registered in the name of Cede & Co. as nominee of The Depository Trust Company ("DTC"), New York, New York, which will act as the securities depository for the Notes. Noteholders will not receive certificates representing their ownership interest in the notes purchased if the purchaser(s) elects to register the Notes. Such Notes will be issued in denominations of \$5,000 or integral multiples thereof, as may be determined by such successful bidder(s). If the Notes are issued as "book-entry-only", payment of the principal of and interest on the Notes to the Beneficial Owner(s) of the Notes will be made by DTC Direct Participants and Indirect Participants in accordance with standing instructions and customary practices, as is now the case with municipal securities held for the accounts of customers registered in the name of the purchaser or registered in "street name". Payment will be the responsibility of such DTC Direct or Indirect Participants and the District, subject to any statutory and regulatory requirements as may be in effect from time to time. See "BOOK-ENTRY-ONLY SYSTEM" herein.

The Notes are offered when, as and if issued and received by the purchaser(s) and subject to the receipt of the approving legal opinion as to the validity of the Notes of WJ Marquardt PLLC, Bond Counsel, Skaneateles, New York. It is anticipated that the Notes will be available for delivery through the facilities of DTC located in Jersey City, New Jersey, or as may be agreed upon on with the purchaser(s), or about July 24, 2025.

ELECTRONIC BIDS for the Notes must be submitted on Fiscal Advisors Auction website ("Fiscal Advisors Auction") accessible via <a href="https://www.FiscalAdvisorsAuction.com">www.FiscalAdvisorsAuction.com</a>, on July 10, 2025 by no later than 11:00 A.M. ET. Bids may also be submitted by facsimile at (315) 930-2354. No other form of electronic bidding services will be accepted. No phone bids will be accepted. Once the bids are communicated electronically via Fiscal Advisors Auction or via facsimile to the District, each bid will constitute an irrevocable offer to purchase the Notes pursuant to the terms provided in the Notice of Sale for the Notes.

July 2, 2025

THE DISTRICT DEEMS THIS OFFICIAL STATEMENT TO BE FINAL FOR PURPOSES OF SECURITIES AND EXCHANGE COMMISSION RULE 15c2-12 (THE "RULE"), EXCEPT FOR CERTAIN INFORMATION THAT HAS BEEN OMITTED HEREFROM IN ACCORDANCE WITH SAID RULE AND THAT WILL BE SUPPLIED WHEN THIS OFFICIAL STATEMENT IS UPDATED FOLLOWING THE SALE OF THE OBLIGATIONS HEREIN DESCRIBED. THIS OFFICIAL STATEMENT WILL BE SO UPDATED UPON REQUEST OF THE SUCCESSFUL BIDDER(S), AS MORE FULLY DESCRIBED IN THE NOTICE OF SALE WITH RESPECT TO THE OBLIGATIONS HEREIN DESCRIBED. THE DISTRICT WILL COVENANT IN AN UNDERTAKING TO PROVIDE NOTICE OF CERTAIN MATERIAL EVENTS AS DEFINED IN THE RULE. SEE "APPENDIX C – MATERIAL EVENT NOTICES" HEREIN.

# BRADFORD CENTRAL SCHOOL DISTRICT STEUBEN AND SCHUYLER COUNTIES, NEW YORK

## **DISTRICT OFFICIALS**

## 2024-2025 BOARD OF EDUCATION

ALEX WATERS
President



THOMAS TORPY JR.
Vice President

MALLORY ELLIOTT ALICIA PALMER DANIEL PETERSON

\* \* \* \* \* \* \* \* \* \* \* \*

JOHN MARSHALL Superintendent of Schools

STEPHANY BARTUSIAK District Clerk

FERRARA FIORENZA PC School District Counsel





No person has been authorized by Bradford Central School District to give any information or to make any representations not contained in this Official Statement, and, if given or made, such information or representations must not be relied upon as having been authorized. This Official Statement does not constitute an offer to sell or solicitation of an offer to buy any of the Notes in any jurisdiction to any person to whom it is unlawful to make such offer or solicitation in such jurisdiction. The information, estimates and expressions of opinion herein are subject to change without notice, and neither the delivery of this Official Statement nor any sale made hereunder shall, under any circumstances, create any implication that there has been no change in the affairs of Bradford Central School District.

## TABLE OF CONTENTS

	<u>Page</u>		Page
NATURE OF OBLIGATION	1	STATUS OF INDEBTEDNESS (cont.)	22
THE NOTES		Capital Project Plans	22
Description of the Notes	2	Cash Flow Borrowings	22
No Optional Redemption		Estimated Overlapping Indebtedness	23
Purpose of Issue		Debt Ratios	23
BOOK-ENTRY-ONLY SYSTEM		CDECLAL DROVICIONS AFFECTING	
Certificated Notes		SPECIAL PROVISIONS AFFECTING	24
THE SCHOOL DISTRICT	5	REMEDIES UPON DEFAULT	24
General Information	5	MARKET AND RISK FACTORS	25
Population	5	m. ** **	•
Five Largest Employers	5	TAX MATTERS	26
Selected Wealth and Income Indicators		LEGAL MATTERS	27
Unemployment Rate Statistics	6		
District Organization		LITIGATION	27
Financial Organization		CONTINUING DISCLOSURE	27
Budgetary Procedures	6	Historical Compliance	
Investment Policy		*	
State Aid	7	MUNICIPAL ADVISOR	27
State Aid Revenues	11	CUSIP IDENTIFICATION NUMBERS	20
District Facilities	11	CUSIP IDENTIFICATION NUMBERS	28
Enrollment Trends	11	RATING	28
Employees	12	AND CONT. AND COM	• 0
Status and Financing of Employee Pension Benefits		MISCELLANEOUS	28
Other Post-Employment Benefits	15	APPENDIX – A	
Other Information	15	GENERAL FUND - Balance Sheets	
Financial Statements	15		
New York State Comptroller Report of Examination	15	APPENDIX – A1	
The State Comptroller's Fiscal Stress Monitoring System	ı 16	GENERAL FUND – Revenues, Expenditures and	
TAX INFORMATION	17	Changes in Fund Balance	
Taxable Assessed Valuations	17	APPENDIX – A2	
Tax Rates Per \$1,000 (Assessed)	17	GENERAL FUND – Revenues, Expenditures and	
Tax Collection Procedure	17	Changes in Fund Balance - Budget and Actual	
Tax Levy and Tax Collection Record	17	Changes in Fund Darance - Dudget and Actual	
Real Property Tax Revenues	18	APPENDIX – B	
Larger Taxpayers 2024 Assessment for 2024-2025		BONDED DEBT SERVICE	
Tax Roll	18	APPENDIX – B1 – B2	
STAR – School Tax Exemption	18	CURRENT BONDS OUTSTANDING	
Additional Tax Information	19	CURRENT BONDS OUTSTANDING	
FAX LEVY LIMITATION LAW		APPENDIX – C	
STATUS OF INDEBTEDNESS	20	MATERIAL EVENT NOTICES	
Constitutional Requirements		ADDINOM	
Statutory Procedure		APPENDIX – D	
Debt Outstanding End of Fiscal Year		AUDITED FINANCIAL STATEMENTS AND	
Details of Outstanding Indebtedness		SUPPLEMENTARY INFORMATION- JUNE 30, 2024	
Debt Statement Summary	22	APPENDIX – E	
Bonded Debt Service	22	FORM OF BOND COUNSEL'S OPINION	
		FORM OF DOME COUNSEL S OF IMON	

## PREPARED WITH THE ASSISTANCE OF



Fiscal Advisors & Marketing, Inc. 250 South Clinton Street, Suite 502 Syracuse, New York 13202 (315) 752-0051 http://www.fiscaladvisors.com

#### **OFFICIAL STATEMENT**

of the

## BRADFORD CENTRAL SCHOOL DISTRICT STEUBEN AND SCHUYLER COUNTIES, NEW YORK

## **Relating To**

## \$9,000,000 Bond Anticipation Notes, 2025

This Official Statement, which includes the cover page and appendices, has been prepared by the Bradford Central School District, Steuben and Schuyler Counties, New York (the "School District" or "District", "Counties", and "State", respectively) in connection with the sale by the District of \$9,000,000 principal amount of Bond Anticipation Notes, 2025 (the "Notes").

The factors affecting the District's financial condition and the Notes are described throughout this Official Statement. Inasmuch as many of these factors, including economic and demographic factors, are complex and may influence the District tax base, revenues, and expenditures, this Official Statement should be read in its entirety, and no one factor should be considered more or less important than any other by reason of its relative position in this Official Statement.

All quotations from and summaries and explanations of provisions of the Constitution and laws of the State and acts and proceedings of the District contained herein do not purport to be complete and are qualified in their entirety by reference to the official compilations thereof, and all references to the Notes and the proceedings of the District relating thereto are qualified in their entirety by reference to the definitive forms of the Notes and such proceedings.

#### NATURE OF OBLIGATION

Each Note when duly issued and paid for will constitute a contract between the District and the holder thereof.

Holders of any series of notes or bonds of the District may bring an action or commence a proceeding in accordance with the civil practice law and rules to enforce the rights of the holders of such series of notes or bonds.

The Notes will be general obligations of the District and will contain a pledge of the faith and credit of the District for the payment of the principal thereof and the interest thereon as required by the Constitution and laws of the State. For the payment of such principal and interest, the District has power and statutory authorization to levy ad valorem taxes on all real property within the District subject to such taxation by the District, without limitation as to rate or amount.

Although the State Legislature is restricted by Article VIII, Section 12 of the State Constitution from imposing limitations on the power to raise taxes to pay "interest on or principal of indebtedness theretofore contracted" prior to the effective date of any such legislation, the New York State Legislature may from time to time impose additional limitations or requirements on the ability to increase a real property tax levy or on the methodology, exclusions or other restrictions of various aspects of real property taxation (as well as on the ability to issue new indebtedness). On June 24, 2011, Chapter 97 of the Laws of 2011 was signed into law by the Governor (the "Tax Levy Limitation Law" or "Chapter 97"). The Tax Levy Limitation Law applies to local governments and school districts in the State (with certain exceptions) and imposes additional procedural requirements on the ability of municipalities and school districts to levy certain year-to-year increases in real property taxes.

Under the Constitution of the State, the District is required to pledge its faith and credit for the payment of the principal of and interest on the Notes and is required to raise real estate taxes, and without specification, other revenues, if such levy is necessary to repay such indebtedness. While the Tax Levy Limitation Law imposes a statutory limitation on the District's power to increase its annual tax levy, with the amount of such increase limited by the formulas set forth in the Tax Levy Limitation Law, it also provides the procedural method to surmount that limitation. See "TAX LEVY LIMITATION LAW" herein.

The Constitutionally-mandated general obligation pledge of municipalities and school districts in New York State has been interpreted by the Court of Appeals, the State's highest court, in *Flushing National Bank v. Municipal Assistance Corporation for the City of New York*, 40 N.Y.2d 731 (1976), as follows:

"A pledge of the city's faith and credit is both a commitment to pay and a commitment of the city's revenue generating powers to produce the funds to pay. Hence, an obligation containing a pledge of the city's "faith and credit" is secured by a promise both to pay and to use in good faith the city's general revenue powers to produce sufficient funds to pay the principal and interest of the obligation as it becomes due. That is why both words, "faith" and "credit" are used and they are not tautological. That is what the words say and this is what the courts have held they mean... So, too,

although the Legislature is given the duty to restrict municipalities in order to prevent abuses in taxation, assessment, and in contracting of indebtedness, it may not constrict the city's power to levy taxes on real estate for the payment of interest on or principal of indebtedness previously contracted... While phrased in permissive language, these provisions, when read together with the requirement of the pledge and faith and credit, express a constitutional imperative: debt obligations must be paid, even if tax limits be exceeded".

In addition, the Court of Appeals in the *Flushing National Bank* (1976) case has held that the payment of debt service on outstanding general obligation bonds and notes takes precedence over fiscal emergencies and the police power of political subdivisions in New York State.

The pledge has generally been understood as a promise to levy property taxes without limitation as to rate or amount to the extent necessary to cover debt service due to language in Article VIII Section 10 of the Constitution, which provides an exclusion for debt service from Constitutional limitations on the amount of a real property tax levy, insuring the availability of the levy of property tax revenues to pay debt service. As the *Flushing National Bank* (1976) Court noted, the term "faith and credit" in its context is "not qualified in any way". Indeed, in *Flushing National Bank v. Municipal Assistance Corp.*, 40 N.Y.2d 1088 (1977) the Court of Appeals described the pledge as a direct constitutional mandate. In *Quirk v. Municipal Assistance Corp.*, 41 N.Y.2d 644 (1977), the Court of Appeals stated that, while holders of general obligation debt did not have a right to particular revenues such as sales tax, "with respect to traditional real estate tax levies, the bondholders are constitutionally protected against an attempt by the State to deprive the city of those revenues to meet its obligations." According to the Court in *Quirk*, the State Constitution "requires the city to raise real estate taxes, and without specification other revenues, if such a levy be necessary to repay indebtedness."

In addition, the Constitution of the State requires that every county, city, town, village, and school district in the State provide annually by appropriation for the payment of all interest and principal on its serial bonds and certain other obligations, and that, if at any time the respective appropriating authorities shall fail to make such appropriation, a sufficient sum shall be set apart from the first revenues thereafter received and shall be applied to such purposes. In the event that an appropriating authority were to make an appropriation for debt service and then decline to expend it for that purpose, this provision would not apply. However, the Constitution of the State does also provide that the fiscal officer of any county, city, town, village, or school district may be required to set apart and apply such first revenues at the suit of any holder of any such obligations.

In *Quirk v. Municipal Assistance Corp.*, the Court of Appeals described this as a "first lien" on revenues, but one that does not give holders a right to any particular revenues. It should thus be noted that the pledge of the faith and credit of a political subdivision in New York State is a pledge of an issuer of a general obligation bond or note to use its general revenue powers, including, but not limited to, its property tax levy to pay debt service on such obligations, but that such pledge may not be interpreted by a court of competent jurisdiction to include a constitutional or statutory lien upon any particular revenues.

While the courts in New York State have historically been protective of the rights of holders of general obligation debt of political subdivisions, it is not possible to predict what a future court might hold.

#### THE NOTES

#### **Description of the Notes**

The Notes are general obligations of the District, and will contain a pledge of its faith and credit for the payment of the principal of and interest on the Notes as required by the Constitution and laws of the State of New York (State Constitution, Art. VIII, Section 2; Local Finance Law, Section 100.00). All the taxable real property within the District is subject to the levy of ad valorem taxes to pay the Notes and interest thereon, without limitation as to rate or amount. See "NATURE OF OBLIGATION" hereunder and "TAX LEVY LIMITATION LAW" herein.

The Notes are to be dated July 24, 2025 and will mature, without option of prior redemption, on June 26, 2026. Interest will be calculated on a 30-day month and 360-day year basis, payable at maturity.

The Notes will be issued in either (i) the name of the purchaser(s), as may be determined by the successful bidder(s) with principal and interest payable in Federal Funds at such bank(s) or trust company(ies) located and authorized to do business in the State as may be selected by such successful bidder(s); or (ii) at the option of the purchaser(s), registered in the name of Cede & Co. as nominee of The Depository Trust Company, New York, New York ("DTC") which will act as the securities depository for the Notes. See "BOOK-ENTRY-ONLY SYSTEM" herein.

#### **No Optional Redemption**

The Notes are not subject to redemption prior to maturity.

#### **Purpose of Issue**

The Notes are being issued pursuant to the Constitution and statutes of the State of New York, including among others, the Education Law and the Local Finance Law and a bond resolution adopted by the Board of Education on January 16, 2024 and a proposition approved by the qualified voters on December 19, 2023 authorizing the issuance of \$13,100,000 serial bonds and notes, and the expenditure of \$1,500,000 capital reserve monies to finance the reconstruction and renovations of various School District buildings and facilities.

The Notes are being issued to provide new money as the first borrowing for the aforementioned project.

#### **BOOK-ENTRY-ONLY SYSTEM**

The Depository Trust Company ("DTC"), New York, NY, will act as securities depository for the Notes, if so requested. The Notes will be issued as fully-registered securities registered in the name of Cede & Co. (DTC's partnership nominee) or such other name as may be requested by an authorized representative of DTC. One fully-registered note certificate will be issued for each note bearing the same rate of interest and CUSIP number and will be deposited with DTC.

DTC is a limited-purpose trust company organized under the New York Banking Law, a "banking organization" within the meaning of the New York Banking Law, a member of the Federal Reserve System, a "clearing corporation" within the meaning of the New York Uniform Commercial Code, and a "clearing agency" registered pursuant to the provisions of Section 17A of the Securities Exchange Act of 1934. DTC holds and provides asset servicing for over 3.5 million issues of U.S. and non-U.S. equity issues, corporate and municipal debt issues, and money market instruments from over 100 countries that DTC's participants ("Direct Participants") deposit with DTC. DTC also facilitates the post-trade settlement among Direct Participants of sales and other securities transactions in deposited securities, through electronic computerized book-entry transfers and pledges between Direct Participants' accounts. This eliminates the need for physical movement of securities certificates. Direct Participants include both U.S. and non-U.S. securities brokers and dealers, banks, trust companies, clearing corporations, and certain other organizations. DTC is a wholly-owned subsidiary of The Depository Trust & Clearing Corporation ("DTCC"). DTCC is the holding company for DTC, and Fixed Income Clearing Corporation, all of which are registered clearing agencies. DTCC is owned by the users of its regulated subsidiaries. Access to the DTC system is also available to others such as both U.S. and non-U.S. securities brokers and dealers, banks, trust companies, and clearing corporations that clear through or maintain a custodial relationship with a Direct Participant, either directly or indirectly ("Indirect Participants"). The DTC Rules applicable to its Participants are on file with the Securities and Exchange Commission. More information about DTC can be found at <a href="https://www.dtcc.com">www.dtcc.com</a> and <a href="https://www.dtcc.com">www.dtc.com</a> and <a href="https://www.dtcc.com">www.dtc.com</a> and <a href="https://www.dtcc.com">w

Purchases of Notes under the DTC system must be made by or through Direct Participants, which will receive a credit for the Notes on DTC's records. The ownership interest of each actual purchaser of each Note ("Beneficial Owner") is in turn to be recorded on the Direct and Indirect Participants' records. Beneficial Owners will not receive written confirmation from DTC of their purchase. Beneficial Owners are, however, expected to receive written confirmations providing details of the transaction, as well as periodic statements of their holdings, from the Direct or Indirect Participant through which the Beneficial Owner entered into the transaction. Transfers of ownership interests in the Notes are to be accomplished by entries made on the books of Direct and Indirect Participants acting on behalf of Beneficial Owners. Beneficial Owners will not receive certificates representing their ownership interests in Notes, except in the event that use of the book-entry system for the Notes is discontinued.

To facilitate subsequent transfers, all Notes deposited by Direct Participants with DTC are registered in the name of DTC's partnership nominee, Cede & Co., or such other name as may be requested by an authorized representative of DTC. The deposit of Notes with DTC and their registration in the name of Cede & Co. or such other DTC nominee do not effect any change in beneficial ownership. DTC has no knowledge of the actual Beneficial Owners of the Notes; DTC's records reflect only the identity of the Direct Participants to whose accounts such Notes are credited, which may or may not be the Beneficial Owners. The Direct and Indirect Participants will remain responsible for keeping account of their holdings on behalf of their customers.

Conveyance of notices and other communications by DTC to Direct Participants, by Direct Participants to Indirect Participants, and by Direct Participants and Indirect Participants to Beneficial Owners will be governed by arrangements among them, subject to any statutory or regulatory requirements as may be in effect from time to time. Beneficial Owners of Notes may wish to take certain steps to augment the transmission to them of notices of significant events with respect to the Notes, such as redemptions, tenders, defaults, and proposed amendments to the Note documents. For example, Beneficial Owners of Notes may wish to ascertain that the nominee holding the Notes for their benefit has agreed to obtain and transmit notices to Beneficial Owners. In the alternative, Beneficial Owners may wish to provide their names and addresses to the registrar and request that copies of notices be provided directly to them.

Payments on the Notes will be made to Cede & Co., or such other nominee as may be requested by an authorized representative of DTC. DTC's practice is to credit Direct Participants' accounts upon DTC's receipt of funds and corresponding detail information from the District on payable date in accordance with their respective holdings shown on DTC's records. Payments by Participants to Beneficial Owners will be governed by standing instructions and customary practices, as is the case with securities held for the accounts

of customers in bearer form or registered in "street name," and will be the responsibility of such Participant and not of DTC nor its nominee or the District, subject to any statutory or regulatory requirements as may be in effect from time to time. Payment of principal and interest to Cede & Co. (or such other nominee as may be requested by an authorized representative of DTC) is the responsibility of the District, disbursement of such payments to Direct Participants will be the responsibility of DTC, and disbursement of such payments to the Beneficial Owners will be the responsibility of Direct and Indirect Participants.

DTC may discontinue providing its services as depository with respect to the Notes at any time by giving reasonable notice to the District. Under such circumstances, in the event that a successor depository is not obtained, note certificates are required to be printed and delivered.

The District may decide to discontinue use of the system of book-entry transfers through DTC (or a successor securities depository). In that event, note certificates will be printed and delivered.

The information in this section concerning DTC and DTC's book-entry system has been obtained from sources that the District believes to be reliable, but the District takes no responsibility for the accuracy thereof.

Source: The Depository Trust Company.

THE DISTRICT CANNOT AND DOES NOT GIVE ANY ASSURANCES THAT DTC, DIRECT PARTICIPANTS OR INDIRECT PARTICIPANTS OF DTC WILL DISTRIBUTE TO THE BENEFICIAL OWNERS OF THE NOTES (1) PAYMENTS OF PRINCIPAL OF OR INTEREST ON THE NOTES; (2) CONFIRMATIONS OF THEIR OWNERSHIP INTERESTS IN THE NOTES; OR (3) OTHER NOTICES SENT TO DTC OR CEDE & CO., ITS PARTNERSHIP NOMINEE, AS THE REGISTERED OWNER OF THE NOTES, OR THAT THEY WILL DO SO ON A TIMELY BASIS, OR THAT DTC, DIRECT PARTICIPANTS OR INDIRECT PARTICIPANTS WILL SERVE AND ACT IN THE MANNER DESCRIBED IN THIS OFFICIAL STATEMENT.

THE DISTRICT WILL NOT HAVE ANY RESPONSIBILITY OR OBLIGATIONS TO DTC, THE DIRECT PARTICIPANTS, THE INDIRECT PARTICIPANTS OF DTC OR THE BENEFICIAL OWNERS WITH RESPECT TO (1) THE ACCURACY OF ANY RECORDS MAINTAINED BY DTC OR ANY DIRECT PARTICIPANTS OR INDIRECT PARTICIPANTS OF DTC; (2) THE PAYMENT BY DTC OR ANY DIRECT PARTICIPANTS OR INDIRECT PARTICIPANTS OF DTC OF ANY AMOUNT DUE TO ANY BENEFICIAL OWNER IN RESPECT OF THE PRINCIPAL AMOUNT OF OR INTEREST ON THE NOTES; (3) THE DELIVERY BY DTC OR ANY DIRECT PARTICIPANTS OR INDIRECT PARTICIPANTS OF DTC OF ANY NOTICE TO ANY BENEFICIAL OWNER; OR (4) ANY CONSENT GIVEN OR OTHER ACTION TAKEN BY DTC AS THE REGISTERED HOLDER OF THE NOTES.

THE INFORMATION CONTAINED HEREIN CONCERNING DTC AND ITS BOOK-ENTRY SYSTEM HAS BEEN OBTAINED FROM DTC AND THE DISTRICT MAKES NO REPRESENTATION AS TO THE COMPLETENESS OR THE ACCURACY OF SUCH INFORMATION OR AS TO THE ABSENCE OF MATERIAL ADVERSE CHANGES IN SUCH INFORMATION SUBSEQUENT TO THE DATE HEREOF.

#### **Certificated Notes**

If the book-entry form is initially chosen by the purchaser(s) of the Notes, DTC may discontinue providing its services with respect to the Notes at any time by giving notice to the District and discharging its responsibilities with respect thereto under applicable law, or the District may terminate its participation in the system of book-entry-only system transfers through DTC at any time. In the event that such book-entry-only system is utilized by a purchaser(s) of the Notes upon issuance and later discontinued, the following provisions will apply:

The Notes will be issued in registered form in denominations of \$5,000 or integral multiples thereof. Principal of and interest on the Notes will be payable at a principal corporate trust office of a bank or trust company located and authorized to do business in the State of New York to be named as fiscal agent by the District. The Notes will remain not subject to redemption prior to their stated final maturity date.

THE REMAINDER OF THIS PAGE IS LEFT INTENTIONALLY BLANK

#### THE SCHOOL DISTRICT

#### **General Information**

The Bradford Central School District is located in the Towns of Bath, Bradford, Orange, Tyrone, Wayne and Urbana located within Steuben and Schuyler Counties covering approximately 58 square miles. The population of the District is approximately 1,743.

The District is rural and a majority of the residents are employed in factories located in neighboring towns outside of the District. Major employers in the area include Corning Incorporated and Dresser-Rand.

Major highways serving the School District include State Highway 226, which connects the District with, the "Southern Tier Expressway" providing easy access to Corning and Elmira. Bus and rail service are available in Corning, while air transportation is available at the Elmira-Corning Regional Airport and the Corning-Painted Post Airport for business aircraft.

The area is noted for its outdoor recreational opportunities, including hunting, fishing, camping, and boating. Major shopping areas are within a 40 minute drive in the greater Corning-Elmira area. The district is approximately a 20 minute drive away from the one of the State's largest tourist attractions – the Corning Museum of Glass.

The District provides public education for grades Pre-K to 12. Opportunities for higher education are available at nearby Cornell University, Ithaca College, Elmira College, State University of New York at Binghamton, Keuka College, SUNY Alfred, Corning Community College and Alfred University are also within close proximity.

Source: District officials.

## Population

The current estimated population of the District is 1,712. (Source: 2023 U.S. Census Bureau estimate)

## **Five Largest Employers**

The following are the five larger employers located within or in close proximity to the District.

Name	<u>Type</u>	Estimated # Employees
Corning, Inc.	Manufacturing	5,350
Steuben County – Bath	Government	950
VA Medical Center – Bath	Healthcare	741
Corning-Painted Post School District	Education	740
Dresser Rand – Painted Post	Manufacturing	700

#### **Selected Wealth and Income Indicators**

Per capita income statistics are not available for the District as such. The smallest areas for which such statistics are available, which includes the District, are the Towns and the Counties listed below. The figures set below with respect to such Towns and Counties is included for information only. It should not be inferred from the inclusion of such data in the Official Statement that the Towns or the Counties are necessarily representative of the District, or vice versa.

	<u>P</u>	er Capita Incom	<u>ie</u>	Med	dian Family Inco	<u>ome</u>
	2006-2010	2016-2020	2019-2023	2006-2010	<u>2016-2020</u>	<u>2019-2023</u>
Towns of:						
Bath	\$ 22,551	\$ 26,740	\$ 30,388	\$ 51,739	\$ 58,434	\$ 69,821
Bradford	18,521	25,085	32,610	50,625	65,455	76,250
Orange	18,366	26,394	31,604	60,179	62,917	77,083
Tyrone	18,111	24,448	31,308	47,697	68,611	92,823
Urbana	26,728	37,298	45,235	58,417	64,609	103,750
Wayne	32,676	42,624	51,107	63,529	75,000	102,083
Counties of:						
Steuben	23,279	30,844	36,754	52,867	68,744	86,598
Schuyler	22,123	28,844	36,356	54,322	69,650	84,851
State of:						
New York	30,948	40,898	49,520	67,405	87,270	105,060

Note: 2020-2024 American Community Survey estimates are not available as of the date of this Official Statement.

Source: U.S. Census Bureau, 2000 census, 2006-2010 and 2019-2023 American Community Survey data.

#### **Unemployment Rate Statistics**

Unemployment statistics are not available for the District as such. The smallest area for which such statistics are available (which includes the District) are the Counties of Monroe and Wayne. The information set forth below with respect to the Counties and the State of New York is included for informational purposes only. It should not be implied from the inclusion of such data in this Official Statement that the Counties or the State, are necessarily representative of the District, or vice versa.

				Anı	nual Aver	age				
	2017	201	8	2019	2020		2021	<u>2022</u>	2023	<u>2024</u>
Steuben County	5.7%	4.99	<b>6</b>	4.4%	7.9%		5.0%	3.7%	4.0%	3.9%
Schuyler County	5.8%	5.19	<b>6</b>	4.5%	8.3%		4.9%	3.8%	3.9%	4.1%
New York State	4.7%	4.19	<b>6</b>	3.8%	9.9%		7.0%	4.3%	4.1%	4.3%
				2025 N	Aonthly F	<u>'igures</u>				
	<u>Jan</u>	<u>Feb</u>	<u>Mar</u>	<u>Apr</u>	<u>May</u>	<u>Jun</u>	<u>Jul</u>			
Steuben County	5.0%	5.2%	4.5%	3.2%	2.9%	N/A	N/A			
Schuyler County	6.1%	6.6%	5.4%	3.7%	2.9%	N/A	N/A			
New York State	4.6%	4.3%	4.1%	3.7%	3.5%	N/A	N/A			

Note: Unemployment rates for June and July 2025 are unavailable as of the date of this Official Statement

Source: Department of Labor, State of New York. (Note: Figures not seasonally adjusted).

#### **District Organization**

Subject to the provisions of the State Constitution, the District operates pursuant to the Education Law, the Local Finance Law, other laws generally applicable to the District, and any special laws applicable to the District. Under such laws, there is no authority for the District to have a charter or adopt local laws.

The legislative power of the District is vested in the Board of Education (the "Board"). Under current law, an election is held within the District boundaries on the third Tuesday of May each year to elect members of the Board. Board members are generally elected for a term of five years.

In early July of each year, the Board meets for the purposes of reorganization. At that time, the Board elects a President and Vice President, District Clerk, District Treasurer and School Business Administrator.

The major administrative officers of the District, whose duty it is to implement the policies of the Board and who are appointed by the Board, include the Superintendent of Schools, the School Business Administrator, District Clerk and the District Treasurer.

#### **Financial Organization**

Pursuant to the Local Finance Law, the President of the Board is the chief fiscal officer of the District. However, certain of the financial functions of the District are the responsibility of the Superintendent of Schools, the School Business Administrator and the District Treasurer.

## **Budgetary Procedures**

Pursuant to the Education Law, the Board of Education annually prepares or causes to be prepared, a budget for the ensuing fiscal year. A public hearing on such budget is held not less than seven days and not more than fourteen days prior to the vote. The Board of Education causes notice of such public hearing to be published four times beginning seven weeks prior to the vote. After the public hearing, but not less than six days prior to the budget vote, the District must mail a school budget notice to all qualified voters which contains the total budget amount, the dollar and percentage increase or decrease in the proposed budget (or contingency budget) as compared to the current budget, the percentage increase or decrease in the consumer price index, the estimated property tax levy, the basic STAR exemption impact and the date, time and place of the vote.

After the budget hearing and subsequent notice, a referendum upon the question of the adoption of the budget is held on the third Tuesday in May each year. All qualified District residents are eligible to participate.

Pursuant to Chapter 97 of the Laws of 2011 ("Chapter 97"), beginning with the 2012 – 2013 fiscal year, if the proposed budget requires a tax levy increase that does not exceed the lesser of 2% or the rate of inflation (the "School District Tax Cap"), then a majority vote is required for approval. If the proposed budget requires a tax levy that exceeds the School District Tax Cap, the budget proposition must include special language and a 60% vote is required for approval. Any separate proposition that would cause the School District to exceed the School District Tax Cap must receive at least 60% voter approval.

If the proposed budget is not approved by the required margin, the Board of Education may resubmit the original budget or a revised budget to the voters, or adopt a contingency budget (which would provide for ordinary contingent expenses, including debt service) that levies a tax levy no greater than that of the prior fiscal year (i.e. a 0% increase in the tax levy).

If the resubmitted and/or revised budget is not approved by the required margin, the Board of Education must adopt a budget that requires a tax levy no greater than that of the prior fiscal year (i.e. a 0% increase in the tax levy). For a complete discussion of Chapter 97, see "TAX LEVY LIMITATION LAW" herein.

#### Recent Budget Vote Results

The budget for the 2024-25 fiscal year was approved by the qualified voters on May 21, 2024 with a vote of 126 to 37. The adopted budget for the 2024-25 fiscal year called for a tax levy increase of 4.50%, which was less than the District's maximum allowable tax levy increase of 5.62% for the 2024-25 fiscal year.

The budget for the 2025-26 fiscal year was approved on by the qualified voters on May 20, 2025 by a vote of 97 to 54. The District's adopted budget for 2025-26 remained within the Tax Cap imposed by Chapter 97 of the Laws of 2011. The budget called for a total tax levy increase of 5.85%, which was equal to the District's tax levy limit of 5.85%.

## **Investment Policy**

Pursuant to State law, including Sections 10 and 11 of the General Municipal Law (the "GML"), the District is generally permitted to deposit moneys in banks and trust companies located and authorized to do business in the State. All such deposits, including special time deposit accounts and certificates of deposit, in excess of the amount insured under the Federal Deposit Insurance Act, are required to be secured in accordance with the provisions of and subject to the limitations of Section 10 of the GML.

The District may also temporarily invest moneys in: (1) obligations of the United States of America; (2) obligations guaranteed by agencies of the United States of America where the payment of principal and interest are guaranteed by the United States of America; (3) obligations of the State of New York; (4) with the approval of the New York State Comptroller, in tax anticipation notes or revenue anticipation notes issued by any municipality, school district, or district corporation, other than those issued by the District; (5) certificates of participation issued by political subdivisions of the State pursuant to Section 109-b(10) of the GML; (6) obligations of a New York public benefit corporation which are made lawful investments for municipalities pursuant to the enabling statute of such public benefit corporation; or (7) in the case of moneys held in certain reserve funds established by the District pursuant to law, in obligations of the District.

All of the foregoing instruments and investments are required to be payable or redeemable at the option of the owner within such times as the proceeds will be needed to meet expenditures for purposes for which the moneys were provided and, in the case of instruments and investments purchased with the proceeds of bonds or notes, shall be payable or redeemable in any event, at the option of the owner, within two years of the date of purchase. Unless registered or inscribed in the name of the District, such instruments and investments must be purchased through, delivered to and held in custody of a bank or trust company in the State pursuant to a written custodial agreement as provided in Section 10 of the GML.

The Board of Education had adopted an investment policy and such policy conforms to applicable laws of the State governing the deposit and investment of public moneys. All deposits and investments of the District are made in accordance with such policy.

#### **State Aid**

The District receives financial assistance from the State. In its budget for the 2025-2026 fiscal year, approximately 66.56% of the revenues of the District are estimated to be received in the form of State aid. If the State should not adopt its budget in a timely manner in any year municipalities and school districts in the State, including the District, may be affected by a delay in the payment of State aid.

The State is not constitutionally obligated to maintain or continue State aid to the District. No assurance can be given that present State aid levels will be maintained in the future. State budgetary restrictions which could eliminate or substantially reduce State aid could have a material adverse effect upon the District, requiring either a counterbalancing increase in revenues from other sources to the extent available, or a curtailment of expenditures (See also "MARKET AND RISK FACTORS").

There can be no assurance that the State appropriation for building aid and other State aid to school districts will be continued in future years, either pursuant to existing formulas or in any form whatsoever. State aid, including building aid appropriated and apportioned to the School District, can be paid only if the State has such monies available therefor. The availability of such monies and the timeliness of such payment could be affected by a delay in the adoption of the State budget or their elimination therefrom.

There can be no assurance that the State's financial position will not change materially and adversely from current projections. If this were to occur, the State would be required to take additional gap-closing actions. Such actions may include, but are not limited to: reductions in State agency operations; delays or reductions in payments to local governments or other recipients of State aid including school districts in the State. Reductions in the payment of State aid could adversely affect the financial condition of school districts in the State.

The amount of State aid to school districts can vary from year to year and is dependent in part upon the financial condition of the State. During the 2011 to 2019 fiscal years of the State, State aid to school districts was paid in a timely manner; however, during the State's 2010 and 2020 fiscal years, State budgetary restrictions resulted in delayed payments of State aid to school districts in the State. In addition, the availability of State aid and the timeliness of payment of State aid to school districts could be affected by a delay in the adoption of the State budget, which is due at the start of the State's fiscal year of April 1. With the exception of the State's fiscal year 2025-26 Enacted Budget (which was adopted on May 9, 2025, twenty-eight (28) days after the April 1 deadline, the State's fiscal year 2024-25 Enacted Budget (which was adopted on April 22, 2024, twenty-one (21) days after the April 1 deadline) and the State's fiscal year 2023-24 Enacted Budget (which was adopted on May 2, 2023, thirty-one (31) days after the April 1 deadline), the State's budget has been adopted by April 1 or shortly thereafter for over ten (10) years. No assurance can be given that the State will not experience delays in the adoption of the budget in future fiscal years. Significant delays in the adoption of school districts in the State which could adversely affect the financial condition of school districts in the State.

Should the District fail to receive State aid expected from the State in the amounts and at the times expected, occasioned by a delay in the payment of such monies or by a mid-year reduction in State aid, the District is authorized by the Local Finance Law to provide operating funds by borrowing in anticipation of the receipt of uncollected State aid.

#### Federal aid received by the State

The State receives a substantial amount of Federal aid for health care, education, transportation and other governmental purposes, as well as Federal funding to respond to, and recover from, severe weather events and other disasters. Many of the policies that drive this Federal aid may be subject to change under the Federal administration and Congress. Current Federal aid projections, and the assumptions on which they rely, are subject to revision in the future as a result of changes in federal policy, the general condition of the global and national economies and other circumstances.

Reductions in Federal funding levels could have a materially adverse impact on the State budget. In addition to the potential fiscal impact of policies that may be proposed and adopted by the new administration and Congress, the State budget may be adversely affected by other actions taken by the Federal government, including audits, disallowances, and changes to Federal participation rates or other Medicaid rules.

President Trump signed an executive order that directs the Secretary of Education to take all necessary steps to facilitate the closure of the U.S. Department of Education. The executive order aims to minimize the federal role in education but stops short of completely closing the Department as this would require 60 votes in the U.S. Senate. President Trump also indicated his preference that critical functions, like distributing Individuals with Disabilities Education Act funding, would be the responsibility of other federal agencies. The impact that the executive order will have on the State and school districts in the State is unknown at this time.

#### Building Aid

A portion of the District's State aid consists of building aid which is related to outstanding indebtedness for capital project purposes. In order to receive building aid, the District must have building plans and specifications approved by the Facilities Planning Unit of the State Education Department. A maximum construction and incidental cost allowance is computed for each building project that takes into account a pupil construction cost allowance and assigned pupil capacity. For each project financed with debt obligations, a bond percentage is computed. The bond percentage is derived from the ratio of total approved cost allowances to the total principal borrowed. Approved cost allowances are estimated until a project final cost report is completed.

Building Aid is paid over fifteen years for reconstruction work, twenty years for building additions, or thirty years for new building construction. Building Aid for a specific building project is eligible to begin eighteen months after State Commissioner of Education approval date, for that project, and is paid over the previously described timeframe, assuming all necessary building aid forms are filed with the State in a timely manner. The building aid received is equal to the assumed debt service for that project, which factors in the bond percent, times the building aid ratio that is assigned to the District, and amortized over the predefined timeframe. The building aid ratio is calculated based on a formula that involves the full valuation per pupil in the District compared to a State-wide average.

Pursuant to the provisions of Chapter 760 of the Laws of 1963, the District is eligible to receive a Building Aid Estimate from the New York State Department of Education. Since the gross indebtedness of the District is within the debt limit, the District is not required to apply for a Building Aid Estimate. Based on 2025-2026 preliminary building aid ratios, the District expects to receive State building aid of approximately 90.1% of debt service on State Education Department approved expenditures from July 1, 2004 to the present.

The State building aid ratio is calculated each year based upon a formula which reflects Resident Weighted Average Daily Attendance (RWADA) and the full value per pupil compared with the State average. Consequently, the estimated aid will vary over the life of each issue. State building aid is further dependent upon the continued apportionment of funds by the State Legislature.

State aid history

School district fiscal year (2021-2022): The State's 2021-22 Budget included \$29.5 billion in state aid to school districts, and significantly increased funding for schools and local governments, including a \$1.4 billion increase in Foundation Aid and a three-year phase-in of the full restoration to school districts of Foundation Aid that was initially promised in 2007. Additionally, the budget included the use of \$13 billion of federal funds for emergency relief, along with the Governor's Emergency Education Relief, which included, in part, the allocation of \$629 million to school districts as targeted grants in an effort to address learning loss as a result of the loss of enrichment and after-school activities. In addition, \$105 million of federal funds were allocated to expand full-day kindergarten programs. Under the budget, school districts were reimbursed for the cost of delivering school meals and instructional materials in connection with COVID-19-related school closures in spring 2020, along with the costs of keeping transportation employees and contractors on stand-by during the short-term school closures prior to the announcement of the closure of schools for the remainder of the 2019-20 year. Under the budget, local governments also received full restoration of proposed cuts to Aid and Incentives for Municipalities (AIM) funding, and full restoration of \$10.3 million in proposed Video Lottery Terminal (VLT) aid cuts, where applicable.

School district fiscal year (2022-2023): The State's 2022-23 Budget provided \$31.5 billion in State funding to school districts for the 2022-23 school year. This represented an increase of \$2.1 billion or 7.2 percent compared to the 2021-22 school year, and included a \$1.5 billion or 7.7 percent Foundation Aid increase. The State's 2022-23 Budget also programed \$14 billion of federal Elementary and Secondary School Emergency Relief and Governor's Emergency Education Relief funds to public schools. This funding, available for use over multiple years, is designed to assist schools to reopen for in-person instruction, address learning loss, and respond to students' academic, social, and emotional needs due to the disruptions of the COVID-19 pandemic. The State's 2022-23 Budget allocated \$100 million over two years for a new State matching fund for school districts with the highest needs to support efforts to address student well-being and learning loss. In addition, the State's 2022-23 Budget increased federal funds by \$125 million to expand access to full-day prekindergarten programs for four-year-old children in school districts statewide in the 2022-23 school year.

School district fiscal year (2023-2024): The State's 2023-24 Budget included \$34.5 billion for school aid, an increase of \$3.1 billion or 10%. The States 2023-24 Budget also provided a \$2.6 billion increase in Foundation Aid, fully funding the program for the first time in history. The State's 2023-24 Budget provided \$134 million to increase access to free school meals. An additional \$20 million in grant funding established new Early College High School and Pathways in Technology Early College High School Programs. An investment of \$10 million over two years in competitive funding for school districts, boards of cooperative educational services, and community colleges was made to promote job readiness. An additional \$150 million was used to expand high-quality full-day prekindergarten, resulting in universal prekindergarten to be phased into 95% of the State.

School district fiscal year (2024-2025): The State's 2024-25 Budget provided \$35.9 billion in State funding to school districts for the 2024-25 school year, the highest level of State aid ever. This represented an increase of \$1.3 billion compared to the 2023-24 school year and included a \$934 million or 3.89 percent Foundation Aid increase. The State's 2024-25 Budget maintained the "save harmless" provision, which currently ensures a school district receives at least the same amount of Foundation Aid as it received in the prior year. The State's 2024-25 Budget also authorized a comprehensive study by the Rockefeller Institute and the State Department of Education to develop a modernized school funding formula.

School district fiscal year (2025-2026): The State's 2025-26 Budget includes approximately \$37 billion in State funding to school districts for the 2025-2026 school year, an estimated year-to-year funding increase of \$1.7 billion. The State's 2025-26 Budget provides an estimated \$26.3 billion in Foundation Aid, a year over year increase of \$1.42 billion and includes a 2% minimum increase in Foundation Aid to all school districts. The State's 2025-26 Budget also makes a number of alterations to the Foundation Aid formula to more accurately reflect low-income student populations and provide additional aid to low-wealth school districts.

Provisions in the State's 2025-26 Enacted Budget grant the State Budget Director the authority to withhold all or some of the amounts appropriated therein, including amounts that are to be paid on specific dates prescribed in law or regulation (such as State Aid) if, on a cash basis of accounting, a "general fund imbalance" has or is expected to occur in fiscal year 2025-26. Specifically, the State's 2025-26 Enacted Budget provides that a "general fund imbalance" has occurred, and the State Budget Director's powers are activated, if any State fiscal year 2025-26 quarterly financial plan update required by Subdivision 4 of Section 23 of the New York State Finance Law reflects, or if at any point during the final quarter of State fiscal year 2025-26 the State Budget Director projects, that estimated general fund receipts and/or estimated general fund disbursements have or will vary from the estimates included in the State's 2025-26

Enacted Budget financial plan required by sections 22 and 23 of the New York State Finance Law results in a cumulative budget imbalance of \$2 billion or more. Any significant reductions or delays in the payment of State aid could adversely affect the financial condition of school districts in the State.

#### State Aid Litigation

In January 2001, the State Supreme Court issued a decision in <u>Campaign for Fiscal Equity v. New York</u> mandating that the system of apportionment of State aid to school districts within the State be restructured by the Governor and the State Legislature. On June 25, 2002, the Appellate Division of the State Supreme Court reversed that decision. On June 26, 2003, the State Court of Appeals, the highest court in the State, reversed the Appellate Division, holding that the State must, by July 30, 2004, ascertain the actual cost of providing a sound basic education, enact reforms to the system of school funding and ensure a system of accountability for such reforms. The Court of Appeals further modified the decision of the Appellate Division by deciding against a Statewide remedy and instead limited its ruling solely to the New York City school system.

After further litigation, on appeal in 2006, the Court of Appeals held that \$1.93 billion of additional funds for the New York City schools – as initially proposed by the Governor and presented to the Legislature as an amount sufficient to provide a sound basic education – was reasonably determined. State legislative reforms in the wake of The Campaign for Fiscal Equity decision included increased accountability for expenditure of State funds and collapsing over 30 categories of school aid for school districts in the State into one classroom operating formula referred to as foundation aid. The stated purpose of foundation aid is to prioritize funding distribution based upon student need. As a result of the Court of Appeals ruling schools were to receive \$5.5 billion increase in foundation aid over a four fiscal year phase-in covering 2007 to 2011.

A case related to the Campaign for Fiscal Equity, Inc. v. State of New York was heard on appeal on May 30, 2017 in New Yorkers for Students' Educational Rights v. State of New York ("NYSER") and a consolidated case on the right to a sound basic education. The NYSER lawsuit asserts that the State has failed to comply with the original decision in the Court of Appeals in the CFE case, and asks the Court of Appeals to require the State to develop new methodologies, formulas and mechanisms for determining State aid, to fully fund the foundation aid formula, to eliminate the supermajority requirement for voter approval of budgets which increase school district property tax levies above the property tax cap limitation, and related matters. On June 27, 2017, the Court of Appeals held that the plaintiffs causes of action were properly dismissed by the earlier Appellate Division decision except insofar as two causes of action regarding accountability mechanisms and sufficient State funding for a "sound basic education" as applicable solely to the school districts in New York City and Syracuse. The Court emphasized its previous ruling in the CFE case that absent "gross education inadequacies", claims regarding state funding for a "sound basic education" must be made on a district-by-district basis based on the specific facts therein. On October 14, 2021 Governor Hochul announced that New York State reached an agreement to settle and discontinue the NYSER case, following through on the State's commitment to fully fund the current Foundation Aid formula to New York's school districts over three years and ending the State's prior opposition to providing such funding. The litigation, which has been ongoing since 2014, sought to require New York State to fully fund the Foundation Aid formula that was put into place following the CFE cases, and had been previously opposed by the State. Foundation Aid was created in 2007 and takes school district wealth and student need into account to create an equitable distribution of state funding to schools, however, New York State has never fully funded Foundation Aid. The new settlement requires New York State to phase-in full funding of Foundation Aid by the FY 2024 budget. In the FY 2022 Enacted State Budget approved in April 2022, the Executive and Legislature agreed to fully fund Foundation Aid by the FY 2024 and FY 2025 budget and enacted this commitment into law.

A breakdown of currently anticipated Foundation Aid funding is available below:

- FY 2022: \$19.8 billion, covering 30% of the existing shortfall.
- FY 2023: Approximately \$21.3 billion, covering 50% of the anticipated shortfall.
- FY 2024: Approximately \$23.2 billion, eliminating the anticipated shortfall, and funding the full amount of Foundation Aid for all school districts.
- FY 2025: Funding the full amount of Foundation Aid for all school districts.
- FY 2026: \$26.3 billion in Foundation Aid, a year over year increase of \$1.42 billion and a 2% minimum increase in Foundation Aid to all school districts.

The State's 2025-26 Budget also makes a number of alterations to the Foundation Aid formula to more accurately reflect low-income student populations and provide additional aid to low-wealth school districts.

#### **State Aid Revenues**

The following table illustrates the percentage of total revenues of the District for each of the below completed fiscal years and the 2024-2025 and 2025-2026 budgeted figures comprised of State aid.

			Percentage of
			Total Revenues
		Total	Consisting of
Fiscal Year	Total Revenues (1)	State Aid	State Aid
2019-2020	\$ 8,502,827	\$ 5,761,063	67.75%
2020-2021	8,819,055	5,944,531	67.41
2021-2022	9,144,170	6,306,528	68.97
2022-2023	9,126,219	6,225,476	68.22
2023-2024	9,430,158	6,448,223	68.38
2024-2025 (Budgeted)	9,396,496	6,373,090	67.82
2025-2026 (Budgeted)	9,688,775	6,448,424	66.56

<sup>(1)</sup> General fund only, does not include inter-fund transfers or reserve funds.

Source: Audited financial statements for the 2019-2020 fiscal year through and including the 2023-2024 fiscal year, and the budgets of the District for the 2024-2025 and 2025-2026 fiscal years.

## **District Facilities**

Name	<u>Grades</u>	<u>Capacity</u>	Year Built/Additions
Bradford CSD	PK-12	320	1977, 2001

Source: District officials.

#### **Enrollment Trends**

Actual		Projected
<u>Enrollment</u>	School Year	<b>Enrollment</b>
241	2025-26	250
255	2026-27	250
266	2027-28	250
248	2028-29	250
249	2029-30	250
	Enrollment 241 255 266 248	Enrollment         School Year           241         2025-26           255         2026-27           266         2027-28           248         2028-29

Source: District officials.

## **Employees**

The District employs a total of 63 full-time and part-time employees with representation by the various bargaining units listed below:

Number of Employees	Bargaining Unit	Contract Expiration Date
35	Bradford Teachers' Association	June 30, 2027
16	Bradford Educational Support Personnel	June 30, 2028
5	Teamsters Local Union #529	June 30, 2026
3	Managerial/Confidential	June 30, 2027, June 30, 2027,
		June 30, 2028
2	Administrative	June 30, 2027/June 30, 2028
2	Individual Agreements	June 30, 2027/June 30, 2027

Source: District officials.

#### **Status and Financing of Employee Pension Benefits**

Substantially all employees of the District are members of either the New York State and Local Employees' Retirement System ("ERS") (for non-teaching and non-certified administrative employees) or the New York State Teachers' Retirement System ("TRS") (for teachers and certified administrators). (Both Systems are referred to together hereinafter as the "Retirement Systems" where appropriate.) These Retirement Systems are cost-sharing multiple public employer retirement systems. The obligation of employers and employees to contribute and the benefits to employees are governed by the New York State Retirement and Social Security Law (the "Retirement System Law"). The Retirement Systems offer a wide range of plans and benefits which are related to years of service and final average salary, vesting of retirement benefits, death and disability benefits and optional methods of benefit payments. All benefits generally vest after ten years of credited service. The Retirement System Law generally provides that all participating employers in each retirement system are jointly and severally liable for any unfunded amounts. Such amounts are collected through annual billings to all participating employers. Generally, all employees, except certain part-time employees, participate in the Retirement Systems. The Retirement Systems are non-contributory with respect to members hired prior to July 27, 1976. All members working less than ten years must contribute 3% (ERS) or 3.5% (TRS) of gross annual salary towards the cost of retirement programs.

On December 12, 2009, a new Tier V was signed into law. The legislation created a new Tier V pension level, the most significant reform of the State's pension system in more than a quarter-century. Key components of Tier V include:

- Raising the minimum age at which most civilians can retire without penalty from 55 to 62 and imposing a penalty of up to 38% for any civilian who retires prior to age 62.
- Requiring ERS employees to continue contributing 3% of their salaries and TRS employees to continue contributing 3.5% toward pension costs so long as they accumulate additional pension credits.
- Increasing the minimum years of service required to draw a pension from 5 years to 10 years.
- Capping the amount of overtime that can be considered in the calculation of pension benefits for civilians at \$15,000 per year, and for police and firefighters at 15% of non-overtime wages.

On March 16, 2012, the Governor signed into law the new Tier VI pension program, effective for new ERS and TRS employees hired after April 1, 2012. The Tier VI legislation provides for increased employee contribution rates of between 3% and 6% and contributions at such rates continue so long as such employee continues to accumulate pension credits, an increase in the retirement age from 62 years to 63 years, a readjustment of the pension multiplier, and a change in the time period for the final average salary calculation from 3 years to 5 years. Tier VI employees will vest in the system after ten years of employment and will continue to make employee contribution throughout employment.

The District is required to contribute at an actuarially determined rate. The actual contributions for the last five years, the budgeted figures for the 2024-2025 and 2025-2026 fiscal year are as follows:

Fiscal Year	<u>ERS</u>	TRS
2019-2020	\$ 84,010	\$ 205,402
2020-2021	91,916	229,081
2021-2022	109,440	255,894
2022-2023	83,924	282,399
2023-2024	96,769	275,020
2024-2025 (Budgeted)	120,000	280,000
2025-2026 (Budgeted)	143,000	249,075

Pursuant to various laws enacted between 1991 and 2002, the State Legislature authorized local governments to make available certain early retirement incentive programs to its employees. The District offered an early retirement incentive in the 2017-2018 fiscal year. One employee was eligible and elected to participate. The District's net savings over two years amounted to \$29,984. The District offered a retirement incentive in the 2020-21 school year to any teacher hired prior to September 5, 1994. One teacher took advantage of this incentive. The cost to the district was \$10,400 for which the District projects annual savings of \$41,000. The District offered a retirement incentive in the 2021-22 fiscal year to any teacher with at least 30 years' experience. One teacher was eligible and took advantage of this incentive. The cost to the district was \$30,000 for which the District projects annual savings of approximately \$32,000. The District did not offer any retirement incentives in the 2022-23 through 2024-25 fiscal years and does not intend to do so for the 2025-26 fiscal year.

<u>Historical Trends and Contribution Rates</u>. Historically there has been a State mandate requiring full (100%) funding of the annual actuarially required local governmental contribution out of current budgetary appropriations. With the strong performance of the Retirement System in the 1990s, the locally required annual contribution declined to zero. However, with the subsequent decline in the equity markets, the pension system became underfunded. As a result, required contributions increased substantially to 15% to 20% of payroll for the employees' and the police and fire retirement systems, respectively. Wide swings in the contribution rate resulted in budgetary planning problems for many participating local governments.

A chart of average ERS and TRS rates as a percent of payroll (2021-22 to 2025-26) is shown below:

State Fiscal Year	<u>ERS</u>	TRS
2021-22	16.2%	9.80%
2022-23	11.6	10.29
2023-24	13.1	9.76
2024-25	15.2	10.11
2025-26	16.5	9.59*

<sup>\*</sup>Estimated.

In 2003, Chapter 49 of the Laws of 2003 amended the Retirement and Social Security Law and the Local Finance Law. The amendments empowered the State Comptroller to implement a comprehensive structural reform program for ERS. The reform program established a minimum contribution for any local governmental employer equal to 4.5% of pensionable salaries for bills which were due December 15, 2003 and for all fiscal years thereafter, as a minimum annual contribution where the actual rate would otherwise be 4.5% or less due to the investment performance of the fund. In addition, the reform program instituted a billing system to match the budget cycle of municipalities and school districts that will advise such employers over one year in advance concerning actual pension contribution rates for the next annual billing cycle. Under the previous method, the requisite ERS contributions for a fiscal year could not be determined until after the local budget adoption process was complete. Under the new system, a contribution for a given fiscal year is based on the valuation of the pension fund on the prior April 1 of the calendar year preceding the contribution due date instead of the following April 1 in the year of contribution so that the exact amount may now be included in a budget.

Chapter 57 of the Laws of 2010 (Part TT) amended the Retirement and Social Security Law to authorize participating employers, if they so elect, to amortize an eligible portion of their annual required contributions to ERS when employer contribution rates rise above certain levels. The option to amortize the eligible portion began with the annual contribution due February 1, 2011. The amortizable portion of an annual required contribution is based on a "graded" rate by the State Comptroller in accordance with formulas provided in Chapter 57. Amortized contributions are to be paid in equal annual installments over a ten-year period, but may be prepaid at any time. Interest is to be charged on the unpaid amortized portion at a rate to be determined by the State Comptroller, which approximates a market rate of return on taxable fixed rate securities of a comparable duration issued by comparable issuers. The interest rate is established annually for that year's amortized amount and then applies to the entire ten years of the amortization cycle of that amount. When in any fiscal year, the participating employer's graded payment eliminates all balances owed on prior amortized amounts, any remaining graded payments are to be paid into an employer contribution reserve fund established by the State Comptroller for the employer, to the extent that amortizing employer has no currently unpaid prior amortized amounts, for future such use.

The District is not amortizing any pension payments nor does it intend to do so in the foreseeable future.

<u>Stable Rate Pension Contribution Option:</u> The 2013-14 State Budget included a provision that provides local governments and school districts, including the District, with the option to "lock-in" long-term, stable rate pension contributions for a period of years determined by the State Comptroller and ERS and TRS. The stable rates would be 12% for ERS and 14% for TRS. The pension contribution rates under this program would reduce near-term payments for employers, but will require higher than normal contributions in later years.

The District did not participate in the Stable Rate Pension Contribution Option nor does it intend to do so in the foreseeable future.

The investment of monies, and assumptions underlying same, of the Retirement Systems covering the District's employees is not subject to the direction of the District. Thus, it is not possible to predict, control or prepare for future unfunded accrued actuarial liabilities of the Retirement Systems ("UAALs"). The UAAL is the difference between total actuarially accrued liabilities and actuarially calculated assets available for the payment of such benefits. The UAAL is based on assumptions as to retirement age, mortality, projected salary increases attributed to inflation, across-the-board raises and merit raises, increases in retirement benefits, cost-of-living adjustments, valuation of current assets, investment return and other matters. Such UAALs could be substantial in the future, requiring significantly increased contributions from the District which could affect other budgetary matters. Concerned investors should contact the Retirement Systems administrative staff for further information on the latest actuarial valuations of the Retirement Systems.

The State's 2019-2020 Enacted Budget, which was signed into law as Chapter 59 of the Laws of 2019, includes a provision that will allow school districts in the State to establish a reserve fund for the purpose of funding the cost of TRS contributions, as a sub-fund of retirement contribution reserve funds presently authorized for amounts payable to the ERS by a school district. School districts will be permitted to pay into such reserve fund during any particular fiscal year, an amount not to exceed two percent of the total compensation or salaries of all district-employed teachers who are members of the TRS paid during the immediately preceding fiscal year; provided that the balance of such fund may not exceed ten percent of the total compensation or salaries of all district-employed teachers who are members of the TRS paid during the immediately preceding fiscal year. The District has established a TRS reserve fund and is being funded with operating surplus.

#### **Other Post Employee Benefits**

<u>Healthcare Benefits</u>. It should also be noted that the District provides employment healthcare benefits to various categories of former employees. These costs may be expected to rise substantially in the future. There is now an accounting rule that requires governmental entities, such as the District, to account for employment healthcare benefits as it accounts for vested pension benefits.

School districts and Boards of Cooperative Educational Services, unlike other municipal units of government in the State, have been prohibited from reducing health benefits received by or increasing health care contributions paid by retirees below the level of benefits or contributions afforded to or required from active employees since the implementation of Chapter 729 of the Laws of 1994. Legislative attempts to provide similar protection to retirees of other local units of government in the State have not succeeded as of this date. Nevertheless, many such retirees of all varieties of municipal units in the State do presently receive such benefits.

<u>OPEB</u>. OPEB refers to "other post-employment benefits," meaning other than pension benefits, disability benefits and OPEB consist primarily of health care benefits, and may include other benefits such as disability benefits and life insurance. Until now, these benefits have generally been administered on a pay-as-you-go basis and have not been reported as a liability on governmental financial statements.

<u>GASB 75</u>. In 2015, the Governmental Accounting Standards Board ("GASB") released new accounting standards for public Other Post-Employment Benefits ("OPEB") plans and participating employers. These standards, GASB Statement No. 75, *Accounting and Financial Reporting for Postemployment Benefits Other Than Pensions* ("GASB 75"), have substantially revised the valuation and accounting requirements previously mandated under GASB Statements No. 43 and 45. The implementation of this statement requires District's to report OPEB liabilities, OPEB expenses, deferred outflow of resources and deferred inflow of resources related to OPEB. GASB Statement No. 75 replaced GASB Statement 45, which also required the District to calculate and report a net OPEB obligation. However, under GASB 45 districts could amortize the OPEB liability over a period of years, whereas GASB 75 requires districts to report the entire OPEB liability on the statement of net position.

The District contracted with BPAS, an actuarial firm, to calculate its actuarial valuation under GASB 75 for the fiscal years ending June 30, 2023 and 2024. The following outlines the changes to the Total OPEB Liability during the past two fiscal years, by source.

Balance beginning at June 30:	2022	2023
Changes for the year:	\$ 8,914,010	\$ 7,655,573
Service cost	396,071	316,637
Interest	175,584	287,893
Differences between expected and actual experience	-	90,449
Changes in assumptions or other inputs	(1,499,954)	(93,791)
Changes of benefit terms	-	=
Benefit payments	 (330,138)	(340,489)
Net Changes	\$ (1,258,437)	\$ 260,699
Balance ending at June 30:	 2023	 2024
	\$ 7,655,573	\$ 7,916,272

Note: The above table is not audited. For additional information see "APPENDIX – D" attached hereto.

There is no authority in current State law to establish a trust account or reserve fund for this liability. The District has reserved \$0 towards its OPEB liability. The District funds this liability on a pay-as-you-go basis.

The District's unfunded actuarial accrued OPEB liability could have a material adverse impact upon the District's finances and could force the District to reduce services, raise taxes or both.

Under GASB 75, an actuarial valuation will be required every 2 years for all plans, however, the Alternative Measurement Method continues to be available for plans with less than 100 members.

#### **Other Information**

The statutory authority for the power to spend money for the object or purpose, or to accomplish the object or purpose, for which the Notes are to be issued is the Education Law and the Local Finance Law.

The District is in compliance with the procedure for the publication of the estoppel notice with respect to the Notes as provided in Title 6 of Article 2 of the Local Finance Law.

No principal or interest upon any obligation of the District is past due.

The fiscal year of the District is July 1 to June 30.

Except for as shown under "STATUS OF INDEBTEDNESS – Estimated Overlapping Indebtedness", this Official Statement does not include the financial data of any political subdivision having power to levy taxes within the District.

#### **Financial Statements**

The District retains independent Certified Public Accountants. The last audit report covers the period ending June 30, 2024 and is attached hereto as "APPENDIX – D". Certain financial information of the District can be found attached as Appendices to the Official Statement.

The District complies with the Uniform System of Accounts as prescribed for Districts in New York State by the State. This system differs from generally accepted accounting principles as prescribed by the American Institute of Certified Public Accountants' Industry Audit Guide, "Audits of State and Local Governmental Units", and codified in Government Accounting, Auditing and Financial Reporting ("GAAFR"), published by the Governmental Accounting Standards Board (GASB).

Beginning with the fiscal year ending June 30, 2003, the District issues its financial statements in accordance with GASB Statement No. 34. This statement includes reporting of all assets including infrastructure and depreciation in the Government Wide Statement of Activities, as well as the Management's Discussion and Analysis.

## **New York State Comptroller Report of Examination**

The State Comptroller's office, i.e., the Department of Audit and Control, periodically performs a compliance review to ascertain whether the District has complied with the requirements of various State and Federal statutes. These audits can be found on the Office of the State Comptroller website.

The State Comptroller's office released an audit report of the District on December 2, 2022. The purpose of the audit was to determine whether the Bradford Central School District (District) officials ensured online banking transactions were appropriate and secure for the period July 1, 2020 through June 10, 2022.

#### **Key Findings:**

While the State Comptroller's Office found online banking transactions were appropriate, District officials did not secure access to online banking. In addition to sensitive information technology (IT) control weaknesses that the State Comptroller's Office confidentially communicated to District officials, officials did not:

- Ensure that authorized access to online bank accounts was limited.
- Have an adequate online banking policy and procedures.
- Monitor computer use with the acceptable use policy.

#### Key Recommendations:

- Limit online banking access to only those individuals authorized by the Board.
- Update the electronic banking policy and disseminate it to all authorized online banking users.
- Designate a computer for online banking transactions.
- Periodically monitor computer use to ensure compliance with the acceptable use policy.

The District provided a complete response to the State Comptroller's office on November 3, 2022. A copy of the complete report and response can be obtained from the Office of the State Comptroller website.

The State Comptroller's office released an audit report of the District on January 6, 2023. The purpose of the audit was to determine whether the District claims auditor performed a proper claims audit for the period July 1, 2020 through August 9, 2022.

#### **Key Findings:**

The claims auditor did not perform a proper claims audit because she did not ensure claims had adequate supporting documentation for her review prior to approval.

The State Comptroller's Office reviewed 74 claims totaling approximately \$3 million and found that:

- 70 claims totaling \$2.96 million did not contain documentation for the claims auditor to perform a proper audit.
- The claims auditor, who is an employee of the Greater Southern Tier Board of Cooperative Educational Services (GST BOCES), inappropriately audited and approved 25 claims for the GST BOCES service charges totaling approximately \$2.4 million. This compromised the claims auditor's objectivity and independence. The Board of Education (Board) should have audited these claims.

#### **Key Recommendations:**

- Ensure claims contain adequate supporting documentation, such as approved quotes, bids and contracts.
- Properly audit all claims for GST BOCES service charges.

The District provided a complete response to the State Comptroller's office on December 8, 2022. A copy of the complete report and response can be obtained from the Office of the State Comptroller website.

There are no other State Comptrollers audits of the District that are currently in progress or pending release.

Note: Reference to website implies no warranty of accuracy of information therein.

#### The State Comptroller's Fiscal Stress Monitoring System

The New York State Comptroller has reported that New York State's school districts and municipalities are facing significant fiscal challenges. As a result, the Office of the State Comptroller has developed a Fiscal Stress Monitoring System ("FSMS") to provide independent, objectively measured and quantifiable information to school district and municipal officials, taxpayers and policy makers regarding the various levels of fiscal stress under which the State's school districts and municipalities are operating.

The fiscal stress scores are based on financial information submitted as part of each school district's ST-3 report filed with the State Education Department annually, and each municipality's annual report filed with the State Comptroller. Using financial indicators that include year-end fund balance, cash position and patterns of operating deficits, the system creates an overall fiscal stress score which classifies whether a school district or municipality is in "Significant Fiscal Stress", in "Moderate Fiscal Stress," as "Susceptible Fiscal Stress" or "No Designation". Entities that do not accumulate the number of points that would place them in a stress category will receive a financial score but will be classified in a category of "No Designation." This classification should not be interpreted to imply that the entity is completely free of fiscal stress conditions. Rather, the entity's financial information, when objectively scored according to the FSMS criteria, did not generate sufficient points to place them in one of the three established stress categories.

The reports of the State Comptroller for the past three fiscal years of the District are as follows:

Fiscal Year Ending In	Stress Designation	<u>Fiscal Score</u>
2024	No Designation	0.0
2023	No Designation	0.0
2022	No Designation	6.7

Source: Website of the Office of the New York State Comptroller.

Note: Reference to website implies no warranty of accuracy of information therein.

#### TAX INFORMATION

#### **Taxable Assessed Valuations**

Fiscal Year Ending June 30:		<u>2021</u>	<u>2021</u>		<u>2022</u>		<u>2023</u>		<u>2024</u>	
Towns of:										
Bath	\$	927,898	\$	930,490	\$	932,583	\$	987,546	\$	988,653
Bradford		27,230,120		27,480,389		27,585,603		27,956,703		51,316,093
Orange		66,732,965		67,642,548		87,412,251		86,881,039		89,170,935
Tyrone		41,225,018		41,883,238		54,195,728		54,871,465		55,228,672
Urbana		2,434,983		2,864,280		2,841,760		2,860,544		3,011,470
Wayne		4,165,743		4,179,931		4,325,441		4,411,687		4,423,695
Total Assessed Values	\$	142,716,727	\$	144,980,876	\$	177,293,366	\$	177,968,984	\$	204,139,518
State Equalization Rates										
Towns of:										
Bath		100.00%		98.00%		90.00%		100.00%		100.00%
Bradford		72.00%		68.50%		68.50%		58.00%		100.00%
Orange		100.00%		100.00%		100.00%		87.00%		80.00%
Tyrone		100.00%		100.00%		100.00%		87.00%		80.00%
Urbana		92.00%		100.00%		93.00%		83.00%		74.00%
Wayne		100.00%		100.00%		100.00%		92.00%		85.00%
Total Taxable Full Valuation	\$	153,517,956	\$	157,636,833	\$	190,296,233	\$	220,364,421	\$	242,078,156
Tax Rate Per \$1,000 (Assessed)	)									
Fiscal Year Ending June 30:		<u>2021</u>		<u>2022</u>		<u>2023</u>		<u>2024</u>		<u>2025</u>
Towns of:										
Bath		\$ 16.11		\$ 16.20		\$ 14.98		\$ 12.05		\$ 11.46

#### **Tax Collection Procedure**

Bradford

Orange

Tyrone

Urbana

Wayne

The real property taxes of the District are collected by the School Tax Collector. Such taxes are due in September. The penalty on unpaid taxes is 2% in October. Taxes paid November 1 and after bear a 2% penalty payable to the District and an additional 7% penalty payable to the County. On November 15, the District files a report of any uncollected District taxes with the County. The County thereafter on or before April pays to the District the full amount of its uncollected taxes. Thus, the full amount of the District's real property tax levy is collected by the District in the fiscal year of the levy. The County has the power to issue and sell tax anticipation notes to fund the reimbursement of uncollected taxes due to the District.

23.18

15.88

15.88

15.88

15.88

19.68

13.48

13.48

14.50

13.49

20.77

13.85

13.85

14.52

13.10

11.46

14.33

14.33

15.49

13.49

The District is not responsible for the collection of taxes of any other unit of government.

22.37

16.11

16.11

17.51

16.11

## Tax Levy and Tax Collection Record

Fiscal Year Ending June 30:	<u>2021</u>	<u>2022</u>	<u>2023</u>	<u>2024</u>	<u>2025</u>
Total Tax Levy	\$ 2,473,016	\$ 2,502,678	\$ 2,565,370	\$ 2,655,286	\$ 2,793,406
Amount Uncollected (1)	359,863	369,456	324,183	351,631	366,819
% Uncollected	14.55%	14.76%	12.64%	13.24%	13.13%

<sup>(1)</sup> See "Tax Collection Procedure" herein.

#### **Real Property Tax Revenues**

The following table illustrates the percentage of total revenues of the District for each of the five completed fiscal years as well as the current fiscal years budgeted figures comprised of Real Property Taxes.

			Percentage of
			Total Revenues
		Total	Consisting of
Fiscal Year	Total Revenues (1)	Real Property Taxes	Real Property Taxes
2019-2020	\$ 8,502,827	\$ 2,394,023	28.16%
2020-2021	8,819,055	2,478,151	28.10
2021-2022	9,144,170	2,528,936	27.66
2022-2023	9,126,219	2,591,839	28.40
2023-2024	9,430,158	2,683,185	28.45
2024-2025 (Budgeted)	9,396,496	2,800,406	29.80
2025-2026 (Budgeted)	9,688,775	2,961,351	30.56

<sup>(1)</sup> General fund only, does not include inter-fund transfers or reserve funds.

Source: Audited financial statements for the 2019-2020 fiscal year through and including the 2023-2024 fiscal year, and the budgets of the District for the 2024-2025 and 2025-2026 fiscal years.

## Larger Taxpayers 2024 for 2024-2025 Tax Roll

		Tax	able Assessed
<u>Name</u>	<u>Type</u>		<u>Valuation</u>
State of New York	Government	\$	13,235,100
NYS Electric & Gas Corp.	Utility		6,008,814
Farm Sanctuary Inc.	Animal Housing		3,906,000
Eric A. Machuga	Real Estate		2,331,000
Edward J. Machuga II	Real Estate		2,321,200
Steuben Rural Electric Coop	Utility		1,265,563
Matthew J Burkholder	Real Estate		757,400
Donald J. Desrochers	Real Estate		685,000
Douglas T Gross	Real Estate		657,000
Tina Snyder	Real Estate		656,000

The ten larger taxpayers listed above have a total taxable assessed valuation of \$31,823,077 which represents 15.59% of the tax base of the District.

As of the date of this Official Statement, the District currently does not have any pending or outstanding tax certioraris that are known to have a material impact on the District.

Source: District Tax Rolls.

#### STAR - School Tax Exemption

The STAR (School Tax Relief) program provides State-funded exemptions from school property taxes to homeowners for their primary residences. School districts are reimbursed by the State for real property taxes exempted pursuant to the STAR Program.

The STAR (School Tax Relief) program provides State-funded exemptions from school property taxes to homeowners for their primary residences. School districts are reimbursed by the State for real property taxes exempted pursuant to the STAR Program. Homeowners over 65 years of age with household adjusted gross incomes, less the taxable amount of total distributions from individual retirement accounts and individual retirement annuities ("STAR Adjusted Gross Income") of \$93,200 or less in 2023-2024 and \$98,700 or less in 2024-2025, increased annually according to a cost of living adjustment, are eligible for a "full value" exemption of the first \$81,400 of the full value of a home for the 2023-2024 school year and the first \$84,000 of the full value of a home for the 2024-2025 school year (adjusted annually). Other homeowners with household STAR Adjusted Gross income not in excess of \$250,000 (\$500,000 in the case of a STAR credit, as discussed below) are eligible for a \$30,000 "full value" exemption on their primary residence.

The 2022-23 Enacted State Budget provided \$2.2 billion in State funding for a new property tax relief credit, the Homeowner Tax Rebate Credit, for eligible low- and middle-income households, as well as eligible senior households. Under this program, basic STAR exemption and credit beneficiaries with incomes below \$250,000 and Enhanced STAR recipients are eligible for the property tax rebate where the benefit is a percentage of the homeowners' existing STAR benefit.

The below table lists the basic and enhanced exemption amounts for the District tax roll for the municipalities applicable to the District:

Towns of:	<b>Enhanced Exemption</b>	<b>Basic Exemption</b>	<b>Date Certified</b>
Bath	\$ 86,100	\$ 30,000	4/10/2025
Bradford	86,100	30,000	4/10/2025
Orange	68,880	25,610	4/10/2025
Tyrone	65,880	25,610	4/10/2025
Urbana	86,100	30,000	4/10/2025
Wayne	73,190	25,500	4/10/2025

\$236,433 of the District's \$2,774,906 school tax levy for the 2024-2025 fiscal year was exempt by the STAR Program. The District received full reimbursement of such exempt taxes from the State in January 2025.

Approximately \$293,585 of the District's \$2,642,266 school tax levy for 2025-2026 is expected to be exempt by the STAR Program. The District anticipates receiving full reimbursement of such exempt taxes from the State in January, 2026.

#### **Additional Tax Information**

Real property located in the District is assessed by the Towns.

Senior citizens' exemptions are offered to those who qualify.

The estimated total annual property tax bill of a \$100,000 market value residential property located in the District is approximately \$3,000 including County, Town, School District and Fire District taxes.

#### TAX LEVY LIMITATION LAW

On June 24, 2011, Chapter 97 of the Laws of 2011 was signed into law by the Governor ("Chapter 97" or the "Tax Levy Limitation Law"). The Tax Levy Limitation Law applies to all local governments, including school districts (with the exception of New York City, and the counties comprising New York City and school districts in New York City, Buffalo, Rochester, Syracuse, and Yonkers, the latter four of which are indirectly affected by applicability to their respective City.)

Prior to the enactment of the Tax Levy Limitation Law, there was no statutory limitation on the amount of real property taxes that a school district could levy as part of its budget if its budget had been approved by a simple majority of its voters. In the event the budget had been defeated by the voters, the school district was required to adopt a contingency budget. Under a contingency budget, school budget increases were limited to the lesser of four percent (4%) of the prior year's budget or one hundred twenty percent (120%) of the consumer price index ("CPI").

Chapter 97 requires that a school district submit its proposed tax levy to the voters each year beginning with the 2012-2013 fiscal year.

Chapter 97 restricts, among other things, the amount of real property taxes that may be levied by or on behalf of a school district in a particular year. It was set to expire on June 15, 2020, however, recent legislation has made it permanent. Pursuant to the Tax Levy Limitation Law, the tax levy of a school district cannot increase by more than the lesser of (i) two percent (2%) or (ii) the annual increase in the CPI, over the amount of the prior year's tax levy. Certain adjustments are permitted for taxable real property full valuation increases due to changes in physical or quantity growth in the real property base as defined in Section 1220 of the Real Property Tax Law. A school district can exceed the tax levy limitation for the coming fiscal year only if the voters of such school district first approve a tax levy by at least 60% affirmative vote of those voting to override such limitation for such coming fiscal year only. Tax levies that do not exceed the limitation will only require approval by at least 50% of those voting. In the event that the voters reject a tax levy and the district does not go out for a second vote, or if a second vote is likewise defeated, Chapter 97 provides that the tax levy for the new fiscal year may not exceed the tax levy for the prior fiscal year.

A school district's calculation of each fiscal year's tax levy limit is subject to review by the Commissioner of Education and the Commissioner of Taxation and Finance prior to adoption of each fiscal year budget.

There are exceptions for school districts to the tax levy limitation provided in Chapter 97, including expenditures made on account of certain tort settlements and certain increases in the average actuarial contribution rates of the New York State and Local Employees' Retirement System and the Teachers' Retirement System. School districts are also permitted to carry forward a certain portion of their unused levy limitation from a prior year.

There is also an exception for school districts for "Capital Local Expenditures" subject to voter approval where required by law. This term is defined in a manner that does not include certain items for which a school district may issue debt, including the payment of judgments or settled claims, including tax certiorari payments, and cashflow borrowings, including tax anticipation notes, revenue anticipation notes, budget notes and deficiency notes. "Capital Local Expenditures", are defined as "the taxes associated with budgeted expenditures resulting from the financing, refinancing, acquisition, design, construction, reconstruction, rehabilitation, improvement, furnishing and equipping of or otherwise providing for school district capital facilities or school district capital equipment, including debt service and lease expenditures, and transportation capital debt service, subject to the approval of the qualified voters where required by law". The portion of the tax levy necessary to support "Capital Local Expenditures" is defined as the "Capital Tax Levy", and is an exclusion from the tax levy limitation, applicable to the Notes.

See "State Aid" for a discussion of the <u>New Yorkers for Students' Educational Rights v. State of New York</u> case which includes a challenge to the supermajority requirements regarding school district property tax increases.

#### STATUS OF INDEBTEDNESS

#### **Constitutional Requirements**

The New York State Constitution limits the power of the District (and other municipalities and certain school districts of the State) to issue obligations and to contract indebtedness. Such constitutional limitations in summary form and as generally applicable to the District include the following:

<u>Purpose and Pledge</u>. The District shall not give or loan any money or property to or in aid of any individual or private undertaking or give or loan its credit to or in aid of any of the foregoing or any public corporation.

The District may contract indebtedness only for a District purpose and shall pledge its faith and credit for the payment of principal of and interest thereon.

Payment and Maturity. Except for certain short-term indebtedness contracted in anticipation of taxes or to be paid within three fiscal year periods, indebtedness shall be paid in annual installments commencing no later than two years after the date such indebtedness shall have been contracted and ending no later than the expiration of the period of probable usefulness of the object or purpose as determined by statute; unless substantially level or declining annual debt service is utilized, no installment maybe more than fifty percent in excess of the smallest prior installment. The District is required to provide an annual appropriation for the payment of interest due during the year on its indebtedness and for the amounts required in such year for amortization and redemption of its serial bonds and such required annual installments on its notes.

#### **Statutory Procedure**

In general, the State Legislature has, by the enactment of the Local Finance Law, authorized the powers and procedure for the District to borrow and incur indebtedness subject, of course, to the constitutional provisions set forth above. The power to spend money, however, generally derives from other law, including the Education Law.

<u>Debt Limit</u>. Pursuant to the Local Finance Law, the School District has the power to contract indebtedness for any School District purpose authorized by the Legislature of the State of New York provided the aggregate principal amount thereof shall not exceed ten per centum of the full valuation of the taxable real estate of the District and subject to certain enumerated deductions such as State aid for building purposes. The constitutional and statutory method for determining full valuation is by taking the assessed valuation of taxable real estate for the last completed assessment roll and applying thereto the ratio (equalization rate) which such assessed valuation bears to the full valuation; such ratio is determined by the State Board of Real Property Services. The Legislature also is required to prescribe the manner by which such ratio shall be determined by such authority.

The District is generally required by such laws to submit propositions for the expenditure of money for capital purposes to the qualified electors of the District. Upon approval thereby, the Board of Education may adopt a bond resolution authorizing the issuance of bonds, and notes in anticipation of the bonds. No down payment is required in connection with the issuance of District obligations.

Each bond resolution usually authorizes the construction, acquisition or installation of the object or purpose to be financed, sets forth the plan of financing and specifies the maximum maturity of the bonds subject to the legal (Constitution, Local Finance Law and case law) restrictions relating to the period of probable usefulness with respect thereto.

The Local Finance Law also provides that where a bond resolution is published with a statutory form of notice, the validity of the bonds authorized thereby, including bond anticipation notes issued in anticipation of the sale thereof, may be contested only if:

- (1) Such obligations are authorized for a purpose for which the School District is not authorized to expend money, or
- (2) There has not been substantial compliance with the provisions of law which should have been complied within the authorization of such obligations and an action contesting such validity, is commenced within twenty days after the date of such publication, or
- (3) Such obligations are authorized in violation of the provisions of the Constitution.

The District has complied with this estoppel procedure in connection with the Notes.

The Board of Education, as the finance board of the District, has the power to enact bond resolutions. In addition, such finance board has the power to authorize the sale and issuance of obligations. However, such finance board may delegate the power to sell the obligations to the President of the Board of Education, the chief fiscal officer of the District, pursuant to the Local Finance Law.

The District is further subject to constitutional limitation by the general constitutionally imposed duty on the State Legislature to restrict the power of taxation and contracting indebtedness; however, the State Legislature is prohibited by a specific constitutional provision from restricting the power of the District to levy taxes on real estate for the payment of interest on or principal of indebtedness theretofore contracted.

## **Debt Outstanding End of Fiscal Year**

Fiscal Years Ending June 30th:		<u>2020</u>	<u>2021</u>	<u>2022</u>	<u>2023</u>	<u>2024</u>
Bonds	\$ 5,84	15,000	\$ 4,825,000	\$ 6,870,000	\$ 5,855,000	\$ 5,665,000
Bond Anticipation Notes	3,76	55,000	3,550,381	0	950,000	950,000
Lease Purchase Obligations (1)		0	0	14,292	46,833	30,097
Other Debt		0	0	 0	 0	 0
Total Debt Outstanding	\$ 9.61	0.000	\$ 8,375,381	\$ 6,870,000	\$ 6,805,000	\$ 6,645,097

<sup>(1)</sup> In 2022, the District implemented GASB Statement No. 87 for accounting and reporting leases. GASB Statement No. 87 requires the recognition of certain lease assets and liabilities for leases previously classified as operating leases along with recognition of inflows and outflows of resources, as applicable.

#### **Details of Outstanding Indebtedness**

The following table sets forth the indebtedness of the District evidenced by bonds and notes as of July 2, 2025:

Type of Indebtedness	<u>Maturity</u>		<u>Amount</u>
<u>Bonds</u>	2025-2039		\$ 4,650,000
Bond Anticipation Notes	-		0
		Total Indebtedness	\$ 4,650,000

#### THE REMAINDER OF THIS PAGE IS LEFT INTENTIONALLY BLANK

#### **Debt Statement Summary**

Summary of Indebtedness, Debt Limit and Net Debt-Contracting Margin as of July 2, 2025:

Full Valuation of Taxable Real Property  Debt Limit 10% thereof	\$	242,078,156 24,207,815
<u>Inclusions</u> :		
Bonds\$ 4,650,000		
Bond Anticipation Notes (BANs):		
Total Inclusions prior to issuance of the Notes 4,650,000		
Less: BANs being redeemed from appropriations		
Add: New money proceeds of the Notes 9,000,000		
Total Net Inclusions after issuance of the Notes	\$ 13,650,000	<u>0</u>
Exclusions:		
State Building Aid (1)		
Total Exclusions	\$	<u>0</u>
Total Net Indebtedness	<u>\$</u>	13,650,000
Net Debt-Contracting Margin	<u>\$</u>	10,557,815
The percent of debt contracting power exhausted is		56.39%

Based on preliminary 2025-2026 building aid estimates, the District anticipates State Building aid of 90.1% for debt service on State Education Department approved expenditures from July 1, 2004 to the present. The District has no reason to believe that it will not ultimately receive all of the building aid it anticipates, however, no assurance can be given as to when and how much building aid the District will receive in relation to the outstanding bonds.

Note: The State Constitution does not provide for the inclusion of tax anticipation or revenue anticipation notes in the computation of the net indebtedness of the District.

#### **Bonded Debt Service**

A schedule of bonded debt service may be found in "APPENDIX – B" to this Official Statement.

#### **Capital Project Plans**

On December 19, 2023, District voters approved a \$14,600,000 capital project, authorizing the issuance of \$13,100,000 serial bonds and notes, and the expenditure of \$1,500,000 capital reserve monies to finance the reconstruction and renovations of various School District buildings and facilities. The Notes are being issued to provide new money as the first borrowing for the aforementioned project.

Other than as stated above, the District has no other authorized or unissued indebtedness for capital or other purposes.

## **Cash Flow Borrowings**

The School District has not found it necessary to issue revenue anticipation notes in the recent past. The District does not anticipate issuing revenue anticipation notes in the foreseeable future.

#### THE REMAINDER OF THIS PAGE IS LEFT INTENTIONALLY BLANK

#### **Estimated Overlapping Indebtedness**

In addition to the District, the following political subdivisions have the power to issue obligations and to levy taxes or cause taxes to be levied on taxable real property in the District. Estimated bonds and bond anticipation notes are listed as of the close of the respective fiscal year of the municipalities.

<u>Municipality</u>	Status of Debt as of	<u>Ind</u>	Gross ebtedness (1)	Exclusions (2)	Inc	Net debtedness	District Share	-	pplicable ebtedness
County of:									
Schuyler	12/31/2023	\$	1,576,992 (3)	\$ - (5	) \$	1,576,992	6.84%	\$	107,929
Steuben	6/30/2024		2,822,293 (4)	-		2,822,293	0.75%		21,030
Towns of:									
Bath	12/31/2023		550,000 (3)	_ (5	)	550,000	0.13%		715
Bradford	12/31/2022		_ (3)	-		-	76.51%		-
Orange	12/31/2022		128,501 (3)	_ (5	)	128,501	64.00%		82,241
Tyrone	12/31/2023		_ (3)	-		-	20.24%		-
Urbana	12/31/2023		357,977 <sup>(3)</sup>	_ (5	)	357,977	0.73%		2,613
Wayne	12/31/2023		_ (3)	-		-	1.31%		
							Total:	\$	214,528

Outstanding bonds and bond anticipation notes of the respective municipality. Not adjusted to include subsequent issuances, if any, from the date of the status of indebtedness stated in the table above for each respective municipality.

#### **Debt Ratios**

The following table sets forth certain ratios relating to the District's indebtedness as of July 2, 2025:

		Per	Percentage of
	<u>Amount</u>	Capita (a)	Full Value (b)
Net Indebtedness (c) \$	13,650,000	\$ 7,973.13	5.64%
Net Indebtedness Plus Net Overlapping Indebtedness (d)	13,864,528	8,098.44	5.73

<sup>(</sup>a) The current estimated population of the District is 1,712. (See "THE SCHOOL DISTRICT – Population" herein.)

Note: The above ratios do not take into account State building aid the District will receive for past and current construction building projects.

Water debt, sewer debt and budgeted appropriations as applicable to the respective municipality. Water Indebtedness excluded pursuant to Article VIII, Section 5B of the New York State Constitution. Sewer Indebtedness excluded pursuant to Article VIII, Section 5E of the New York State Constitution, as further prescribed under section 124.10 of the Local Finance Law. Appropriations are excluded pursuant to Section 136.00 of the Local Finance Law.

<sup>(3)</sup> Gross indebtedness, exclusions, and net-indebtedness sourced from available annual financial information & operating data filings and/or official statements of the respective municipality.

<sup>(4)</sup> Gross indebtedness sourced from local government data provided by the State Comptroller's office for the most recent fiscal year such data is available for the respective municipality.

<sup>(5)</sup> Information regarding excludable debt not available.

<sup>(</sup>b) The District's full value of taxable real estate for the 2024-2025 fiscal year is \$242,078,156. (See "TAX INFORMATION – Taxable Assessed Valuations" herein.)

<sup>(</sup>c) See "Debt Statement Summary".

<sup>(</sup>d) Estimated net overlapping indebtedness is \$214,528. (See "Estimated Overlapping Indebtedness" herein.)

#### SPECIAL PROVISIONS AFFECTING REMEDIES UPON DEFAULT

State Aid Intercept For School Districts. In the event of a default in the payment of the principal of and/or interest on the Notes, the State Comptroller is required to withhold, under certain conditions prescribed by Section 99-b of the State Finance Law, state aid and assistance to the School District and to apply the amount thereof so withheld to the payment of such defaulted principal and/or interest, which requirement constitutes a covenant by the State with the holders from time to time of the Notes. The covenant between the State of New York and the purchasers and the holders and owners from time to time of the notes and bonds issued by the school districts in the State for school purposes provides that it will not repeal, revoke or rescind the provisions of Section 99-b, or amend or modify the same so as to limit, impair or impede the rights and remedies granted thereby.

Said section provides that in the event a holder or owner of any bond issued by a school district for school purposes shall file with the State Comptroller a verified statement describing such bond and alleging default in the payment thereof or the interest thereon or both, it shall be the duty of the State Comptroller to immediately investigate the circumstances of the alleged default and prepare and file in his office a certificate setting forth his determinations with respect thereto and to serve a copy thereof by registered mail upon the chief fiscal officer of the school district which issued the bond. Such investigation by the State Comptroller shall cover the current status with respect to the payment of principal of and interest on all outstanding bonds of such school district issued for school purposes and the statement prepared and filed by the State Comptroller shall set forth a description of all such bonds of the school district found to be in default and the amount of principal and interest thereon past due.

Upon the filing of such a certificate in the office of the State Comptroller, he shall thereafter deduct and withhold from the next succeeding allotment, apportionment or payment of such State aid or assistance due to such school district such amount thereof as may be required to pay (a) the school district's contribution to the State teachers retirement system, and (b) the principal of and interest on such bonds of such school district then in default. In the event such State aid or assistance initially so withheld shall be insufficient to pay said amounts in full, the State Comptroller shall similarly deduct and withhold from each succeeding allotment, apportionment or payment of such State aid or assistance due such school district such amount or amounts thereof as may be required to cure such default. Allotments, apportionments and payments of such State aid so deducted or withheld by the State Comptroller for the payment of principal and interest on bonds shall be forwarded promptly to the paying agent or agents for the bonds in default of such school district for the sole purpose of the payment of defaulted principal of and interest on such bonds. If any of such successive allotments, apportionments or payments of such State Aid so deducted or withheld shall be less than the amount of all principal and interest on the bonds in default with respect to which the same was so deducted or withheld, then the State Comptroller shall promptly forward to each paying agent an amount in the proportion that the amount of such bonds in default payable to such paying agent bears to the total amount of the principal and interest then in default on such bonds of such school district. The State Comptroller shall promptly notify the chief fiscal officer of such school district of any payment or payments made to any paying agent or agents of defaulted bonds pursuant to said Section 99-b.

General Municipal Law Contract Creditors' Provision. Each Note when duly issued and paid for will constitute a contract between the School District and the holder thereof. Under current law, provision is made for contract creditors of the School District to enforce payments upon such contracts, if necessary, through court action. Section 3-a of the General Municipal Law provides, subject to exceptions not pertinent, that the rate of interest to be paid by the School District upon any judgment or accrued claim against it on an amount adjudged due to a creditor shall not exceed nine per centum per annum from the date due to the date of payment. This provision might be construed to have application to the holders of the Notes in the event of a default in the payment of the principal of and interest on the Notes.

**Execution/Attachment of Municipal Property.** As a general rule, property and funds of a municipal corporation serving the public welfare and interest have not been judicially subjected to execution or attachment to satisfy a judgment, although judicial mandates have been issued to officials to appropriate and pay judgments out of certain funds or the proceeds of a tax levy. In accordance with the general rule with respect to municipalities, judgments against the School District may not be enforced by levy and execution against property owned by the School District.

**Authority to File For Municipal Bankruptcy.** The Federal Bankruptcy Code allows public bodies, such as municipalities, recourse to the protection of a Federal Court for the purpose of adjusting outstanding indebtedness. Section 85.80 of the Local Finance Law contains specific authorization for any municipality in the State or its emergency control board to file a petition under any provision of Federal bankruptcy law for the composition or adjustment of municipal indebtedness. While this Local Finance Law provision does not apply to school districts, there can be no assurance that it will not be made so applicable in the future.

Constitutional Non-Appropriation Provision. There is in the Constitution of the State, Article VIII, Section 2, the following provision relating to the annual appropriation of monies for the payment of due principal of and interest on indebtedness of every county, city, town, village and school district in the State: "If at any time the respective appropriating authorities shall fail to make such appropriations, a sufficient sum shall be set apart from the first revenues thereafter received and shall be applied to such purposes. The fiscal officer of any county, city, town, village or school district may be required to set aside and apply such revenues as aforesaid at the suit of any holder of obligations issued for any such indebtedness." This constitutes a specific non-exclusive constitutional remedy against a defaulting municipality or school district; however, it does not apply in a context in which monies have been appropriated for debt service but the appropriating authorities decline to use such monies to pay debt service. However, Article VIII, Section 2 of the

Constitution of the State also provides that the fiscal officer of any county, city, town, village or school district may be required to set apart and apply such revenues at the suit of any holder of any obligations of indebtedness issued with the pledge of the faith of the credit of such political subdivision. See "General Municipal Law Contract Creditors' Provision" herein.

The Constitutional provision providing for first revenue set asides does not apply to tax anticipation notes, revenue anticipation notes or bond anticipation notes.

**Default Litigation.** In prior years, certain events and legislation affecting a holder's remedies upon default have resulted in litigation. While courts of final jurisdiction have upheld and sustained the rights of bondholders, such courts might hold that future events including financial crises as they may occur in the State and in political subdivisions of the State require the exercise by the State or its political subdivisions of emergency and police powers to assure the continuation of essential public services prior to the payment of debt service.

No Past Due Debt. No principal of or interest on School District indebtedness is past due.

#### MARKET AND RISK FACTORS

There are various forms of risk associated with investing in the Notes. The following is a discussion of certain events that could affect the risk of investing in the Notes. In addition to the events cited herein, there are other potential risk factors that an investor must consider. In order to make an informed investment decision, an investor should be thoroughly familiar with the entire Official Statement, including its appendices, as well as all areas of potential risk.

The financial condition of the District as well as the market for the Notes could be affected by a variety of factors, some of which are beyond the District's control. There can be no assurance that adverse events in the State or in other jurisdictions of the country, including, for example, the seeking by a municipality or large taxable property owner of remedies pursuant to the Federal Bankruptcy Code or otherwise, will not occur which might affect the market price of and the market for the Notes. If a significant default or other financial crisis should occur in the affairs of the State or in other jurisdictions of the country or any of its agencies or political subdivisions thereby further impairing the acceptability of obligations issued by borrowers within the State, both the ability of the District to arrange for additional borrowings, and the market for and market value of outstanding debt obligations, including the Notes, could be adversely affected.

The District is dependent in part on financial assistance from the State. However, if the State should experience difficulty in borrowing funds in anticipation of the receipt of State taxes in order to pay State aid to municipalities and school districts in the State, including the District, in any year, the District may be affected by a delay, until sufficient taxes have been received by the State to make State aid payments to the District. In several recent years, the District has received delayed payments of State aid which resulted from the State's delay in adopting its budget and appropriating State aid to municipalities and school districts, and consequent delay in State borrowing to finance such appropriations. (See also "THE SCHOOL DISTRICT – State Aid").

There are a number of general factors which could have a detrimental effect on the ability of the District to continue to generate revenues, particularly property taxes. For instance, the termination of a major commercial enterprise or an unexpected increase in tax certiorari proceedings could result in a significant reduction in the assessed valuation of taxable real property in the District. Unforeseen developments could also result in substantial increases in District expenditures, thus placing strain on the District's financial condition. These factors may have an effect on the market price of the Notes.

The District's credit rating could be affected by circumstances beyond the District's control. Economic conditions such as the rate of unemployment and inflation, termination of commercial operations by corporate taxpayers and employers, as well as natural catastrophes, could adversely affect the assessed valuation of District property and its ability to maintain fund balances and other statistical indices commensurate with its current credit rating. Accordingly, a decline in the District's credit rating could adversely affect the market value of the Notes.

If a holder elects to sell his investment prior to its scheduled maturity date, market access or price risk may be incurred. If and when a holder of any of the Notes should elect to sell a Note prior to its maturity, there can be no assurance that a market shall have been established, maintained and be in existence for the purchase and sale of any of the Notes. Recent global financial crises have included limited periods of significant disruption. In addition, the price and principal value of the Notes is dependent on the prevailing level of interest rates; if interest rates rise, the price of a bond or note will decline, causing the bondholder or noteholder to incur a potential capital loss if such bond or note is sold prior to its maturity.

An outbreak of disease or similar public health threat, such as the COVID-19 outbreak, or fear of such an event, could have an adverse impact on the District's financial condition and operating results by potentially delaying the receipt of real property taxes or resulting in a delay or reduction by the State in the payment of State aid. Should the District fail to receive State aid expected from the State in the amounts or at the times expected, occasioned by a delay in the payment of such monies or by a reduction in State aid, the District is authorized by the Local Finance Law to provide operating funds by borrowing on account of the uncollected State aid.

The enactment of the Tax Levy Limitation Law, which imposes a tax levy limitation upon municipalities, school districts and fire districts in the State, including the School District could have an impact upon the market price of the Notes. See "TAX LEVY LIMITATION LAW" herein.

Future legislative proposals, if enacted into law, or clarification of the Code or court decisions may cause interest on the Notes to be subject, directly or indirectly, to federal income taxation or to be subject to or exempted from state income taxation, or otherwise prevent the beneficial owners of the Notes from realizing the full current benefit of the tax status of such interest. No assurance can be given that pending or future legislation or amendments to the Code, if enacted into law, or any proposed legislation or amendments to the Code, will not adversely affect the value of the Notes, or the tax status of interest on the Notes. See "TAX MATTERS" herein.

#### Cybersecurity

The District, like many other public and private entities, relies on a large and complex technology environment to conduct its operations. As such, it may face multiple cybersecurity threats including, but not limited to, hacking, viruses, malware and other attacks on computer or other sensitive digital systems and networks. There can be no assurances that any security and operational control measures implemented by the District will be completely successful to guard against and prevent cyber threats and attacks. The result of any such attacks could impact business operations and/or digital networks and systems and the costs of remedying any such damage could be significant.

#### Recent Executive Orders

President Trump signed an executive order that directs the Secretary of Education to take all necessary steps to facilitate the closure of the U.S. Department of Education. The executive order aims to minimize the federal role in education but stops short of completely closing the Department as this would require 60 votes in the U.S. Senate. President Trump also indicated his preference that critical functions, like distributing Individuals with Disabilities Education Act funding, would be the responsibility of other federal agencies. The impact that the executive order will have on the State and school districts in the State is unknown at this time.

#### TAX MATTERS

In the opinion of WJ Marquardt PLLC, Bond Counsel to the District, under existing statutes and court decisions and assuming continuing compliance with certain tax certifications described herein, (i) interest on the Notes is excluded from gross income for federal income tax purposes pursuant to Section 103 of the Internal Revenue Code of 1986, as amended (the "Code"), and (ii) interest on the Notes is not treated as a preference item in calculating the alternative minimum tax under the Code, however, interest on the Notes is included in the "adjusted financial statement income" of certain corporations that are subject to the alternative minimum tax under Section 55 of the Code. In addition, under existing statutes, interest on the Notes is exempt from personal income taxes of New York State and its political subdivisions, including the City of New York. Bond counsel expresses no opinion regarding any other tax consequences related to the ownership or disposition of, or the accrual of interest on the Notes. The proposed form of opinion of Bond Counsel is set forth in "APPENDIX – E."

The Code imposes various restrictions, conditions and requirements relating to the exclusion from gross income for federal income tax purposes of interest on obligations such as the Notes. The School District has covenanted to comply with certain restrictions designed to insure that interest on the Notes will not be included in federal gross income. Failure to comply with these covenants will result in interest on the Notes being included in gross income for federal income tax purposes as well as adjusted gross income for purposes of personal income taxes imposed by the State of New York or the City of New York, from the date of original issuance of the Notes. The opinion of Bond Counsel assumes compliance with these covenants. Bond Counsel has not undertaken to determine (or to inform any person) whether any actions taken (or not taken) or events occurring (or not occurring) after the date of issuance of the Notes may adversely affect the value of, or the tax status of interest on, the Notes. Further, no assurance can be given that pending or future legislation or amendments to the Code, if enacted into law, or any proposed legislation or amendments to the Code, will not adversely affect the value of, or the tax status of interest on, the Notes.

Certain requirements and procedures contained or referred to the in the Arbitrage Certificate, and other relevant documents may be changed and certain actions (including, without limitation, economic defeasance of the Notes) may be taken or omitted under the circumstances and subject to the terms and conditions set forth in such documents. Bond Counsel expresses no opinion as to any Notes or the interest thereon if any such change occurs or action is taken or omitted.

Although Bond Counsel is of the opinion that interest on the Notes is excluded from gross income for federal income tax purposes and is excluded from adjusted gross income for federal income taxes imposed by the State of New York and the City of New York, the ownership or disposition of, or the accrual or receipt of interest on, the Notes may otherwise affect an Owner's federal or state tax liability. The nature and extent of these other tax consequences will depend upon the particular tax status of the owner or the owner's other items of income or deduction. Bond Counsel expresses no opinion regarding any such other tax consequences.

Future legislative proposals, if enacted into law, or clarification of the Code or court decisions may cause interest on the Notes to be subject, directly or indirectly, to federal income taxation or to be subject to or exempted from state income taxation, or otherwise prevent beneficial owners from realizing the full current benefit of the tax status of such interest. For example, legislative proposals have been advanced that would limit the exclusion from gross income of interest on obligations like the Notes to some extent for taxpayers who are individuals whose income is subject to higher marginal income tax rates. Other proposals have been made that could significantly reduce the benefit of, or otherwise affect, the exclusion from gross income of interest on obligations like the Notes. The introduction or enactment of any such legislative proposals, clarification of the Code or court decisions may also affect, perhaps significantly, the market price for, or marketability of, the Notes. Prospective purchasers of the Notes should consult their own tax advisors regarding any pending or proposed federal or state tax legislation, regulations or litigation, and regarding the impact of future legislation, regulations or litigation, as to which Bond Counsel expresses no opinion.

#### **LEGAL MATTERS**

Legal matters incident to the authorization, issuance and sale of the Notes are subject to the approving legal opinions of WJ Marquardt, PLLC, Bond Counsel's opinions will be in substantially the forms attached hereto as "APPENDIX – E".

WJ Marquardt PLLC, Skaneateles, New York, Bond Counsel to the School District, expresses no opinions as to the accuracy or completeness of information in any documents prepared by or on behalf of the School District for use in connection with the offer and sale of the Notes, including, but not limited to, the financial information in this Official Statement.

#### LITIGATION

The District is subject to a number of lawsuits in the ordinary conduct of its affairs, including several tax certiorari proceedings. The District does not believe, however, that such suits or proceedings, individually or in the aggregate, are likely to have a material adverse effect on the financial condition of the District.

There is no action, suit, proceedings or investigation, at law or in equity, before or by any court, public board or body pending or, to the best knowledge of the District, threatened against or affecting the District to restrain or enjoin the issuance, sale or delivery of the Bonds or the levy and collection of taxes or assessments to pay same, or in any way contesting or affecting the validity of the Notes or any proceedings or authority of the District taken with respect to the authorization, issuance or sale of the Notes or contesting the corporate existence or boundaries of the District.

#### CONTINUING DISCLOSURE

In order to assist the purchasers in complying with Rule 15c2-12 promulgated by the Securities and Exchange Commission under the Securities Exchange Act of 1934, as amended ("Rule 15c2-12"), the District will enter into an Undertaking to provide Material Event Notices, the form of which is attached hereto as "APPENDIX – C".

#### **Historical Compliance**

The District is in compliance in all material respects within the last five years with all previous undertakings made pursuant to the Rule 15c2-12.

#### MUNICIPAL ADVISOR

Fiscal Advisors & Marketing, Inc. (the "Municipal Advisor") is a Municipal Advisor registered with the Securities and Exchange Commission and the Municipal Securities Rulemaking Board. The Municipal Advisor serves as independent financial advisor to the District on matters relating to debt management. The Municipal Advisor is a financial advisory and consulting organization and is not engaged in the business of underwriting, marketing, or trading municipal securities or any other negotiated instruments. The Municipal Advisor has provided advice as to the plan of financing and the structuring of the Notes. The advice on the plan of financing and the structuring of the Notes was based on materials provided by the District and other sources of information believed to be reliable. The Municipal Advisor has not audited, authenticated, or otherwise verified the information provided by the District or the information set forth in this Official Statement or any other information available to the District with respect to the appropriateness, accuracy, or completeness of disclosure of such information and no guarantee, warranty, or other representation is made by the Municipal Advisor respecting the accuracy and completeness of or any other matter related to such information and this Official Statement. The fees to be paid by the District to Fiscal Advisors are partially contingent on the successful closing of the Notes.

#### **CUSIP IDENTIFICATION NUMBERS**

It is anticipated that CUSIP (an acronym that refers to Committee on Uniform Security Identification Procedures) identification numbers will be printed on the Notes. All expenses in relation to the printing of CUSIP numbers on the Notes will be paid for by the District provided, however; the District assumes no responsibility for any CUSIP Service Bureau charge or other charge that may be imposed for the assignment of such numbers.

#### **RATING**

The Notes are <u>not</u> rated. The purchaser(s) of the Notes may choose to have a rating completed after the sale at the expense of the purchaser(s) pending the approval of the District, including any fees to be incurred by the District, as such rating action will result in a material event notification to be posted to EMMA which is required by the District's Continuing Disclosure Undertakings. (See "APPENDIX – C", attached hereto).

Moody's Investors Service ("Moody's") has assigned its underlying rating of "A2" to the District's outstanding bonds. No application was made to any other rating agency for the purpose of obtaining an additional rating on the bonds. A rating reflects only the view of the rating agency assigning such rating and any desired explanation of the significance of such rating should be obtained from Moody's, 7 World Trade Center, 250 Greenwich St., New York, New York 10007. Phone: (212) 553-0038, Fax: (212) 553-1390.

Generally, rating agencies base their ratings on the information and materials furnished to it and on investigations, studies and assumptions by the respective rating agency. There is no assurance that a particular rating will apply for any given period of time or that it will not be lowered or withdrawn entirely if, in the judgment of the agency originally establishing the rating, circumstances so warrant. Any downward revision or withdrawal of the rating of the outstanding bonds may have an adverse effect on the market price of the Notes.

#### **MISCELLANEOUS**

So far as any statements made in this Official Statement involve matters of opinion or estimates whether or not expressly stated, they are set forth as such and not as representations of fact, and no representation is made that any of the statements will be realized. Neither this Official Statement nor any statement which may have been made verbally or in writing is to be construed as a contract with the holders of the Notes.

Statements in this official statement, and the documents included by specific reference, that are not historical facts are forward-looking statements, which are based on the District management's beliefs as well as assumptions made by, and information currently available to, the District's management and staff. Because the statements are based on expectations about future events and economic performance and are not statements of fact, actual results may differ materially from those projected. Important factors that could cause future results to differ include legislative and regulatory changes, changes in the economy, and other factors discussed in this and other documents that the District's files with the repositories. When used in District documents or oral presentation, the words "anticipate", "estimate", "expect", "objective", "projection", "forecast", "goal", or similar words are intended to identify forward-looking statements.

To the extent any statements made in this Official Statement involve matters of opinion or estimates, whether or not expressly stated, they are set forth as such and not as representations of fact, and no representation is made that any of the statements will be realized. Neither this Official Statement nor any statement which may have been made verbally or in writing is to be construed as a contract with the holder of the Notes.

WJ Marquardt PLLC, Skaneateles, New York, Bond Counsel to the District, expresses no opinions as to the accuracy or completeness of information in any documents prepared by or on behalf of the District for use in connection with the offer and sale of the Notes, including but not limited to, the financial or statistical information in this Official Statement.

References herein to the Constitution of the State and various State and federal laws are only brief outlines of certain provisions thereof and do not purport to summarize or describe all of such provisions.

Concurrently with the delivery of the Notes, the District will furnish a certificate to the effect that as of the date of the Official Statement, the Official Statement did not contain any untrue statement of a material fact or omit to state a material fact necessary to make the statements herein, in the light of the circumstances under which they were made, not misleading, subject to a limitation as to information in the Official Statement obtained from sources other than the District.

The Official Statement is submitted only in connection with the sale of the Notes by the District and may not be reproduced or used in whole or in part for any other purpose.

The District hereby disclaims any obligation to update developments of the various risk factors or to announce publicly any revision to any of the forward-looking statements contained herein or to make corrections to reflect future events or developments except to the extent required by Rule 15c2-12 promulgated by the Securities and Exchange Commission.

Fiscal Advisors & Marketing, Inc. may place a copy of this Official Statement on its website at www.fiscaladvisors.com. Unless this Official Statement specifically indicates otherwise, no statement on such website is included by specific reference or constitutes a part of this Official Statement. Fiscal Advisors & Marketing, Inc. has prepared such website information for convenience, but no decisions should be made in reliance upon that information. Typographical or other errors may have occurred in converting original source documents to digital format, and neither the District nor Fiscal Advisors & Marketing, Inc. assumes any liability or responsibility for errors or omissions on such website. Further, Fiscal Advisors & Marketing, Inc. and the District disclaim any duty or obligation either to update or to maintain that information or any responsibility or liability for any damages caused by viruses in the electronic files on the website. Fiscal Advisors & Marketing, Inc. and the District also assume no liability or responsibility for any errors or omissions or for any updates to dated website information.

The District's contact information is as follows: Mr. John Marshall, Superintendent, 2820 State Route 226, Bradford, New York 14815, telephone (607) 583-4616, email: <u>imarshall@bradfordesd.org</u>.

Additional copies of the Notice of Sale and the Official Statement may be obtained upon request from the offices of Fiscal Advisors & Marketing, Inc., telephone number (315) 752-0051, or at <a href="https://www.fiscaladvisors.com">www.fiscaladvisors.com</a>

BRADFORD CENTRAL SCHOOL DISTRICT

**Dated: July 2, 2025** 

President Board of Education Bradford Central School District

## GENERAL FUND

## **Balance Sheets**

Fiscal Years Ending June 30:	<u>2020</u>	<u>2021</u>	<u>2022</u>	<u>2023</u>	<u>2024</u>
ASSETS  Cash & Cash Equivalents Receivables Due from Other Funds Due from Other Governments Inventories Prepaid Expenditures	\$ 3,147,271 505,755 287,178	\$ 3,494,525 531,637 325,853	\$ 3,895,361 593,032 678,779	\$ 4,912,365 510,970 829,463 - -	\$ 5,167,388 736,675 659,127
TOTAL ASSETS	\$ 3,940,204	\$ 4,352,015	\$ 5,167,172	\$ 6,252,798	\$ 6,563,190
LIABILITIES AND FUND EQUITY Accounts Payable Accrued Liabilities Due to Other Funds Other Liabilities Due to Other Governments Due to Teachers' Retirement System Due to Employees' Retirement System Unearned Revenue  TOTAL LIABILITIES	\$ 149,721 13,711 2,284 205,402 21,569 392,687	\$ 212,623 3,076 2,892 2,696 229,081 32,592 33,725 516,685	\$ 48,812 37,703 3,011 412 255,894 25,874 32,846 404,552	\$ 264,992 17,238 7,148 3,291 412 282,399 25,734 30,132	\$ 124,727 34,556 1,452,974 2,767 412 275,020 29,563 14,206
FUND EQUITY Nonspendable: Restricted: Assigned Unassigned TOTAL FUND EQUITY	\$ 2,160,713 450,891 935,913 3,547,517	\$ 2,728,305 321,488 785,537 3,835,330	\$ 139,666 3,483,916 378,061 760,977 4,762,620	\$ 184,391 4,181,857 473,966 781,238 5,621,452	\$ 212,518 3,055,085 948,265 413,097 4,628,965
TOTAL LIABILITIES & FUND EQUITY	\$ 3,940,204	\$ 4,352,015	\$ 5,167,172	\$ 6,252,798	\$ 6,563,190

Source: Audited financial reports of the School District. This Appendix is not itself audited.

GENERAL FUND

Revenues, Expenditures and Changes in Fund Balance

Fiscal Years Ending June 30:	<u>2019</u>	<u>2020</u>	<u>2021</u>	<u>2022</u>	<u>2023</u>
REVENUES  Real Property Taxes & Tax Items Other Tax Items Charges for Services Use of Money & Property Sale of Property and	\$ 2,349,660 - 15,341	\$ 2,394,023 500 8,291	\$ 2,478,151 1,000 4,903	\$ 2,212,010 316,926 1,000 5,911	\$ 2,293,017 298,822 2,500 29,170
Compensation for Loss Miscellaneous Interfund Revenues	4,167 248,371	290 201,300	4,208 173,517	644 204,524	7,749 197,766
Revenues from State Sources Revenues from Federal Sources	5,995,262 163,139	5,761,063 137,360	5,944,531 212,745	6,306,528 96,627	6,225,476 71,719
Total Revenues	\$ 8,775,940	\$ 8,502,827	\$ 8,819,055	\$ 9,144,170	\$ 9,126,219
Other Sources: Interfund Transfers	53,440	53,440	25,000	25,000	25,000
Total Revenues and Other Sources	8,829,380	8,556,267	8,844,055	9,169,170	9,151,219
EXPENDITURES General Support Instruction Pupil Transportation Community Services Employee Benefits Debt Service Total Expenditures	\$ 1,057,507 3,614,242 678,825 - 1,516,051 1,377,607 \$ 8,244,232	\$ 1,202,522 3,520,912 505,099 1,513,849 1,328,358 \$ 8,070,740	\$ 1,194,905 3,623,337 683,822 - 1,556,755 1,477,434 \$ 8,536,253	\$ 1,266,580 3,196,795 614,440 - 1,576,809 1,560,928 \$ 8,215,552	\$ 1,355,554 3,237,723 730,882 - 1,568,525 1,370,678 \$ 8,263,362
Other Uses: Interfund Transfers	30,495	23,031	19,989	26,328	29,025
Total Expenditures and Other Uses	8,274,727	8,093,771	8,556,242	8,241,880	8,292,387
Excess (Deficit) Revenues Over Expenditures	554,653	462,496	287,813	927,290	858,832
FUND BALANCE Fund Balance - Beginning of Year Prior Period Adjustments (net)	2,530,368	3,085,021	3,547,517	3,835,330	4,762,620
Fund Balance - End of Year	\$ 3,085,021	\$ 3,547,517	\$ 3,835,330	\$ 4,762,620	\$ 5,621,452

Source: Audited financial reports of the School District. This Appendix is not itself audited.

GENERAL FUND

Revenues, Expenditures and Changes in Fund Balance - Budget and Actual

Fiscal Years Ending June 30:		2024	2025	2026		
	Adopted	Final		Adopted	Adopted	
REVENUES	Budget	Budget	Actual	<u>Budget</u>	Budget	
Real Property Taxes & Tax Items	\$ 2,681,317	\$ 2,681,317	\$ 2,683,185	\$ 2,800,406	\$ 2,961,351	
Other Tax Items	-	-	· · · · <del>-</del>	· · · · -	-	
Charges for Services	1,000	1,000	3,750	1,000	1,000	
Use of Money & Property Sale of Property and	5,000	5,000	99,769	18,000	103,000	
Compensation for Loss Miscellaneous	170,000	170,000	17,324	170,000	150,000	
Interfund Revenues	1/0,000	1 /0,000	146,966	1 /0,000	150,000	
Revenues from State Sources	6,286,301	6,286,301	6,448,223	6,373,090	6,448,424	
Revenues from Federal Sources	55,000	55,000	30,941	34,000	25,000	
Total Revenues	\$ 9,198,618	\$ 9,198,618	\$ 9,430,158	\$ 9,396,496	\$ 9,688,775	
Other Sources:						
Interfund Transfers	25,000	25,000	25,000	16,000	10,000	
Total Revenues and Other Sources	9,223,618	9,223,618	9,455,158	9,412,496	9,698,775	
EXPENDITURES						
General Support	\$ 1,439,205	\$ 1,461,629	\$ 1,247,443	\$ 1,591,418	\$ 1,427,525	
Instruction	4,488,575	4,411,361	3,827,110	4,832,278	5,054,363	
Pupil Transportation Community Services	552,770	605,663	532,098	610,647	656,038	
Employee Benefits	1,888,921	1,888,921	1,617,545	1,944,700	2,021,129	
Debt Service	1,362,147	1,417,884	1,417,883	1,311,371	1,090,384	
Total Expenditures	\$ 9,731,618	\$ 9,785,458	\$ 8,642,079	\$ 10,290,414	\$ 10,249,439	
Other Uses:						
Interfund Transfers	37,000	1,805,568	1,805,566	37,000	37,000	
Total Expenditures and Other Uses	9,768,618	11,591,026	10,447,645	10,327,414	10,286,439	
Excess (Deficit) Revenues Over						
Expenditures	(545,000)	(2,367,408)	(992,487)	(914,918)	(587,664)	
FUND BALANCE	545,000	2 2 6 7 4 6 9	5 (01 450	014.010	507.664	
Fund Balance - Beginning of Year Prior Period Adjustments (net)	545,000	2,367,408	5,621,452	914,918	587,664	
Fund Balance - End of Year	\$ -	\$ -	\$ 4,628,965	\$ -	\$ -	

Source: Audited financial report and budgets of the School District. This Appendix is not itself audited.

## BONDED DEBT SERVICE

Fiscal	Year
Enc	ling

June 30th	F	Principal		Interest		Total
2026	\$	570,000	\$	202,383.75	\$	772,383.75
2027		515,000		183,398.75		698,398.75
2028		365,000		166,893.75		531,893.75
2029		375,000		150,143.75		525,143.75
2030		400,000		132,712.50		532,712.50
2031		405,000		114,281.25		519,281.25
2032		430,000		95,296.88		525,296.88
2033		450,000		75,093.75		525,093.75
2034		470,000		53,912.50		523,912.50
2035		360,000		33,500.00		393,500.00
2036		80,000		15,500.00		95,500.00
2037		85,000		11,500.00		96,500.00
2038		85,000		7,250.00		92,250.00
2039		60,000		3,000.00		63,000.00

TOTALS \$ 4,650,000 \$ 1,244,866.88 \$ 5,894,866.88

## **CURRENT BONDS OUTSTANDING**

Fiscal Year				2011*						
Ending		QZAB Bonds								
June 30th	P	rincipal	Total							
2026	\$	170,000	\$	2,040.00	\$	172,040.00				
2027		170,000		680.00		170,680.00				
TOTAL	\$	340,000	\$	2,720.00	\$	342,720.00				

<sup>\*</sup> The District receives a direct federal subsidy on the interest portion of this bond. The figures shown above take into account such subsidy.

Fiscal Year Ending June 30th	I	Principal	2013 Reconstruction Interest	n	Total	 Principal	F	2015 Refunding Bonds Interest	Total
2026	\$	70,000	\$ 2,450.0	) \$	72,450.00	\$ 70,000	\$	22,893.75	\$ 92,893.75
2027		<u>-</u>		_	· -	75,000		20,718.75	95,718.75
2028		-		-	-	80,000		18,393.75	98,393.75
2029		-		-	-	80,000		15,893.75	95,893.75
2030		-		-	-	85,000		13,212.50	98,212.50
2031		-		-	-	80,000		10,531.25	90,531.25
2032		-		-	-	85,000		7,796.88	92,796.88
2033		-		-	-	90,000		4,843.75	94,843.75
2034		-		-	_	95,000		1,662.50	96,662.50
TOTAL	\$	70,000	\$ 2,450.00	) \$	72,450.00	\$ 740,000	\$	115,946.88	\$ 855,946.88
Fiscal Year			2022 DASNY	r				2024 DASNY	
Ending		2	017 Capital Pro	ject			202	22 Capital Project	
June 30th	I	Principal	Interest		Total	Principal		Interest	Total
2026	\$	210,000	\$ 129,000.0	\$	339,000.00	\$ 50,000	\$	46,000.00	\$ 96,000.00
2027		220,000	118,500.0	)	338,500.00	50,000		43,500.00	93,500.00
2028		230,000	107,500.0	)	337,500.00	55,000		41,000.00	96,000.00
2029		240,000	96,000.0	)	336,000.00	55,000		38,250.00	93,250.00
2030		255,000	84,000.0	)	339,000.00	60,000		35,500.00	95,500.00
2031		265,000	71,250.0	)	336,250.00	60,000		32,500.00	92,500.00
2032		280,000	58,000.0	)	338,000.00	65,000		29,500.00	94,500.00
2033		290,000	44,000.0	)	334,000.00	70,000		26,250.00	96,250.00
2034		305,000	29,500.0	)	334,500.00	70,000		22,750.00	92,750.00
2035		285,000	14,250.0	00	299,250.00	75,000		19,250.00	94,250.00
2036		-		-	-	80,000		15,500.00	95,500.00
2037		_		-	-	85,000		11,500.00	96,500.00
2038		-		-	-	85,000		7,250.00	92,250.0
2039		-		-	-	 60,000		3,000.00	63,000.00
TOTAL	\$	2,580,000	\$ 752,000.0	) \$	3,332,000.00	\$ 920,000	\$	371,750.00	\$ 1,291,750.00

#### MATERIAL EVENT NOTICES

In accordance with the provisions of Rule 15c2-12, as the same may be amended or officially interpreted from time to time (the "Rule"), promulgated by the Commission pursuant to the Securities Exchange Act of 1934, the District has agreed to provide or cause to be provided, in a timely manner not in excess of ten (10) business days after the occurrence of the event, during the period in which the Notes are outstanding, to the EMMA system of the Municipal Securities Rulemaking Board ("MSRB") or any other entity designated or authorized by the Commission to receive reports pursuant to the Rule, notice of the occurrence of any of the following events with respect to the Notes:

- (a) principal and interest payment delinquencies
- (b) non-payment related defaults, if material
- (c) unscheduled draws on debt service reserves reflecting financial difficulties
- (d) in the case of credit enhancement, if any, provided in connection with the issuance of the securities, unscheduled draws on credit enhancements reflecting financial difficulties
- (e) substitution of credit or liquidity providers, or their failure to perform
- (f) adverse tax opinions, the issuance by the Internal Revenue Service of proposed or final determinations of taxability, Notices of Proposed Issue (IRS Form 5701 TEB) or other material notices or determinations with respect to the tax status of the securities, or other material events affecting the tax status of the Notes
- (g) modifications to rights of security holders, if material
- (h) note calls, if material and tender offers
- (i) defeasances
- (j) release, substitution, or sale of property securing repayment of the securities
- (k) rating changes
- (l) bankruptcy, insolvency, receivership or similar event of the District
- (m) the consummation of a merger, consolidation, or acquisition involving the District or the sale of all or substantially all of the assets of the District, other than in the ordinary course of business, the entry into a definitive agreement to undertake such an action or the termination of a definitive agreement relating to any such actions, other than pursuant to its terms, if material
- (n) appointment of a successor or additional trustee or the change of name of a trustee, if material
- (o) incurrence of a financial obligation of the District, if material, or agreement to covenants, events of default, remedies, priority rights, or other similar terms of a financial obligation of the School District, any of which affect security holders, if material; and
- (p) default, event of acceleration, termination event, modification of terms, or other similar events under the terms of a financial obligation of the District, any of which reflect financial difficulties.

Event (c) is included pursuant to a letter from the SEC staff to the National Association of Bond Lawyers dated September 19, 1995. However, event (c) is not applicable, since no "debt service reserves" will be established for the Notes.

With respect to event (d) the District does not undertake to provide any notice with respect to credit enhancement added after the primary offering of the Notes.

With respect to event (l) above, the event is considered to occur when any of the following occur: the appointment of a receiver, fiscal agent or similar officer for the District in a proceeding under the U.S. Bankruptcy Code or in any other proceeding under state or federal law in which a court or government authority has assumed jurisdiction over substantially all of the assets or business of the District, or if such jurisdiction has been assumed by leaving the existing governing body and officials or officers in possession but subject to the supervision and orders of a court or governmental authority, or the entry of an order confirming a plan of reorganization, arrangement or liquidation by a court or governmental authority having supervision or jurisdiction over substantially all of the assets or business of the District.

With respect to events (o) and (p), the term "financial obligation" means a (i) debt obligation; (ii) derivative instrument entered into in connection with, or pledged as security or a source of payment for, an existing or planned debt obligation; or (iii) guarantee of (i) or (ii). The term "financial obligation" shall not include municipal securities as to which a final official statement has been provided to the Municipal Securities Rulemaking Board consistent with the Rule.

The District has agreed to provide, or cause to be provided, during the period in which the Notes are outstanding in a timely manner, to EMMA or any other entity designated or authorized by the SEC to receive reports pursuant to the Rule, notice of its failure to provide the material event notices described above, if any, on or before the date specified.

The District may from time to time choose to provide notice of the occurrence of certain other events, in addition to those listed above, if the District determines that any such other event is material with respect to the Notes; but the District does not undertake to commit to provide any such notice of the occurrence of any material event except those events listed above.

The District reserves the right to terminate its obligation to provide the aforedescribed notices of material events, as set forth above, if and when the District no longer remains an obligated person with respect to the Notes within the meaning of the Rule. The District acknowledges that its undertaking pursuant to the Rule described under this heading is intended to be for the benefit of the holders of the Notes (including holders of beneficial interests in the Notes). The right of holders of the Notes to enforce the provisions of the undertaking will be limited to a right to obtain specific enforcement of the District's obligations under its material event notices undertaking and any failure by the District to comply with the provisions of the undertaking will neither be a default with respect to the Notes nor entitle any holder of the Notes to recover monetary damages.

The District reserves the right to modify from time to time the specific types of information provided or the format of the presentation of such information, to the extent necessary or appropriate in the judgment of the District; provided that the District agrees that any such modification will be done in a manner consistent with the Rule.

THE REMAINDER OF THIS PAGE IS INTENTIONALLY LEFT BLANK

## BRADFORD CENTRAL SCHOOL DISTRICT STEUBEN AND SCHUYLER COUNTIES, NEW YORK

## FINANCIAL STATEMENTS AND OTHER FINANCIAL INFORMATION

**JUNE 30, 2024** 

## BRADFORD CENTRAL SCHOOL DISTRICT

## **BASIC FINANCIAL STATEMENTS**

For Year Ended June 30, 2024



## TABLE OF CONTENTS

	Pages
Independent Auditors' Report	1 - 3
Management's Discussion and Analysis (Unaudited)	4 - 13
Basic Financial Statements:	
Statement of Net Position	14
Statement of Activities	15
Balance Sheet - Governmental Funds	16
Statement of Revenues, Expenditures, and Changes in Fund Balances - Governmental Funds	17
Reconciliation of Governmental Funds Statement of Revenues, Expenditures, and Changes in Fund Balances of Governmental Funds to Statement of Activities	18
Statement of Fiduciary Net Position and Statement of Changes in Fiduciary Net Position	19
Notes to the Basic Financial Statements:	20 - 48
Required Supplementary Information:	
Schedule of Changes in District's Total OPEB Liability and Related Ratio	49
Schedule of the District's Proportionate Share of the Net Pension Liability	50
Schedule of District Contributions	51
Schedule of Revenues, Expenditures and Changes in Fund Balance - Budget (Non-GAAP Basis) and Actual - General Fund	52 - 53
Supplementary Information:	
Schedule of Change from Adopted Budget to Final Budget and the Real Property	
Tax Limit	54
Capital Projects Fund Schedule of Project Expenditures	55
Combining Balance Sheet - Nonmajor Governmental Funds	56
Combining Statement of Revenues, Expenditures and Changes in Fund Balances - Nonmajor Governmental Funds	57
Net Investment in Capital Assets/Right to Use Assets	58
Schedule of Expenditures of Federal Awards	59
Report on Internal Control Over Financial Reporting and on Compliance and Other Matters Based on an Audit of Financial Statements Performed in Accordance with Government Auditing Standards	60 - 61



#### INDEPENDENT AUDITORS' REPORT

To the Board of Education Bradford Central School District, New York

#### **Report on the Audit of the Financial Statements**

## **Opinions**

We have audited the financial statements of the governmental activities, each major fund, and the aggregate remaining fund information of Bradford Central School District, New York, as of and for the year ended June 30, 2024, and the related notes to the financial statements, which collectively comprise the District's basic financial statements as listed in the table of contents.

In our opinion, the accompanying financial statements present fairly, in all material respects, the respective financial position of the governmental activities, each major fund, and the aggregate remaining fund information of the Bradford Central School District, New York, as of June 30, 2024, and the respective changes in financial position and, where applicable, cash flows thereof for the year then ended in accordance with accounting principles generally accepted in the United States of America.

## **Basis for Opinions**

We conducted our audit in accordance with auditing standards generally accepted in the United States of America (GAAS) and the standards applicable to financial audits contained in *Government Auditing Standards*, issued by the Comptroller General of the United States. Our responsibilities under those standards are further described in the Auditor's Responsibilities for the Audit of the Financial Statements section of our report. We are required to be independent of Bradford Central School District and to meet our other ethical responsibilities, in accordance with the relevant ethical requirements relating to our audit. We believe that the audit evidence we have obtained is sufficient and appropriate to provide a basis for our audit opinions.

## Responsibilities of Management for the Financial Statements

Bradford Central School District's management is responsible for the preparation and fair presentation of the financial statements in accordance with accounting principles generally accepted in the United States of America, and for the design, implementation, and maintenance of internal control relevant to the preparation and fair presentation of financial statements that are free from material misstatement, whether due to fraud or error.

In preparing the financial statements, management is required to evaluate whether there are conditions or events, considered in the aggregate, that raise substantial doubt about the District's ability to continue as a going concern for twelve months beyond the financial statement date, including any currently known information that may raise substantial doubt shortly thereafter.

## Auditor's Responsibilities for the Audit of the Financial Statements

Our objectives are to obtain reasonable assurance about whether the financial statements as a whole are free from material misstatement, whether due to fraud or error, and to issue an auditor's report that includes our opinions. Reasonable assurance is a high level of assurance but is not absolute assurance and therefore is not a guarantee that an audit conducted in accordance with GAAS and *Government Auditing Standards* will always detect a material misstatement when it exists. The risk of not detecting a material misstatement resulting from fraud is higher than for one resulting from error, as fraud may involve collusion, forgery, intentional omissions, misrepresentations, or the override of internal control. Misstatements are considered material if there is a substantial likelihood that, individually or in the aggregate, they would influence the judgment made by a reasonable user based on the financial statements.

In performing an audit in accordance with GAAS and Government Auditing Standards, we:

- Exercise professional judgment and maintain professional skepticism throughout the audit.
- Identify and assess the risks of material misstatement of the financial statements, whether due to fraud or error, and design and perform audit procedures responsive to those risks. Such procedures include examining, on a test basis, evidence regarding the amounts and disclosures in the financial statements.
- Obtain an understanding of internal control relevant to the audit in order to design audit procedures that are appropriate in the circumstances, but not for the purpose of expressing an opinion on the effectiveness of the District's internal control. Accordingly, no such opinion is expressed.
- Evaluate the appropriateness of accounting policies used and the reasonableness of significant accounting estimates made by management, as well as evaluate the overall presentation of the financial statements.
- Conclude whether, in our judgment, there are conditions or events, considered in the aggregate, that raise substantial doubt about the District's ability to continue as a going concern for a reasonable period of time.

We are required to communicate with those charged with governance regarding, among other matters, the planned scope and timing of the audit, significant audit findings, and certain internal control—related matters that we identified during the audit.

#### Required Supplementary Information

Accounting principles generally accepted in the United States of America require that the management's discussion and analysis, schedule of changes in District's total OPEB liability and related ratio, schedule of the District's proportionate share of the net pension liability, schedule of District contributions, and budgetary comparison information on pages 4-13 and 49-53 be presented to supplement the basic financial statements. Such information is the responsibility of management and, although not a part of the basic financial statements, is required by the Governmental Accounting Standards Board who considers it to be an essential part of financial reporting for placing the basic financial statements in an appropriate operational, economic, or historical context. We have applied certain limited procedures to the required supplementary information in accordance with auditing standards generally accepted in the United States of America, which consisted of inquiries of management about the methods of preparing the information and comparing the information for consistency with management's responses to our inquiries, the basic financial statements, and other knowledge we obtained during our audit of the basic financial statements. We do not express an opinion or provide any assurance on the information because the limited procedures do not provide us with sufficient evidence to express an opinion or provide any assurance.

## Supplementary Information

Our audit was conducted for the purpose of forming opinions on the financial statements that collectively comprise Bradford Central School District's basic financial statements. The accompanying supplemental information as listed in the table of contents and schedule of expenditures of federal awards, as required by Title 2 U.S. Code of Federal Regulations, Part 200, Uniform Administrative Requirements, Cost Principles, and Audit Requirements for Federal Awards are presented for purposes of additional analysis and are not a required part of the basic financial statements.

The accompanying supplementary information as listed in the table of contents and schedule of expenditures of federal awards is the responsibility of management and was derived from and relates directly to the underlying accounting and other records used to prepare the basic financial statements. Such information has been subjected to the auditing procedures applied in the audit of the basic financial statements and certain additional procedures, including comparing and reconciling such information directly to the underlying accounting and other records used to prepare the basic financial statements or to the basic financial statements themselves, and other additional procedures in accordance with auditing standards generally accepted in the United States of America. In our opinion, the supplementary information as listed in the table of contents and schedule of expenditures of federal awards is fairly stated, in all material respects, in relation to the basic financial statements as a whole.

## Other Reporting Required by Government Auditing Standards

In accordance with *Government Auditing Standards*, we have also issued our report dated September 25, 2024 on our consideration of Bradford Central School District's internal control over financial reporting and on our tests of its compliance with certain provisions of laws, regulations, contracts, and grant agreements and other matters. The purpose of that report is solely to describe the scope of our testing of internal control over financial reporting and compliance and the results of that testing, and not to provide an opinion on the effectiveness of internal control over financial reporting or on compliance. That report is an integral part of an audit performed in accordance with *Government Auditing Standards* in considering Bradford Central School District's internal control over financial reporting and compliance.

Mengel, Metzger, Barn & Co. LLP

Rochester, New York September 25, 2024

#### **Bradford Central School District**

## Management's Discussion and Analysis

## For the Fiscal Year Ended June 30, 2024

The following is a discussion and analysis of the School District's financial performance for the fiscal year ended June 30, 2024. This section is a summary of the School District's financial activities based on currently known facts, decisions, and/or conditions. It is also based on both the government-wide and fund-based financial statements. The results of the current year are discussed in comparison with the prior year, with an emphasis placed on the current year. This section is only an introduction and should be read in conjunction with the School District's financial statements, which immediately follow this section.

#### **Financial Highlights**

At the close of the fiscal year, the total assets plus deferred outflows (what the district owns) exceeded its total liabilities plus deferred inflows (what the district owes) by \$8,662,166 (net position) an increase of \$1,305,805 from the prior year.

General revenues, which include State and Federal Aid and Property Taxes, accounted for \$9,549,770, or 90% of all revenues. Program specific revenues, in the form of Charges for Services and Operating Grants and Contributions, accounted for \$1,079,473, or 10% of total revenues.

As of the close of the fiscal year, the School District's governmental funds reported combined fund balances of \$6,293,527, an increase of \$902,826 in comparison with the prior year.

#### **Overview of the Financial Statements**

This management's discussion and analysis is intended to serve as an introduction to the School District's basic financial statements. The School District's basic financial statements are comprised of three components: (1) government-wide financial statements, (2) fund financial statements and (3) notes to the financial statements. This report also contains individual fund statements and schedules in addition to the basic financial statements.

Government-Wide Financial Statements

The *government-wide financial statements* are designed to provide readers with a broad overview of the School District's finances, in a manner similar to a private-sector business.

The *statement of net position* presents information on all of the School District's assets plus deferred outflow of resources and liabilities plus deferred inflow of resources, with the difference between the two reported as *net position*. Over time, increases or decreases in net position may serve as a useful indicator of whether the financial position of the School District is improving or deteriorating.

The *statement of activities* presents information showing how the government's net position changed during the most recent fiscal year. All changes in net position are reported as soon as the underlying event giving rise to the change occurs, regardless of the timing of related cash flows.

The *governmental* activities of the School District include instruction, pupil transportation, cost of food sales, general administrative support, community service, and interest on long-term debt.

The government-wide financial statements can be found on the pages immediately following this section as the first two pages of the basic financial statements.

#### Fund Financial Statements

A *fund* is a grouping of related accounts that is used to maintain control over resources that have been segregated for specific activities or objectives. The School District, like other state and local governments, uses fund accounting to ensure and demonstrate compliance with finance related legal requirements. All the funds of the School District can be divided into two categories: governmental funds and fiduciary funds.

Governmental funds are used to account for essentially the same functions reported as governmental activities in the government-wide financial statements. However, unlike the government-wide financial statements, governmental fund financial statements focus on near-term inflows and outflows of spendable resources, as well as on balances of spendable resources available at the end of the fiscal year. Such information may be useful in evaluating the School District's near-term financing requirements.

Because the focus of governmental funds is narrower than that of the government-wide financial statements, it is useful to compare the information presented for *governmental funds* with similar information presented for *governmental activities* in the government-wide financial statements. By doing so, readers may better understand the long-term impact of the government's near-term financing decisions. Both the governmental fund balance sheet and the governmental fund statement of revenues, expenditures, and changes in fund balances provide a reconciliation to facilitate this comparison between *governmental funds* and *governmental activities*.

The School District maintains six individual governmental funds: General Fund, Special Aid Fund, School Lunch Fund, Miscellaneous Special Revenue Fund, Debt Service Fund, and Capital Projects Fund. Information is presented separately in the governmental fund balance sheet and in the governmental fund statement of revenues, expenditures, and changes in fund balances for the general fund, the special aid fund, and the capital projects fund which are reported as major funds. Data for the debt service fund, miscellaneous special revenue, and the school lunch fund are aggregated into a single column and reported as non-major funds.

The School District adopts, and voters approve an annual budget for its General Fund. A budgetary comparison statement has been provided for the General Fund within the basic financial statements to demonstrate compliance with the budget.

The *Fiduciary Funds* are used to account for assets held by the School District in an agency capacity which accounts for assets held by the School District on behalf of others. Fiduciary funds are not reflected in the government-wide financial statement because the resources of these funds are *not* available to support the School District's programs.

The financial statements for the governmental and fiduciary funds can be found in the basic financial statement section of this report.

Major Feature of the District-Wide and Fund Financial Statements						
	Government-Wide	Fund Financia	al Statements			
	<b>Statements</b>	Governmental Funds	<u>Fiduciary Funds</u>			
Scope	Entire District (except fiduciary funds)	The activities of the School District that are not proprietary or fiduciary, such as special education, scholarship programs, and building maintenance	Instances in which the School District administers resources on behalf of someone else, such as student activities monies			
Required financial statements	Statement of net position Statement of activities	Balance sheet Statement of revenues, expenditures, and changes in fund balance	Statement of fiduciary net position statement of changes in fiduciary net position			
Accounting basis and measurement focus	Accrual accounting and economic resources focus	Modified accrual accounting and current financial focus	Accrual accounting and economic resources focus			
Type of asset/liability information	All assets and liabilities, both financial and capital, short-term and long-term	Generally, assets expected to be used up and liabilities that come due during the year or soon thereafter; no capital assets or long-term liabilities included	All assets and liabilities, both short-term and long-term; funds do not currently contain capital assets, although they can			
Type of inflow/outflow information	All revenues and expenses during year, regardless of when cash is received or paid	Revenues for which cash is received during or soon after the end of the year; expenditures when goods or services have been received and the related liability is due and payable	All additions and deductions during the year, regardless of when cash is received or paid			

#### Notes to the Financial Statements

The notes provide additional information that is essential to a full understanding of the data provided in the government-wide and fund financial statements. The notes to the financial statements can be found following the basic financial statement section of this report.

## **Government-Wide Statements**

The government-wide statements report information about the District as a whole using accounting methods similar to those used by private-sector companies. The statement of net position includes all the School District's assets and liabilities. All the current year's revenues and expenses are accounted for in the statement of activities regardless of when cash is received or paid.

The two government-wide statements report the District's net position and how they have changed. Net position, the difference between the District's assets plus deferred outflow of resources and liabilities plus deferred inflow of resources, is one way to measure the District's financial health or position. Over time, increases or decreases in the District's net position are an indicator of whether its financial position is improving or deteriorating, respectively. Additional non-financial factors such as changes in the District's property tax base and the condition of the school buildings and facilities must also be considered to assess the District's overall health.

All the District's services are reported in the government-wide financial statements as governmental activities. Most of the District's basic services are included here, such as regular and special education, transportation, and administration. Property taxes, federal and state aid, and investment earnings finance most of these activities.

## Financial Analysis of the School District as a Whole

## **Net Position**

The District's combined net position was larger on June 30, 2024 than the year before, increasing 18% to \$8,662,166 as shown in the table below.

				Total	
	Governmen	ntal Activities	<b>Variance</b>		
ASSETS:	2024	2023			
Current and Other Assets	\$ 8,204,852	\$ 7,169,682	\$	1,035,170	
Capital Assets	17,629,054	17,424,734		204,320	
<b>Total Assets</b>	\$ 25,833,906	\$ 24,594,416	\$	1,239,490	
DEFERRED OUTFLOWS OF RESOURCES:					
Deferred Outflows of Resources	\$ 2,996,233	\$ 3,486,397	\$	(490,164)	
LIABILITIES:					
Long-Term Debt Obligations	\$ 14,250,439	\$ 14,405,972	\$	(155,533)	
Other Liabilities	1,963,534	1,828,063		135,471	
<b>Total Liabilities</b>	\$ 16,213,973	\$ 16,234,035	\$	(20,062)	
DEFERRED INFLOWS OF RESOURCES:					
Deferred Inflows of Resources	\$ 3,954,000	\$ 4,490,417	\$	(536,417)	
NET POSITION:					
Net Investment in Capital Assets	\$ 12,182,752	\$ 11,096,797	\$	1,085,955	
Restricted For,					
Employment Retirement System	487,256	479,277		7,979	
Capital Reserve	1,976,809	3,162,368		(1,185,559)	
Other Purposes	623,610	574,003		49,607	
Unrestricted	(6,608,261)	(7,956,084)		1,347,823	
<b>Total Net Position</b>	\$ 8,662,166	\$ 7,356,361	\$	1,305,805	

#### **Key Variances**

- Current and Other Assets increased \$1,035,170 as a result of recent capital projects.
- Net Investment in Capital Assets increased \$1,085,955 as a result of recent capital projects.
- Capital Reserve decreased \$1,185,559 as a result of use of reserves for capital project, bus purchase and repairs
- Unrestricted Net Position increased \$1,347,823 as a result of receipt capital projects.

The District's financial position is the product of many factors.

By far, the largest component of the School District's net position reflects its investment in capital assets, less any related debt used to acquire those assets that is still outstanding. The School District uses these capital assets to provide services to the students and consequently, these assets are not available for future spending. Although the School District's investment in its capital assets is reported net of related debt, it should be noted that the resources needed to repay this debt must be provided from other sources, since the capital assets themselves cannot be used to liquidate these liabilities.

There are three restricted net asset balances: Employment Retirement System, Capital Reserve, and Other Purposes. The remaining balance is unrestricted net position with a deficit of \$6,608,261.

## **Changes in Net position**

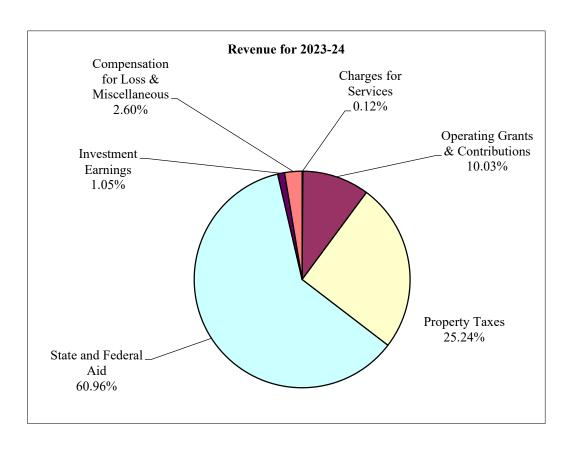
The District's total revenue decreased to \$10,629,243 State and federal aid, 61%, and property taxes, 25%, accounted for most of the District's revenue. The remaining 14% of the revenue comes from operating grants, charges for services, investment earnings, compensation for loss, and miscellaneous revenues.

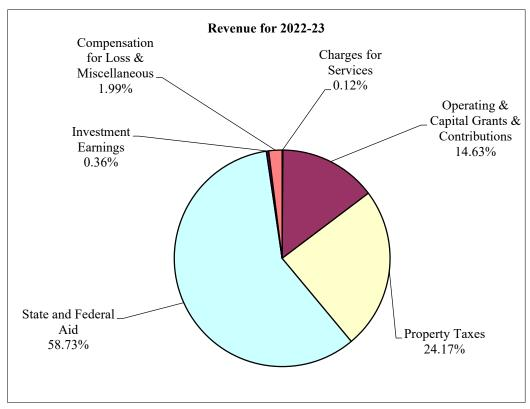
The total cost of all the programs and services increased to \$9,323,438. The District's expenses are predominately related to education and caring for the students (Instruction) 66%. General support, which included expenses associated with the operation, maintenance and administration of the District, accounted for 17% of the total costs. See table below:

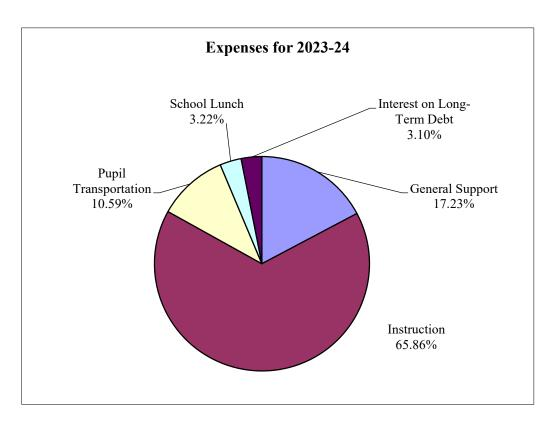
						Total
	<b>Governmental Activities</b>				<b>Variance</b>	
		<u>2024</u>		<u>2023</u>		
REVENUES:						
<u> Program - </u>						
Charges for Service	\$	13,062	\$	13,271	\$	(209)
Operating Grants & Contributions		1,066,411		1,217,851		(151,440)
Capital Grants & Contributions				350,000		(350,000)
Total Program	\$	1,079,473	\$	1,581,122	\$	(501,649)
General -						_
Property Taxes	\$	2,683,185	\$	2,591,839	\$	91,346
State and Federal Aid		6,479,164		6,297,195		181,969
Investment Earnings		111,113		38,306		72,807
Compensation for Loss		17,324		7,749		9,575
Miscellaneous		258,984		205,672		53,312
Total General	\$	9,549,770	\$	9,140,761	\$	409,009
TOTAL REVENUES	\$	10,629,243	\$	10,721,883	\$	(92,640)
EXPENSES:						
General Support	\$	1,606,179	\$	1,901,693	\$	(295,514)
Instruction		6,140,565		5,295,683		844,882
Pupil Transportation		987,067		1,005,123		(18,056)
School Lunch		300,353		275,552		24,801
Interest		289,274		356,751		(67,477)
TOTAL EXPENSES	\$	9,323,438	\$	8,834,802	\$	488,636
CHANGE IN NET POSITION	\$	1,305,805	\$	1,887,081		
NET POSITION, BEGINNING						
OF YEAR		7,356,361		5,469,280		
NET POSITION, END OF YEAR	\$	8,662,166	\$	7,356,361		

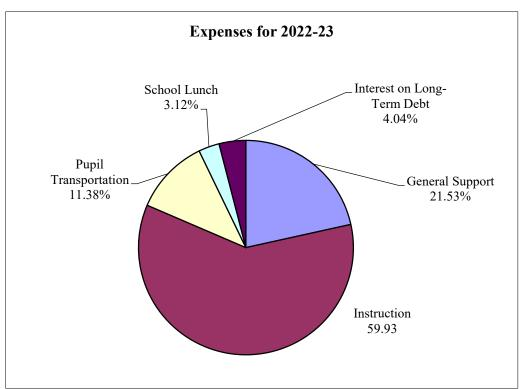
## **Key Variances**

- Capital Grants & Contributions decreased \$350,000 as a result of expiration of federal stimulus funds.
- Instruction increased \$844,882 as a result of regular contractual increases plus positions previously paid with federal stimulus funds returning to the general fund.









## Financial Analysis of the School District's Funds

The financial performance of the District as a whole is reflected in its governmental funds. As the District completed the year, its governmental funds reported combined fund balances of \$6,293,527 which is more than last year's ending fund balance of \$5,390,701.

The General Fund is the chief operating fund of the District. At the end of the current year, the total fund balance of the General Fund was \$4,628,965. Fund balance for the General Fund decreased by \$992,487 compared with the prior year. See table below:

			Total
<b>General Fund Balances:</b>	<u>2024</u>	<u>2023</u>	<b>Variance</b>
Nonspendable	\$ 212,518	\$ 184,391	\$ 28,127
Restricted	3,055,085	4,181,857	(1,126,772)
Assigned	948,265	473,966	474,299
Unassigned	 413,097	781,238	 (368,141)
<b>Total General Fund Balances</b>	\$ 4,628,965	\$ 5,621,452	\$ (992,487)

## **General Fund Budgetary Highlights**

The difference between the original budget and the final amended budget was \$1,822,408. This change is attributable to \$23,966 of carryover encumbrances from the 2022-23 school year, \$268,200 for a bus purchase, \$1,500,000 for a capital project, and \$30,242 for repairs.

The key factors for budget variances in the general fund are listed below along with explanations for each.

	Budget Variance Original Vs.	
<b>Expenditure Items:</b>	Amended	Explanation for Budget Variance
		Out-of-district tuition, SRO expenditures lower than
Instructional	(\$89,164)	anticipated
		Voter approved usage of capital funds for
Transfer-Out	\$1,768,568	construction project and purchase of school buses

Revenue Items:	Budget Variance Amended Vs. Actual	Explanation for Budget Variance
Use of Money and	Actual	Explanation for Budget variance
Property	\$94,769	Interest earnings greater than anticipated
State Sources	\$161,922	State aid greater than anticipated
	Budget Variance Amended Vs.	
<b>Expenditure Items:</b>	Actual	Explanation for Budget Variance
General Support	\$137,748	Operations, maintenance, legal expenditures less than anticipated
Instructional	\$569,444	Special education costs lower than anticipated
Employee Benefits	\$271,376	Health and retirement expenditures lower than anticipated

## **Capital Asset and Debt Administration**

## **Capital Assets**

By the end of the 2024 fiscal year, the District had invested \$17,483,907 in a broad range of capital assets, including land, buildings and improvements, and machinery and equipment. The change in capital assets, net of accumulated depreciation, is reflected below:

	<u>2024</u>	<u>2023</u>		
Capital Assets				
Land	\$ 40,000	\$	40,000	
Work in Progress	5,864,082		5,055,117	
<b>Buildings and Improvements</b>	10,820,212		11,250,357	
Machinery and Equipment	 759,613		915,886	
<b>Total Capital Assets</b>	\$ 17,483,907	\$	17,261,360	
Lease Assets				
Equipment	\$ 145,147	\$	163,374	
<b>Total Lease Assets</b>	\$ 145,147	\$	163,374	

More detailed information can be found in the notes to the financial statements.

## **Long-Term Debt**

At year end, the District had \$14,250,439 in general obligation bonds and other long-term debt outstanding as follows:

<b>Type</b>	<u>2024</u>	<u>2023</u>
Serial Bonds	\$ 5,665,000	\$ 5,855,000
OPEB	7,916,272	7,655,573
Net Pension Liability	501,991	720,646
Lease Liability	30,097	46,833
Compensated Absences	 137,079	127,920
<b>Total Long-Term Obligations</b>	\$ 14,250,439	\$ 14,405,972

More detailed information can be found in the notes to the financial statements.

## **Factors Bearing on the District's Future**

- The expiration of federal stimulus funding will continue to impact on future budgets as the District works to compensate for the lost revenue.
- Chapter 97 of the Laws of 2011, Part A Property Tax Cap which established a property tax cap, continues to impact all local governments. Under this law the growth in the property tax levy, the total amount to be raised through property taxes charged on the District's taxable assessed value of property, is capped at two percent, or the rate of inflation, whichever is less, with certain exceptions. This legislation constrains the District's ability to adapt to the loss of aid or increases in various costs, including numerous State mandates
- The District's pension contribution for the Employees' Retirement System increased from 13.1% in 2024 to 15.2% in 2025. The District's pension contribution for the Teachers' Retirement System increased from 9.76% in 2024 to 10.11% in 2025.
- The Energy Performance Contract completed in 2024 will continue to generate energy savings for the District.
- The District is in the process of planning a larger project to address issues identified in its most recent Building Condition Survey. This project is expected to cost approximately \$14M and is being developed to carry no additional tax burden for residents.
- Uncertainty surrounding ever increasing healthcare insurance costs present significant fiscal concerns and will continue to impact future budgets.

## **Contacting the School District's Financial Management**

This financial report is designed to provide the District's citizens, taxpayers, customers, investors, and creditors with a general overview of the District's finances and to demonstrate the District's accountability for the money it receives. Questions concerning any of the information provided in this report or requests for additional information should be addressed to the following:

Bradford Central School District 2820 State Route 226 Bradford, New York 14815

## Statement of Net Position

## June 30, 2024

ASSETS         \$ 6,844,526           Accounts receivable         1,350,029           Inventories         10,297           Capital Assets         30,000           Land         40,000           Work in progress         5,864,082           Other capital assets (net of depreciation)         11,724,972           TOTAL ASSETS         \$ 25,833,906           DEFERRED OUTFLOWS OF RESOURCES         \$ 2,996,233           Deferred outflows of resources         \$ 2,996,233           LIABILITIES         \$ 574,668           Accounts payable         \$ 574,668           Accured liabilities         88,356           Uncarned revenues         42,528           Due to other governments         632           Due to teachers' retirement system         275,020           Due to employees' retirement system         950,000           Other liabilities         2,767           Long-Term Obligations:         2,767           Long-Term Obligations:         2,767           Due in one year         1,062,136           Due in more than one year         13,188,303           TOTAL LIABILITIES         \$ 16,213,973           DEFERRED INFLOWS OF RESOURCES           Deferred inflows of resources		overnmental <u>Activities</u>
Accounts receivable   1,350,029   Inventories   10,297   Capital Assets:   Land	ASSETS	
Inventories         10,297           Capital Assets:         40,000           Work in progress         5,864,082           Other capital assets (net of depreciation)         11,724,972           TOTAL ASSETS         \$ 25,833,906           DEFERRED OUTFLOWS OF RESOURCES           Deferred outflows of resources         \$ 2,996,233           LIABILITIES           Accounts payable         \$ 574,668           Accrued liabilities         88,356           Unearned revenues         42,528           Due to other governments         632           Due to teachers' retirement system         275,020           Due to employees' retirement system         29,563           Bond anticipation notes payable         950,000           Other liabilities         2,767           Long-Term Obligations:         2           Due in one year         1,062,136           Due in more than one year         13,188,303           TOTAL LIABILITIES         \$ 16,213,973           DEFERRED INFLOWS OF RESOURCES           Deferred inflows of resources         \$ 3,954,000           NET POSITION           Net investment in capital assets         \$ 12,182,752           Rese	<u>-</u>	\$ 6,844,526
Capital Assets:         40,000           Work in progress         5,864,082           Other capital assets (net of depreciation)         11,724,972           TOTAL ASSETS         \$25,833,906           DEFERRED OUTFLOWS OF RESOURCES           Deferred outflows of resources         \$2,996,233           CLABILITIES           Accounts payable         \$574,668           Accrued liabilities         88,356           Accrued liabilities         88,356           Unearned revenues         42,528           Due to other governments         62           Due to employees' retirement system         29,503           Bond anticipation notes payable         950,000           Other liabilities         2,767           Long-Term Obligations:         2,767           Long-Term Obligations:         3,188,303           Due in one year         1,062,136           Due in more than one year         13,188,303           TOTAL LIABILITIES         \$16,213,973           DEFERRED INFLOWS OF RESOURCES           Deferred inflows of resources         \$3,954,000           NET POSITION           Net investment in capital assets         \$12,182,752           Reserve for employee retirement s	Accounts receivable	1,350,029
Land         40,000           Work in progress         5,864,082           Other capital assets (net of depreciation)         11,724,972           TOTAL ASSETS         \$ 25,833,906           DEFERRED OUTFLOWS OF RESOURCES           Deferred outflows of resources         \$ 2,996,233           LIABILITIES           Accounts payable         \$ 574,668           Accrued liabilities         88,356           Accrued liabilities         88,356           Unearned revenues         42,528           Due to other governments         632           Due to teachers' retirement system         275,020           Due to employees' retirement system         29,563           Bond anticipation notes payable         950,000           Other liabilities         2,767           Long-Term Obligations:         2,767           Due in one year         1,062,136           Due in more than one year         13,188,303           TOTAL LIABILITIES         \$ 16,213,973           DEFERRED INFLOWS OF RESOURCES           Deferred inflows of resources         \$ 3,954,000           NET POSITION           Net investment in capital assets         \$ 12,182,752           Reserve for employee retire	Inventories	10,297
Work in progress         5,864,082           Other capital assets (net of depreciation)         11,724,972           TOTAL ASSETS         \$25,833,906           DEFERRED OUTFLOWS OF RESOURCES           Deferred outflows of resources         \$2,996,233           LIABILITIES           Accounts payable         \$574,668           Accrued liabilities         88,356           Unearned revenues         42,528           Due to other governments         632           Due to teachers' retirement system         275,020           Due to employees' retirement system         29,563           Bond anticipation notes payable         950,000           Other liabilities         2,767           Long-Term Obligations:         2,767           Due in one year         1,062,136           Due in more than one year         13,188,303           TOTAL LIABILITIES         \$16,213,973           DEFERRED INFLOWS OF RESOURCES           Deferred inflows of resources         \$3,954,000           Net investment in capital assets         \$12,182,752           Reserve for employee retirement system         487,256           Capital reserves         1,976,809           Other purposes         623,610	Capital Assets:	
Other capital assets (net of depreciation)         11,724,972           TOTAL ASSETS         \$ 25,833,906           DEFERRED OUTFLOWS OF RESOURCES           Deferred outflows of resources         \$ 2,996,233           LIABILITIES           Accounts payable         \$ 574,668           Accrued liabilities         88,356           Unearned revenues         42,528           Due to other governments         632           Due to employees' retirement system         275,020           Due to employees' retirement system         29,563           Bond anticipation notes payable         950,000           Other liabilities         2,767           Long-Term Obligations:         1,062,136           Due in one year         1,3188,303           TOTAL LIABILITIES         \$ 16,213,973           DEFERRED INFLOWS OF RESOURCES         \$ 1,2182,752           Deferred inflows of resources         \$ 3,954,000           NET POSITION         \$ 12,182,752           Reserve for employee retirement system         487,256           Capital reserves         1,976,809           Other purposes         623,610           Other purposes         623,610           Unrestricted         (6,608,261)	Land	40,000
TOTAL ASSETS         \$ 25,833,906           DEFERRED OUTFLOWS OF RESOURCES           Deferred outflows of resources         \$ 2,996,233           LIABILITIES           Accounts payable         \$ 574,668           Accrued liabilities         88,356           Unearned revenues         42,528           Due to other governments         632           Due to employees' retirement system         275,020           Due to employees' retirement system         29,563           Bond anticipation notes payable         950,000           Other liabilities         2,767           Long-Term Obligations:         1,062,136           Due in one year         1,31,88,303           TOTAL LIABILITIES         16,213,973           DEFERRED INFLOWS OF RESOURCES           Deferred inflows of resources         3,954,000           NET POSITION           Net investment in capital assets         \$ 12,182,752           Reserve for employee retirement system         487,256           Capital reserves         1,976,809           Other purposes         623,610           Unrestricted         (6,608,261)		5,864,082
DEFERRED OUTFLOWS OF RESOURCES           Deferred outflows of resources         \$ 2,996,233           LIABILITIES           Accounts payable         \$ 574,668           Accrued liabilities         88,356           Unearned revenues         42,528           Due to other governments         632           Due to teachers' retirement system         275,020           Due to employees' retirement system         29,563           Bond anticipation notes payable         950,000           Other liabilities         2,767           Long-Term Obligations:         1,062,136           Due in one year         1,062,136           Due in more than one year         13,188,303           TOTAL LIABILITIES         \$ 16,213,973           DEFERRED INFLOWS OF RESOURCES           Deferred inflows of resources         \$ 3,954,000           NET POSITION           Net investment in capital assets         \$ 12,182,752           Restricted For:         \$ 487,256           Capital reserves         1,976,809           Other purposes         623,610           Unrestricted         (6,608,261)		 11,724,972
Deferred outflows of resources         \$ 2,996,233           LIABILITIES           Accounts payable         \$ 574,668           Accrued liabilities         88,356           Unearned revenues         42,528           Due to other governments         632           Due to teachers' retirement system         275,020           Due to employees' retirement system         29,563           Bond anticipation notes payable         950,000           Other liabilities         2,767           Long-Term Obligations:         1,062,136           Due in one year         13,188,303           TOTAL LIABILITIES         13,188,303           TOTAL LIABILITIES         \$ 16,213,973           DEFERRED INFLOWS OF RESOURCES         \$ 3,954,000           NET POSITION         \$ 12,182,752           Restricted For:         \$ 1,2182,752           Reserve for employee retirement system         487,256           Capital reserves         1,976,809           Other purposes         623,610           Unrestricted         (6,608,261)	TOTAL ASSETS	\$ 25,833,906
LIABILITIES           Accounts payable         \$ 574,668           Accrued liabilities         88,356           Unearned revenues         42,528           Due to other governments         632           Due to eachers' retirement system         275,020           Due to employees' retirement system         29,563           Bond anticipation notes payable         950,000           Other liabilities         2,767           Long-Term Obligations:         3,950,000           Due in one year         1,062,136           Due in more than one year         13,188,303           TOTAL LIABILITIES         \$ 16,213,973           DEFERRED INFLOWS OF RESOURCES           Deferred inflows of resources         \$ 3,954,000           NET POSITION         \$ 12,182,752           Restricted For:         \$ 12,182,752           Reserve for employee retirement system         487,256           Capital reserves         1,976,809           Other purposes         623,610           Unrestricted         (6,608,261)	DEFERRED OUTFLOWS OF RESOURCES	
Accounts payable       \$ 574,668         Accrued liabilities       88,356         Unearned revenues       42,528         Due to other governments       632         Due to teachers' retirement system       275,020         Due to employees' retirement system       29,563         Bond anticipation notes payable       950,000         Other liabilities       2,767         Long-Term Obligations:       1,062,136         Due in one year       13,188,303         TOTAL LIABILITIES       \$ 16,213,973         DEFERRED INFLOWS OF RESOURCES         Deferred inflows of resources       \$ 3,954,000         NET POSITION         Net investment in capital assets       \$ 12,182,752         Restricted For:       8         Reserve for employee retirement system       487,256         Capital reserves       1,976,809         Other purposes       623,610         Unrestricted       (6,608,261)	Deferred outflows of resources	\$ 2,996,233
Accrued liabilities       88,356         Unearned revenues       42,528         Due to other governments       632         Due to teachers' retirement system       275,020         Due to employees' retirement system       29,563         Bond anticipation notes payable       950,000         Other liabilities       2,767         Long-Term Obligations:       3,062,136         Due in one year       1,062,136         Due in more than one year       13,188,303         TOTAL LIABILITIES       \$16,213,973         DEFERRED INFLOWS OF RESOURCES         Deferred inflows of resources       \$3,954,000         NET POSITION         Net investment in capital assets       \$12,182,752         Restricted For:       Reserve for employee retirement system       487,256         Capital reserves       1,976,809         Other purposes       623,610         Unrestricted       (6,608,261)	LIABILITIES	
Unearned revenues       42,528         Due to other governments       632         Due to teachers' retirement system       275,020         Due to employees' retirement system       29,563         Bond anticipation notes payable       950,000         Other liabilities       2,767         Long-Term Obligations:       ***         Due in one year       1,062,136         Due in more than one year       13,188,303         TOTAL LIABILITIES       ***         Deferred inflows of resources       ***         Deferred inflows of resources       ***         NET POSITION       ***         Net investment in capital assets       ***       12,182,752         Restricted For:       ***       487,256         Capital reserves       1,976,809         Other purposes       623,610         Unrestricted       (6,608,261)	Accounts payable	\$ 574,668
Due to other governments       632         Due to teachers' retirement system       275,020         Due to employees' retirement system       29,563         Bond anticipation notes payable       950,000         Other liabilities       2,767         Long-Term Obligations:       ***         Due in one year       1,062,136         Due in more than one year       13,188,303         TOTAL LIABILITIES       ***         DEFERRED INFLOWS OF RESOURCES         Deferred inflows of resources       ***         NET POSITION         Net investment in capital assets       ***       12,182,752         Restricted For:       ***       487,256         Capital reserves       1,976,809       0ther purposes       623,610         Unrestricted       (6,608,261)	Accrued liabilities	88,356
Due to teachers' retirement system       275,020         Due to employees' retirement system       29,563         Bond anticipation notes payable       950,000         Other liabilities       2,767         Long-Term Obligations:       1,062,136         Due in one year       13,188,303         TOTAL LIABILITIES       \$ 16,213,973         DEFERRED INFLOWS OF RESOURCES         Deferred inflows of resources       \$ 3,954,000         NET POSITION         Net investment in capital assets       \$ 12,182,752         Restricted For:       487,256         Capital reserves       1,976,809         Other purposes       623,610         Unrestricted       (6,608,261)	Unearned revenues	42,528
Due to employees' retirement system       29,563         Bond anticipation notes payable       950,000         Other liabilities       2,767         Long-Term Obligations:       ***         Due in one year       1,062,136         Due in more than one year       13,188,303         TOTAL LIABILITIES       ***         DEFERRED INFLOWS OF RESOURCES       ***         Deferred inflows of resources       ***         NET POSITION       ***         Net investment in capital assets       ***       12,182,752         Restricted For:       ***       487,256         Capital reserves       1,976,809         Other purposes       623,610         Unrestricted       (6,608,261)	Due to other governments	632
Bond anticipation notes payable         950,000           Other liabilities         2,767           Long-Term Obligations:         1,062,136           Due in one year         13,188,303           TOTAL LIABILITIES         \$ 16,213,973           DEFERRED INFLOWS OF RESOURCES           Deferred inflows of resources         \$ 3,954,000           NET POSITION         \$ 12,182,752           Restricted For:         \$ 487,256           Capital reserves         1,976,809           Other purposes         623,610           Unrestricted         (6,608,261)	Due to teachers' retirement system	275,020
Other liabilities       2,767         Long-Term Obligations:       1,062,136         Due in one year       13,188,303         TOTAL LIABILITIES       \$ 16,213,973         DEFERRED INFLOWS OF RESOURCES         Deferred inflows of resources       \$ 3,954,000         NET POSITION         Net investment in capital assets       \$ 12,182,752         Restricted For:       487,256         Capital reserves       1,976,809         Other purposes       623,610         Unrestricted       (6,608,261)	Due to employees' retirement system	29,563
Long-Term Obligations:         Due in one year       1,062,136         Due in more than one year       13,188,303         TOTAL LIABILITIES       \$ 16,213,973         DEFERRED INFLOWS OF RESOURCES         Deferred inflows of resources       \$ 3,954,000         NET POSITION         Net investment in capital assets       \$ 12,182,752         Restricted For:       \$ 487,256         Capital reserves       1,976,809         Other purposes       623,610         Unrestricted       (6,608,261)	Bond anticipation notes payable	950,000
Due in one year       1,062,136         Due in more than one year       13,188,303         TOTAL LIABILITIES       \$ 16,213,973         DEFERRED INFLOWS OF RESOURCES         Deferred inflows of resources       \$ 3,954,000         NET POSITION         Net investment in capital assets       \$ 12,182,752         Restricted For:       487,256         Capital reserves       1,976,809         Other purposes       623,610         Unrestricted       (6,608,261)	Other liabilities	2,767
Due in more than one year       13,188,303         TOTAL LIABILITIES       \$ 16,213,973         DEFERRED INFLOWS OF RESOURCES         Deferred inflows of resources       \$ 3,954,000         NET POSITION         Net investment in capital assets       \$ 12,182,752         Restricted For:       487,256         Capital reserves       1,976,809         Other purposes       623,610         Unrestricted       (6,608,261)	Long-Term Obligations:	
TOTAL LIABILITIES  DEFERRED INFLOWS OF RESOURCES Deferred inflows of resources  NET POSITION  Net investment in capital assets Restricted For: Reserve for employee retirement system Capital reserves Other purposes Unrestricted  \$ 16,213,973  \$ 3,954,000  \$ 12,182,752  487,256  623,610  Unrestricted  \$ (6,608,261)	Due in one year	1,062,136
DEFERRED INFLOWS OF RESOURCES Deferred inflows of resources  NET POSITION  Net investment in capital assets Restricted For: Reserve for employee retirement system Capital reserves Other purposes Unrestricted  \$ 3,954,000  \$ 12,182,752  487,256  623,610  (6,608,261)	Due in more than one year	13,188,303
Deferred inflows of resources\$ 3,954,000NET POSITION** 12,182,752Net investment in capital assets\$ 12,182,752Restricted For:** 487,256Capital reserves1,976,809Other purposes623,610Unrestricted(6,608,261)	TOTAL LIABILITIES	\$ 16,213,973
NET POSITION  Net investment in capital assets \$ 12,182,752  Restricted For:  Reserve for employee retirement system 487,256 Capital reserves 1,976,809 Other purposes 623,610 Unrestricted (6,608,261)	DEFERRED INFLOWS OF RESOURCES	
Net investment in capital assets  Restricted For:  Reserve for employee retirement system Capital reserves Other purposes Unrestricted  \$ 12,182,752  487,256  1,976,809  623,610  (6,608,261)	Deferred inflows of resources	\$ 3,954,000
Restricted For:Reserve for employee retirement system487,256Capital reserves1,976,809Other purposes623,610Unrestricted(6,608,261)	NET POSITION	
Restricted For:Reserve for employee retirement system487,256Capital reserves1,976,809Other purposes623,610Unrestricted(6,608,261)	Net investment in capital assets	\$ 12,182,752
Capital reserves       1,976,809         Other purposes       623,610         Unrestricted       (6,608,261)	<u>-</u>	,
Capital reserves       1,976,809         Other purposes       623,610         Unrestricted       (6,608,261)	Reserve for employee retirement system	487,256
Other purposes       623,610         Unrestricted       (6,608,261)	* *	
Unrestricted (6,608,261)	•	
		(6,608,261)
101AL NET FOSITION \$ 6,002,100	TOTAL NET POSITION	\$ 8,662,166

## **Statement of Activities**

## For The Year Ended June 30, 2024

							Ne	et (Expense)
							R	evenue and
							(	Changes in
				Program	Reve	enues	N	let Position
					(	Operating		
			Ch	arges for	G	rants and	Go	overnmental
<b>Functions/Programs</b>	]	<u>Expenses</u>	<u>s</u>	<u>Services</u>	<u>Co</u>	<u>ntributions</u>		<u>Activities</u>
<b>Primary Government</b> -								
General support	\$	1,606,179	\$	-	\$	-	\$	(1,606,179)
Instruction		6,140,565		3,750		803,177		(5,333,638)
Pupil transportation		987,067		-		-		(987,067)
School lunch		300,353		9,312		263,234		(27,807)
Interest		289,274				_		(289,274)
<b>Total Primary Government</b>	\$	9,323,438	\$	13,062	\$	1,066,411	\$	(8,243,965)
	Gener	al Revenues:						
	Prop	erty taxes					\$	2,683,185
	State	e and federal a	id					6,479,164
	Inve	stment earning	gs					111,113
	Con	pensation for	loss					17,324
	Miso	cellaneous						258,984
	To	otal General F	Revenu	ies			\$	9,549,770
	Cha	nges in Net Po	sition				\$	1,305,805
	Net	Position, Beg	inning	of Year				7,356,361
	Net	Position, End	of Ye	ar			\$	8,662,166

## **Balance Sheet**

## **Governmental Funds**

June 30, 2024

ASSETS  Cash and cash equivalents  Receivables	\$	General Fund 5,167,388 736,675	\$	<b>Special Aid Fund</b> 354,066 245,727	\$	Capital Projects Fund 1,078,772 350,000		onmajor vernmental Funds 244,300 17,627	Go \$	Total overnmental <u>Funds</u> 6,844,526 1,350,029
Inventories		_		-		<u>-</u>		10,297		10,297
Due from other funds	Φ.	659,127	Φ.	11,765	φ.	1,418,200	Φ.	15,606	Φ.	2,104,698
TOTAL ASSETS	\$	6,563,190	\$	611,558	\$	2,846,972	\$	287,830	\$	10,309,550
LIABILITIES AND FUND BALANCES										
<u>Liabilities</u> -										
Accounts payable	\$	124,727	\$	4,645	\$	423,235	\$	22,061	\$	574,668
Accrued liabilities		34,556		-		-		1,591		36,147
Notes payable - bond anticipation notes		-		-		950,000		-		950,000
Due to other funds		1,452,974		606,468		15,606		29,650		2,104,698
Due to other governments		412		107		-		113		632
Due to TRS		275,020		-		-		-		275,020
Due to ERS		29,563		-		-		-		29,563
Other liabilities		2,767		-		-		-		2,767
Unearned revenue		14,206		338				27,984		42,528
TOTAL LIABILITIES	\$	1,934,225	\$	611,558	\$	1,388,841	\$	81,399	\$	4,016,023
Fund Balances -										
Nonspendable	\$	212,518	\$	-	\$	-	\$	10,297	\$	222,815
Restricted		3,055,085		-		1,464,467		32,590		4,552,142
Assigned		948,265		-		-		163,544		1,111,809
Unassigned		413,097		_		(6,336)		_		406,761
TOTAL FUND BALANCE	\$	4,628,965	\$	_	\$	1,458,131	\$	206,431	\$	6,293,527
TOTAL LIABILITIES AND	ø	<i>( 5(2</i> 100	ø	(11 550	ø	2 946 072	ø	207 020		
FUND BALANCES	\$	6,563,190	\$	611,558	\$	2,846,972	\$	287,830		
•	Stater Capita and th	erefore are not	osition o use a t report	are different ssets used in ted in the fun	<b>t beca</b> gover ds.				resou	rces 17,629,054
1	out no	t in the funds.					_			(52,209)
						ue and payable		ınds:		
		al bonds payal		e are not repo	71100 11	ir the governm	omun m	iiids.		(5,665,000)
	Lea									(30,097)
	OPI									(7,916,272)
		npensated abse	ences							(137,079)
		erred outflow		on						1,329,894
		erred outflow :	_							1,666,339
		pension liabili		-						(501,991)
		erred inflow -		n						(287,021)
		erred inflow -								(3,666,979)
1		osition of Gov		ental Activiti	ies				\$	8,662,166
•		02 001							<u> </u>	-, <b>-,-</b> -

## Statement of Revenues, Expenditures and Changes in Fund Balances Governmental Funds

## For The Year Ended June 30, 2024

DEVENYES		General <u>Fund</u>		Special Aid <u>Fund</u>		Capital Projects <u>Fund</u>	Gov	onmajor vernmental <u>Funds</u>	Go	Total overnmental <u>Funds</u>
REVENUES	ď	2 (02 105	ď		¢.		¢.		¢	2 (02 105
Real property taxes and tax items	\$	2,683,185	\$	-	\$	-	\$	-	\$	2,683,185
Charges for services		3,750		-		-		- 11 244		3,750
Use of money and property		99,769		-		-		11,344		111,113 17,324
Sale of property and compensation for loss Miscellaneous		17,324		26,945		-		- = 061		
		146,966		,		-		5,864		179,775
State sources		6,448,223		108,860		-		53,896		6,610,979
Federal sources		30,941		667,372		-		209,338		907,651
Sales TOTAL REVENUES	\$	9,430,158	\$	803,177	\$		\$	9,312 <b>289,754</b>	\$	9,312 <b>10,523,089</b>
TOTAL REVENUES	Ψ	9,430,136	Φ.	003,177	φ_	<u>-</u>	φ	209,734	Ψ	10,525,069
EXPENDITURES										
General support	\$	1,247,443	\$	-	\$	-	\$	90,147	\$	1,337,590
Instruction		3,827,110		597,136		-		-		4,424,246
Pupil transportation		532,098		13,714		-		-		545,812
Employee benefits		1,617,545		208,182		-		52,208		1,877,935
Debt service - principal		1,131,736		-		-		-		1,131,736
Debt service - interest		286,147		-		-		-		286,147
Cost of sales		-		-		-		127,433		127,433
Other expenses		-		-		-		111,553		111,553
Capital outlay						808,965				808,965
TOTAL EXPENDITURES	\$	8,642,079	\$	819,032	\$	808,965	\$	381,341	\$	10,651,417
EXCESS (DEFICIENCY) OF REVENUES										
OVER EXPENDITURES	\$	788,079	\$	(15,855)	\$	(808,965)	\$	(91,587)	\$	(128,328)
OTHER FINANCING SOURCES (USES)										
Transfers - in	\$	25,000	\$	15,855	\$	1,768,200	\$	21,511	\$	1,830,566
Transfers - out		(1,805,566)		-		-		(25,000)		(1,830,566)
Proceeds from obligations		-		-		925,000		-		925,000
Premium on obligations issued				-				106,154		106,154
TOTAL OTHER FINANCING										
SOURCES (USES)	\$	(1,780,566)	\$	15,855	\$	2,693,200	\$	102,665	\$	1,031,154
NET CHANGE IN FUND BALANCE	\$	(992,487)	\$	-	\$	1,884,235	\$	11,078	\$	902,826
FUND BALANCE, BEGINNING										
OF YEAR		5,621,452				(426,104)		195,353		5,390,701
FUND BALANCE, END OF YEAR	\$	4,628,965	\$		\$	1,458,131	\$	206,431	\$	6,293,527

# Reconciliation of Governmental Funds Statement of Revenues, Expenditures, and Changes in Fund Balances of Governmental Funds to Statement of Activities For The Year Ended June 30, 2024

NET CHANGE IN FUND BALANCES	-
TOTAL GOVERNMENTAL FUNDS	

\$ 902,826

Amounts reported for governmental activities in the Statement of Activities are different because:

Governmental funds report capital outlays as expenditures. However, in the Statement of Activities the cost of those assets is allocated over their estimated useful lives and reported as depreciation expense. The following are the amounts by which capital outlays and additions of assets in excess depreciation in the current period:

Capital Outlay	\$ 808,965
Additions to Assets, Net	34,466
Depreciation and Amortization	(639,111)

204,320

Bond proceeds provide current financial resources to governmental funds, but issuing debt increases long-term obligations in the Statement of Net Position. Repayment of bond principal is an expenditure in the governmental funds, but the repayment reduces long-term obligations in the Statement of Net Position. The following details these items as they effect the governmental activities:

Debt Repayments	\$ 1,131,736
Proceeds from Bond Issuance	(925,000)

206,736

In the Statement of Activities, interest is accrued on outstanding bonds, whereas in governmental funds, an interest expenditure is reported when due.

(3,127)

The net OPEB liability does not require the use of current financial resources and, therefore, is not reported as an expenditure in the governmental funds.

275.893

(Increase) decrease in proportionate share of net pension asset/liability reported in the Statement of Activities do not provide for or require the use of current financial resources and therefore are not reported as revenues or expenditures in the governmental funds

Teachers' Retirement System (202,690) Employees' Retirement System (68,994)

In the Statement of Activities, vacation pay, teachers' retirement incentive and judgments and claims are measured by the amount accrued during the year. In the governmental funds, expenditures for these items are measured by the amount actually paid. The following provides the differences of these items as presented in the governmental activities:

Compensated Absences

(9,159)

#### CHANGE IN NET POSITION OF GOVERNMENTAL ACTIVITIES

1,305,805

## Statement of Fiduciary Net Position June 30, 2024

	 ustodial <u>Funds</u>
ASSETS	
Cash and cash equivalents	\$ 53,878
TOTAL ASSETS	\$ 53,878
LIABILITIES	
Due to other governments	\$ 911
TOTAL LIABILITIES	\$ 911
NET POSITION	
Restricted for individuals, organizations and other governments	\$ 52,967
TOTAL NET POSITION	\$ 52,967

## Statement of Changes in Fiduciary Net Position For The Year Ended June 30, 2024

		ıstodial Funds
ADDITIONS	<u>-</u>	r unus
Student activity	\$	70,729
TOTAL ADDITIONS	\$	70,729
DEDUCTIONS		
Student activity	\$	57,421
TOTAL DEDUCTIONS	\$	57,421
CHANGE IN NET POSITION	\$	13,308
NET POSITION, BEGINNING OF YEAR		39,659
NET POSITION, END OF YEAR	\$	52,967

#### Notes To The Basic Financial Statements

June 30, 2024

## I. Summary of Significant Accounting Policies

The financial statements of the Bradford Central School District, New York (the District) have been prepared in conformity with generally accepted accounting principles (GAAP) as applied to government units. The Governmental Accounting Standards Board (GASB) is the accepted standard setting body for establishing governmental accounting and financial reporting principles. The more significant of the District's accounting policies are described below.

## A. Reporting Entity

The Bradford Central School District is governed by the laws of New York State. The District is an independent entity governed by an elected Board of Education consisting of five members. The President of the Board serves as the chief fiscal officer and the Superintendent is the chief executive officer. The Board is responsible for, and controls all activities related to public school education within the District. Board members have authority to make decisions, power to appoint management, and primary accountability for all fiscal matters.

The reporting entity of the District is based upon criteria set forth by GASB Statement 14, *The Financial Reporting Entity*, as amended by GASB Statement 39, *Component Units* and GASB Statement No. 61, *The Financial Reporting Entity*. The financial reporting entity consists of the primary government, organizations for which the primary government is financially accountable and other organizations for which the nature and significance of their relationship with the primary government are such that exclusion would cause the reporting entity's financial statements to be misleading or incomplete.

The District is not a component unit of another reporting entity. The decision to include a potential component unit in the District's reporting entity is based on several criteria including legal standing, fiscal dependency, and financial accountability. Based on the application of these criteria, the following is a brief review of certain entities included in the District's reporting entity.

## 1. <u>Extraclassroom Activity Funds</u>

The extraclassroom activity funds of the District represent funds of the students of the District. The Board of Education exercises general oversight of these funds. The extraclassroom activity funds are independent of the District with respect to its financial transactions, and the designation of student management. Separate audited financial statements (cash basis) of the extraclassroom activity funds can be found at the District's business office. The District accounts for assets held for various student organizations in the fiduciary fund.

## B. <u>Joint Venture</u>

The District is a component of the Greater Southern Tier Board of Cooperative Educational Service (BOCES). The BOCES is a voluntary, cooperative association of school districts in a geographic area that shares planning, services, and programs which provide educational and support activities. There is no authority or process by which a school district can terminate its status as a BOCES component.

BOCES are organized under §1950 of the New York State Education Law. A BOCES Board is considered a corporate body. Members of a BOCES Board are nominated and elected by their component member boards in accordance with provisions of §1950 of the New York State Education Law. All BOCES property is held by the BOCES Board as a corporation (§1950(6)). In addition, BOCES Boards also are considered municipal corporations to permit them to contract with other municipalities on a cooperative basis under §119-n(a) of the New York State General Municipal Law.

A BOCES' budget is comprised of separate budgets for administrative, program, and capital costs. Each component school district's share of administrative and capital cost is determined by resident public school district enrollment as defined in Education Law, Section 1950(4)(b)(7). In addition, component districts pay tuition or a service fee for programs in which its students participate.

During the year, the District was billed \$2,107,081 for BOCES administrative and program costs.

The District's share of BOCES aid amounted to \$767,092.

Financial statements for the BOCES are available from the BOCES administrative office.

## C. Basis of Presentation

## 1. Districtwide Statements

The Statement of Net Position and the Statement of Activities present financial information about the District's governmental activities. These statements include the financial activities of the overall government in its entirety, except those that are fiduciary. Eliminations have been made to minimize the double counting of internal transactions. Governmental activities generally are financed through taxes, state aid, intergovernmental revenues, and other exchange and non-exchange transactions. Operating grants include operating-specific and discretionary (either operating or capital) grants, while the capital grants column reflects capital specific grants.

The Statement of Activities presents a comparison between program expenses and revenues for each function of the District's governmental activities. Direct expenses are those that are specifically associated with and are clearly identifiable to a particular function. Indirect expenses, principally employee benefits, are allocated to functional areas in proportion to the payroll expended for those areas. Program revenues include charges paid by the recipients of goods or services offered by the programs, and grants and contributions that are restricted to meeting the operational or capital requirements of a particular program. Revenues that are not classified as program revenues, including all taxes, are presented as general revenues.

## 2. Fund Statements

The fund statements provide information about the District's funds, including fiduciary funds. Separate statements for each fund category (governmental and fiduciary) are presented. The emphasis of fund financial statements is on major governmental funds, each displayed in a separate column. All remaining governmental funds are aggregated and reported as nonmajor funds.

The District reports the following governmental funds:

## a. <u>Major Governmental Funds</u>

<u>General Fund</u> - This is the District's primary operating fund. It accounts for all financial transactions that are not required to be accounted for in another fund.

<u>Capital Projects Fund</u> - Used to account for the financial resources used for acquisition, construction, or major repair of capital facilities.

**Special Aid Fund** - This fund accounts for the proceeds of specific revenue sources, such as federal and state grants, that are legally restricted to expenditures for specified purposes. These legal restrictions may be imposed either by governments that provide the funds, or by outside parties.

**b.** <u>Nonmajor Governmental</u> - The other funds which are not considered major are aggregated and reported as nonmajor governmental funds as follows:

<u>School Lunch Fund</u> - Used to account for transactions of the District's lunch, breakfast and milk programs.

<u>Miscellaneous Special Revenue Fund</u> – This fund accounts for and reports those revenues that are restricted or committed to expenditures for specified purposes.

<u>Debt Service Fund-</u> This fund accounts for the accumulation of resources and the payment of principal and interest on long-term obligations for governmental activities.

**c.** <u>Fiduciary</u> - Fiduciary activities are those in which the District acts as trustee or agent for resources that belong to others. These activities are not included in the District-wide financial statements, because their resources do not belong to the District, and are not available to be used.

<u>Custodial Funds</u> - These funds are strictly custodial in nature and do not involve the measurement of results of operations. Assets are held by the District as agent for various student groups or extraclassroom activity funds.

## D. Measurement Focus and Basis of Accounting

Accounting and financial reporting treatment is determined by the applicable measurement focus and basis of accounting. Measurement focus indicates the type of resources being measured such as current financial resources or economic resources. The basis of accounting indicates the timing of transactions or events for recognition in the financial statements.

The District-Wide and fiduciary fund financial statements are reported using the economic resources measurement focus and the accrual basis of accounting. Revenues are recorded when earned and expenses are recorded at the time liabilities are incurred, regardless of when the related cash transaction takes place. Nonexchange transactions, in which the District gives or receives value without directly receiving or giving equal value in exchange, include property taxes, grants and donations. On an accrual basis revenue from property taxes is recognized in the fiscal year for which the taxes are levied. Revenue from grants and donations is recognized in the fiscal year in which all eligibility requirements have been satisfied.

The fund financial statements are reported using the current financial resources measurement focus and the modified accrual basis of accounting. Under this method, revenues are recognized when measurable and available. The District considers all revenues reported in the governmental funds to be available if the revenues are collected within one year after the end of the fiscal year.

Expenditures are recorded when the related fund liability is incurred, except for principal and interest on general long-term debt, claims and judgments, and compensated absences, which are recognized as expenditures to the extent they have matured. General capital asset acquisitions are reported as expenditures in governmental funds. Proceeds of general long-term debt and acquisitions under capital leases are reported as other financing sources.

## E. Property Taxes

Real property taxes are levied annually by the Board of Education no later than September 1, and become a lien on August 15, 2023. Taxes are collected during the period September 1 to October 31, 2023.

Uncollected real property taxes are subsequently enforced by the Counties of Steuben and Schuyler, in which the District is located. The Counties pay an amount representing uncollected real property taxes transmitted to the Counties for enforcement to the District no later than the following April 1.

## F. Restricted Resources

When an expense is incurred for purposes for which both restricted and unrestricted net position are available, the District's policy concerning which to apply first varies with the intended use, and with associated legal requirements, many of which are described elsewhere in these notes.

## **G.** Interfund Transactions

The operations of the District include transactions between funds. These transactions may be temporary in nature, such as with interfund borrowing. The District typically loans resources between funds for the purpose of providing cash flow. These interfund receivables and payables are expected to be repaid within one year. Permanent transfers of funds include the transfer of expenditures and revenues to provide financing or other services.

In the District-wide statements, the amounts reported on the Statement of Net Position for interfund receivables and payables represent amounts due between different fund types (governmental activities and fiduciary funds). Eliminations have been made for all interfund receivables and payables between the funds.

The governmental funds report all interfund transactions as originally recorded. Interfund receivables and payables may be netted on the accompanying governmental funds balance sheet when it is the District's practice to settle these amounts at a net balance based upon the right of legal offset.

Refer to Note V for a detailed disclosure by individual fund for interfund receivables, payables, expenditures, and revenues activity.

## H. Estimates

The preparation of financial statements in conformity with accounting principles generally accepted in the United States of America requires management to make estimates and assumptions that affect the reported amount of assets, deferred outflows of resources, liabilities, and deferred inflows of resources and disclosure of contingent assets and liabilities at the date of the financial statements and the reported revenues and expenses/expenditures during the reporting period. Actual results could differ from those estimates. Estimates and assumptions are made in a variety of areas, including computation of encumbrances, compensated absences, potential contingent liabilities and useful lives of long-lived assets.

## I. Cash and Cash Equivalents

The District's cash and cash equivalents consist of cash on hand, demand deposits, and short-term investments with original maturities of three months or less from the date of acquisition.

New York State Law governs the District's investment policies. Resources must be deposited in FDIC-insured commercial banks or trust companies located within the State. Permissible investments include obligations of the United States Treasury, United States Agencies, repurchase agreements and obligations of New York State or its localities.

Collateral is required for demand and time deposits and certificates of deposit not covered by FDIC insurance. Obligations that may be pledged as collateral are obligations of the United States and its agencies and obligations of the State and its municipalities and Districts.

## J. Receivables

Receivables are shown net of an allowance for uncollectible accounts, when applicable.

In addition, the District will report a receivable relating to a lease arrangement. The receivable is recorded at the present value of the future payments and recognized over the life of the lease.

No allowance for uncollectible accounts has been provided since it is believed that such allowance would not be material.

## K. Inventory and Prepaid Items

Inventories of food and/or supplies for school lunch are recorded at cost on a first-in, first-out basis or, in the case of surplus food, at stated value which approximates market. Purchases of inventoriable items in other funds are recorded as expenditures at the time of purchase, and are considered immaterial in amount.

Prepaid items represent payments made by the District for which benefits extend beyond year end. These payments to vendors reflect costs applicable to future accounting periods and are recorded as prepaid items in both the District-wide and fund financial statements. These items are reported as assets on the statement of net position or balance sheet using the consumption method. A current asset for the prepaid amounts is recorded at the time of purchase and an expense/expenditure is reported in the year the goods or services are consumed.

A non-spendable fund balance for these non-liquid assets (inventories and prepaid items) has been recognized to signify that a portion of fund balance is not available for other subsequent expenditures.

## L. Capital Assets

In the District-wide financial statements, capital assets are accounted for at historical cost or estimated historical cost if actual is unavailable, except for donated capital assets which are recorded at their acquisition value at the date of donation.

Depreciation of all exhaustible capital assets is recorded as an allocated expense in the Statement of Activities, with accumulated depreciation reflected in the Statement of Net Position. Depreciation is provided over the assets' estimated useful lives using the straight-line method of depreciation. The range of estimated useful lives and capitalization threshold by type of assets is as follows:

	Cap	italization	Depreciation	<b>Estimated</b>
<u>Class</u>	<u>Tł</u>	reshold	<b>Method</b>	<b>Useful Life</b>
Buildings	\$	50,000	SL	15-50 Years
Machinery and Equipment	\$	5,000	SL	5-25 Years

The investment in infrastructure type assets have not been segregated for reporting purposes since all costs associated with capital projects are consolidated and reported as additions to buildings and improvements.

## M. Right To Use Assets

The District-wide financial statements, right-to-use-assets are reported within the major class of the underlying asset and valued at the future minimum lease payment. Amortization is between 3 and 6 years based on the contract terms and/or estimated replacement of the assets.

## N. Unearned Revenue

The District reports unearned revenues on its Statement of Net Position and its Balance Sheet. On the Statement of Net Position, unearned revenue arises when resources are received by the District before it has legal claim to them, as when grant monies are received prior to incurrence of qualifying expenditures. In subsequent periods, when the District has legal claim to resources, the liability for unearned revenue is removed and revenue is recognized.

## O. Deferred Outflows and Inflows of Resources

In addition to assets, the Statement of Net Position will sometimes report a separate section for deferred outflows of resources. This separate financial statement element, *deferred outflows of resources*, represents a consumption of net position that applies to a future period and so will not be recognized as an outflow of resources (expenses/expenditure) until that time.

In addition to liabilities, the statement of net position will sometimes report a separate section for deferred inflows of resources. This separate financial statement element, *deferred inflows of resources*, represents an acquisition of net position that applies to a future period(s) and so will not be recognized as an inflow of resources (revenue) until that time.

#### P. Vested Employee Benefits

## 1. Compensated Absences

Compensated absences consist of unpaid accumulated annual sick leave, vacation, and sabbatical time.

Sick leave eligibility and accumulation is specified in negotiated labor contracts, and in individual employment contracts. Upon retirement, resignation or death, employees may contractually receive a payment based on unused accumulated sick leave.

Certain District employees are granted vacation in varying amounts, based primarily on length of service and service position. Some earned benefits may be forfeited if not taken within varying time periods.

Consistent with GASB Statement 16, Accounting for Compensated Absences, the liability has been calculated using the vesting/termination method and an accrual for that liability is included in the District-wide financial statements. The compensated absences liability is calculated based on the pay rates in effect at year end.

In the funds' statements only the amount of matured liabilities is accrued within the General Fund based upon expendable and available financial resources. These amounts are expensed on a pay-as-you-go basis.

## Q. Other Benefits

District employees participate in the New York State Employees' Retirement System and the New York State Teachers' Retirement System.

In addition to providing pension benefits, the District provides post-employment health coverage to retired employees in accordance with the provision of various employment contracts in effect at the time of retirement. Substantially all of the District's employees may become eligible for these benefits if they reach normal retirement age while working for the District. Health care benefits are provided through plans whose premiums are based on the benefits paid during the year. The cost of providing post-retirement benefits may be shared between the District and the retired employee. The District recognizes the cost of providing health insurance by recording its share of insurance premiums as an expenditure.

## R. Short-Term Debt

The District may issue Bond Anticipation Notes (BAN), in anticipation of proceeds from the subsequent sale of bonds. These notes are recorded as current liabilities of the funds that will actually receive the proceeds from the issuance of bonds. State law requires that a BAN issued for capital purposes be converted to long-term financing within five years after the original issue date.

## S. Accrued Liabilities and Long-Term Obligations

Payables, accrued liabilities, and long-term obligations are reported in the district-wide financial statements. In the governmental funds, payables and accrued liabilities are paid in a timely manner and in full from current financial resources. Claims and judgments, other postemployment benefits payable and compensated absences that will be paid from governmental funds are reported as a liability in the funds' financial statements only to the extent that they are due for payment in the current year. Bonds and other long-term obligations that will be paid from governmental funds are recognized as a liability in the fund financial statements when due.

Long-term obligations represent the District's future obligations or future economic outflows. The liabilities are reported as due in one year or due within more than one year in the Statement of Net Position.

## T. Equity Classifications

## 1. District-Wide Statements

In the District-wide statements there are three classes of net position:

- **a.** <u>Net Investment in Capital Assets</u> consists of net capital assets (cost less accumulated depreciation) reduced by outstanding balances of related debt obligations from the acquisition, constructions or improvements of those assets.
- **b.** Restricted Net Position reports net position when constraints placed on the assets or deferred outflows of resources are either externally imposed by creditors (such as through debt covenants), grantors, contributors, or laws or regulations of other governments, or imposed by law through constitutional provisions or enabling legislation.

On the Statement of Net Position, the following balances represent the restricted for other purposes:

	<b>Total</b>
Unemployment Costs	\$ 162,051
Retirement Contribution - TRS	220,477
Insurance	9,940
Repair	98,043
Debt	31,660
Misc. Special Revenue Fund	930
Employee Benefit Accrued Liability	100,509
<b>Total Net Position - Restricted for</b>	_
Other Purposes	\$ 623,610

**c.** <u>Unrestricted Net Position</u> - reports the balance of net position that does not meet the definition of the above two classifications. The reported deficit of \$6,608,261 at year end is the result of full implementation of GASB #75 regarding retiree health obligations.

## 2. Fund Statements

In the fund basis statements there are five classifications of fund balance:

**a.** <u>Nonspendable Fund Balance</u> – Includes amounts that cannot be spent because they are either not in spendable form or legally or contractually required to be maintained intact. Nonspendable fund balance includes:

	<u>Total</u>
Inventory in School Lunch	\$ 10,297
Long Term Receivable	212,518
<b>Total Nonspendable Fund Balance</b>	\$ 222,815

**Restricted Fund Balances** – Includes amounts with constraints placed on the use of resources either externally imposed by creditors, grantors, contributors, or laws or regulations of other governments; or imposed by law through constitutional provisions or enabling legislation. All encumbrances of funds other than the general fund are classified as restricted fund balance. The District has established the following restricted fund balances:

<u>Capital Reserve</u> - According to Education Law §3651, must be used to pay the cost of any object or purpose for which bonds may be issued. The creation of a capital reserve fund requires authorization by a majority of the voters establishing the purpose of the reserve; the ultimate amount, its probable term and the source of the funds. Expenditures may be made from the reserve only for a specific purpose further authorized by the voters. The form for required legal notice for the vote on establishing and funding the reserve and the form of the proposition to be placed on the ballot are set forth in §3651 of the Education Law. The Reserve is accounted for in the General Fund under restricted fund balance. Year end balances are as follows:

Name	Maximum	<b>Total Funding</b>	Total Year to Date
of Reserve	<b>Funding</b>	Provided	Balance
2018 Bus Purchase Reserve	\$ 1,000,000	\$ 1,000,000	\$ 27,469
2017 Bldg Capital Reserve	\$ 2,000,000	\$ 2,000,000	\$ 35,327
2022 Bus Purchase Reserve	\$ 2,000,000	\$ 1,370,211	\$ 1,386,047
2022 Bldg Capital Reserve	\$ 4,000,000	\$ 518,848	\$ 527,966

Reserve for Debt Service - According to General Municipal Law §6-1, the Reserve for Debt Service must be established for the purpose of retiring the outstanding obligations upon the sale of District property or capital improvement that was financed by obligations that remain outstanding at the time of the sale. Also, earnings on project monies invested together with unused proceeds are reported here.

Employee Benefit Accrued Liability Reserve - According to General Municipal Law §6-p, must be used for the payment of accrued employee benefits due to an employee upon termination of the employee's service. This reserve may be established by a majority vote of the Board and is funded by budgetary appropriations and such other reserves and funds that may be legally appropriated.

<u>Insurance Reserve</u> - According to General Municipal Law §6-n, must be used to pay liability, casualty and other types of losses, except losses incurred for which the following types of insurance may be purchased: life, accident, health, annuities, fidelity and surety, credit, title residual value and mortgage guarantee. In addition, this reserve may not be used for any purpose for which a special reserve may be established pursuant to law (for example, for unemployment compensation insurance). The reserve may be established by Board action, and funded by budgetary appropriation, or such other funds as may be legally appropriated. There is no limit on the amount that may be accumulated in the Insurance Reserve, however, the annual contribution to this reserve may not exceed the greater of \$33,000 or 5% of the budget. Settled or compromised claims up to \$25,000 may be paid from the reserve without judicial approval.

<u>Retirement Contribution Reserve</u> - According to General Municipal Law §6-r, must be used financing retirement contributions. The reserve must be accounted for separate and apart from all other funds and a detailed report of the operation and condition of the fund must be provided to the Board.

<u>Teachers' Retirement Reserve</u> – General Municipal Law §6-r was amended to include a Teachers' Retirement Reserve (TRS) sub-fund. The reserve has an annual funding limit of 2% of the prior year TRS salaries and a maximum cumulative total balance of 10% of the previous year's TRS salary.

<u>Unemployment Insurance Reserve</u> - According to General Municipal Law §6-m, must be used to pay the cost of reimbursement to the State Unemployment Insurance Fund for payments made to claimants where the employer has elected to use the benefit reimbursement method. The reserve may be established by Board action and is funded by budgetary appropriations and such other funds as may be legally appropriated. Within sixty days after the end of any fiscal year, excess amounts may either be transferred to another reserve or the excess applied to the appropriations of the next succeeding fiscal year's budget. If the District elects to convert to tax (contribution) basis, excess resources in the fund over the sum sufficient to pay pending claims may be transferred to any other reserve fund.

**Repair Reserve** - According to General Municipal Law §6-d, must be used to pay the cost of repairs to capital improvements or equipment, which repairs are of a type not recurring annually. The Board of Education, without voter approval, may establish a repair reserve fund by a majority vote of its members. Voter approval is required to fund this reserve (Opinion of the New York State Comptroller 81-401). Expenditures from this reserve may be made only after a public hearing has been held, except in emergency situations. If no hearing is held, the amount expended must be repaid to the reserve fund over the next two subsequent fiscal years.

**Encumbrances** - Encumbrance accounting, under which purchase orders, contracts and other commitments of expenditures are recorded for budgetary control purposes in order to reserve applicable appropriations, is employed as a control in preventing over-expenditure of established appropriations. Open encumbrances are reported as restricted fund balance in all funds other than the General Fund and the School Lunch Fund, since they do not constitute expenditures or liabilities and will be honored through budget appropriations in the subsequent year.

Restricted fund balances include the following:

	<b>Total</b>
General Fund -	
Unemployment Costs	\$ 162,051
Retirement Contribution - ERS	487,256
Retirement Contribution - TRS	220,477
Insurance	9,940
Repair	98,043
Capital Reserves	1,976,809
Employee Benefit Accrued Liability	100,509
Miscellenous Special Revenue Fund -	
Misc. Special Revenue	930
Capital Fund -	
Capital Projects	1,464,467
<u>Debt Service Fund -</u>	
Debt Service	31,660
<b>Total Restricted Fund Balance</b>	\$ 4,552,142

The District appropriated and/or budgeted \$95,000 from the retirement contribution reserve for the 2024-25 budget.

**c.** <u>Committed</u> - Includes amounts that can only be used for the specific purposes pursuant to constraints imposed by formal action of the school districts highest level of decision making authority, i.e., the Board of Education. The District has no committed fund balances as of June 30, 2024.

**d.** <u>Assigned Fund Balance</u> – Includes amounts that are constrained by the District's intent to be used for specific purposes, but are neither restricted nor committed. All encumbrances of the General Fund are classified as assigned fund balance. Encumbrances represent purchase commitments made by the District's purchasing agent through their authorization of a purchase order prior to year-end. The District assignment is based on the functional level of expenditures.

Management has determined significant encumbrances for the General Fund to be \$17,000, and \$3,000 in the Capital Fund. The District reports the following significant encumbrances:

General Fund -	
General Support	\$ 76,438
Pupil Transportation	\$ 37,102
Capital Projects Fund -	
Capital Improvements	\$ 711,553
Bus Purchases	\$ 268,200

Assigned fund balances include the following:

Cananal Fund

	<u> 1 otai</u>
General Fund - Encumbrances	\$ 128,347
General Fund - Appropriated for Taxes	819,918
School Lunch Fund - Year End Equity	163,544
<b>Total Assigned Fund Balance</b>	\$ 1,111,809

TC 4 1

e. <u>Unassigned Fund Balance</u> – Includes all other general fund amounts that do not meet the definition of the above four classifications and are deemed to be available for general use by the school district and could report a surplus or deficit. In funds other than the general fund, the unassigned classification is used to report a deficit fund balance resulting from overspending for specific purposes for which amounts had been restricted or assigned.

NYS Real Property Tax Law 1318 limits the amount of unexpended surplus funds a school district can retain to no more than 4% of the District's budget for the general fund for the ensuing fiscal year. Nonspendable and restricted fund balance of the general fund are excluded from the 4% limitation. Amounts appropriated for the subsequent year and encumbrances are also excluded from the 4% limitation.

#### 3. Order of Use of Fund Balance

The District's policy is to apply expenditures against nonspendable fund balance, restricted fund balance, committed fund balance, assigned fund balance, and unassigned fund balance at the end of the fiscal year. For all funds, nonspendable fund balances are determined first and then restricted fund balances for specific purposes are determined. Any remaining fund balance amounts for funds other than the general fund are classified as restricted fund balance. In the general fund, the remaining amounts are reported as unassigned. Assignments of fund balance cannot cause a negative unassigned fund balance.

#### **U.** New Accounting Standards

The District has adopted all current Statements of the Governmental Accounting Standards Board (GASB) that are applicable. At June 30, 2024, the District implemented the following new standards issued by GASB:

GASB has issued Statement No. 99, Omnibus 2022 (financial guarantees and derivative instruments).

GASB has issued Statement No. 100, Accounting Changes and Error Corrections – an Amendment of GASB Statement No. 62.

#### V. Future Changes in Accounting Standards

GASB has issued Statement No. 101, *Compensated Absences*, which will be effective for fiscal years beginning after December 15, 2023.

GASB has issued Statement No. 102, *Certain risk Disclosures*, which will be effective for fiscal years beginning after June 15, 2024.

GASB has issued Statement No. 103, *Financial Reporting Model Improvements*, which will be effective for fiscal years beginning after June 15, 2025.

The District will evaluate the impact each of these pronouncements may have on its financial statements and will implement them as applicable and when material.

#### II. Stewardship, Compliance and Accountability

By its nature as a local government unit, the District is subject to various federal, state, and local laws and contractual regulations. An analysis of the District's compliance with significant laws and regulations and demonstration of its stewardship over District resources follows.

#### A. Budgets

The District administration prepares a proposed budget for approval by the Board of Education for the General Fund.

The voters of the District approved the proposed appropriation budget.

Appropriations established by adoption of the budget constitute a limitation on expenditures (and encumbrances) which may be incurred. Appropriations lapse at the end of the fiscal year unless expended or encumbered. Encumbrances will lapse if not expended in the subsequent year. Appropriations authorized for the current year are increased by the planned use of specific reserves, and budget amendments approved by the Board of Education as a result of selected new revenue sources not included in the original budget (when permitted by law). These supplemental appropriations may occur subject to legal restriction, if the Board approves them because of a need which exists which was not determined at the time the budget was adopted. During the 2023-24 fiscal year the budget was increased \$23,966 for carryover encumbrances, \$268,200 for the voter approved purchases of buses, \$30,242 for repair reserves, and \$1,500,000 for the 2024 Capital Project.

Budgets are adopted annually on a basis consistent with GAAP. Appropriations authorized for the year are increased by the amount of encumbrances carried forward from the prior year.

Budgets are established and used for individual capital projects fund expenditures as approved by a special referendum of the District's voters. The maximum project amount authorized is based primarily upon the cost of the project, plus any requirements for external borrowings, not annual appropriations.

These budgets do not lapse and are carried over to subsequent fiscal years until the completion of the projects.

#### B. Encumbrances

Encumbrance accounting is used for budget control and monitoring purposes and is reported as a part of the governmental funds. Under this method, purchase orders, contracts, and other commitments for the expenditure of monies are recorded to reserve applicable appropriations. Outstanding encumbrances as of year-end are presented as reservations of fund balance and do not represent expenditures or liabilities. These commitments will be honored in the subsequent period. Related expenditures are recognized at that time, as the liability is incurred, or the commitment is paid.

#### III. Cash and Cash Equivalents

**Credit risk:** In compliance with the State Law, District investments are limited to obligations of the United States of America, obligations guaranteed by agencies of the Unites States of America where the payment of principal and interest are guaranteed by the United States of America, obligations of the State, time deposit accounts and certificates of deposit issued by a bank or trust company located in, and authorized to do business in, the State, and obligations issued by other municipalities and authorities within the State.

Concentration of Credit risk: To promote competition in rates and service cost, and to limit the risk of institutional failure, District deposits and investments are placed with multiple institutions. The District's investment policy limits the amounts that may be deposited with any one financial institution.

**Interest rate risk:** The District has an investment policy that limits investment maturities as a means of managing its exposure to fair value losses arising from rising interest rates

The District's aggregate bank balances (disclosed in the financial statements), included balances not covered by depository insurance at year end, collateralized as follows:

Total	\$ 2,365,021
Collateralized within Trust Department or Agent	1,628,668
Financial Institution	736,353
Collateralized with Securities held by the Pledging	
Uncollateralized	\$ -

Restricted cash represents cash where use is limited by legal requirements. These assets represent amounts required by statute to be reserved for various purposes. Restricted cash as of year-end includes \$4,552,142 within the governmental funds, and \$53,878 in the Fiduciary Funds.

#### **IV.** Investment Pool

The District participates in a multi-municipal cooperative investment pool agreement pursuant to New York State General Municipal Law Article 5-G, §119-O, whereby it holds a portion of the investments in cooperation with other participants. The investments are highly liquid and are considered to be cash equivalents.

Total investments of the cooperative as of year end are \$3,139,744 which consisted of \$515,546 in repurchase agreements, \$2,151,352 in U.S. Treasury Securities, \$61,539 in FDIC insured deposits and \$411,307 in collateralized bank deposits, with various interest rates and due dates.

The following amounts are included as unrestricted and restricted cash:

	(	Carrying		Carrying	Type of			
<b>Fund</b>	I	<u>Amount</u>		<u>Amount</u>	<b>Invesment</b>			
General	\$	3,008,996	\$	3,008,996	NYCLASS			
Capital	\$	100,615	\$	100,615	NYCLASS			
Debt Service	\$	30,133	\$	30,133	NYCLASS			

#### V. Receivables

Receivables at June 30, 2024 for individual major funds and nonmajor funds, including the applicable allowances for uncollectible accounts, are as follows:

			Go	vernn	iental Activi	ties			
General		General Special Aid Capital Projects		tal Projects	Non-Major				
	Fund Fund		<b>Fund</b>	<b>Fund</b>		<b>Funds</b>		<b>Total</b>	
\$	26,015	\$	-	\$	-	\$	682	\$	26,697
	126,909		245,727		350,000		16,945		739,581
	583,751		-		-		-		583,751
\$	736,675	\$	245,727	\$	350,000	\$	17,627	\$	1,350,029
	\$	Fund \$ 26,015 126,909 583,751	Fund \$ 26,015 \$ 126,909 583,751	GeneralSpecial AidFundFund\$ 26,015\$ -126,909245,727583,751-	General         Special Aid         Capit           Fund         Fund           \$ 26,015         \$ -         \$           126,909         245,727         583,751         -	General         Special Aid         Capital Projects           Fund         Fund         Fund           \$ 26,015         \$ -         \$ -           126,909         245,727         350,000           583,751         -         -	General         Special Aid         Capital Projects         No           Fund         Fund         Fund           \$ 26,015         \$ -         \$ -         \$           126,909         245,727         350,000         583,751         -         -	Fund         Fund         Fund         Funds           \$ 26,015         \$ -         \$ -         \$ 682           126,909         245,727         350,000         16,945           583,751         -         -         -	General         Special Aid         Capital Projects         Non-Major           Fund         Fund         Funds           \$ 26,015         \$ -         \$ 682         \$           126,909         245,727         350,000         16,945           583,751         -         -         -         -

District management has deemed the amounts to be fully collectible.

#### VI. <u>Interfund Receivables, Payables, Revenues and Expenditures</u>

Interfund Receivables, Payables, Revenues and Expenditures at June 30, 2024 were as follows:

	Interfund								
	Receivables	<b>Payables</b>	Revenues	<b>Expenditures</b>					
General Fund	\$ 659,127	\$ 1,452,974	\$ 25,000	\$ 1,805,566					
Special Aid Fund	11,765	606,468	15,855	-					
Capital Projects Fund	1,418,200	15,606	1,768,200	-					
Non-Major Funds	15,606	29,650	21,511	25,000					
Total	\$ 2,104,698	\$ 2,104,698	\$ 1,830,566	\$ 1,830,566					

Interfund receivables and payables between governmental activities are eliminated on the Statement of Net Position. The District typically loans resources between funds for the purpose of mitigating the effects of transient cash flow issues. All interfund payables are not necessarily expected to be repaid within one year.

Transfers are used to finance certain special aid programs, support capital project expenditures, school lunch programs and debt service expenditures.

#### VII. Capital Assets and Lease Assets

#### A. <u>Capital Assets</u>

Capital asset balances and activity were as follows:

	Balance						Balance	
<u>Type</u>	7/1/2023	<b>Additions</b>		<u>Dele</u>	etions etions	6/30/2024		
<b>Governmental Activities:</b>								
Capital Assets that are not Depreciated -								
Land	\$ 40,000	\$	-	\$	-	\$	40,000	
Work in progress	5,055,117		808,965		_		5,864,082	
Total Nondepreciable	\$ 5,095,117	\$	808,965	\$		\$	5,904,082	
Capital Assets that are Depreciated -								
Buildings and Improvements	\$ 20,709,587	\$	-	\$	-	\$	20,709,587	
Machinery and equipment	 2,428,364		5,576		_		2,433,940	
Total Depreciated Assets	\$ 23,137,951	\$	5,576	\$	_	\$	23,143,527	
<b>Less Accumulated Depreciation -</b>								
<b>Buildings and Improvements</b>	\$ 9,459,230	\$	430,145	\$	-	\$	9,889,375	
Machinery and equipment	 1,512,478		161,849				1,674,327	
Total Accumulated Depreciation	\$ 10,971,708	\$	591,994	\$	_	\$	11,563,702	
Total Capital Assets Depreciated, Net								
of Accumulated Depreciation	\$ 12,166,243	\$	(586,418)	\$		\$	11,579,825	
<b>Total Capital Assets</b>	\$ 17,261,360	\$	222,547	\$		\$	17,483,907	

#### B. <u>Lease Assets</u>

A summary of the lease asset activity during the year ended June 30, 2024 is as follows:

	<u>A</u>	<u>dditions</u>	<u>Dele</u>	etions		Balance / <u>30/2024</u>
\$ 292,907	\$	28,890	\$	_	\$	321,797
\$ 292,907	\$	28,890	\$	-	\$	321,797
\$ 129,533	\$	47,117	\$		\$	176,650
\$ 129,533	\$	47,117	\$	_	\$	176,650
\$ 163,374	\$	(18,227)	\$	_	\$	145,147
	\$ 292,907 \$ 129,533 \$ 129,533	7/1/2023       A         \$ 292,907       \$         \$ 292,907       \$         \$ 129,533       \$         \$ 129,533       \$	7/1/2023     Additions       \$ 292,907     \$ 28,890       \$ 292,907     \$ 28,890       \$ 129,533     \$ 47,117       \$ 129,533     \$ 47,117	7/1/2023         Additions         Determinant           \$ 292,907         \$ 28,890         \$           \$ 292,907         \$ 28,890         \$           \$ 129,533         \$ 47,117         \$           \$ 129,533         \$ 47,117         \$	7/1/2023         Additions         Deletions           \$ 292,907         \$ 28,890         \$ -           \$ 292,907         \$ 28,890         \$ -           \$ 129,533         \$ 47,117         \$ -           \$ 129,533         \$ 47,117         \$ -	7/1/2023         Additions         Deletions         6/2           \$ 292,907         \$ 28,890         \$ -         \$           \$ 292,907         \$ 28,890         \$ -         \$           \$ 129,533         \$ 47,117         \$ -         \$           \$ 129,533         \$ 47,117         \$ -         \$           \$ 129,533         \$ 47,117         \$ -         \$

C. Other capital assets (net depreciation and amortization):

Depreciated captial assets, net	\$ 11,579,825
Amortized lease assets, net	145,147
<b>Total Other Capital Assets, Net</b>	\$ 11,724,972

**D.** Depreciation/Amortization expense for the period was charged to functions/programs as follows:

<b>Governmental Activities:</b>	<b>Depreciation</b>		Am	<u>ortization</u>	<u>Total</u>		
General Government Support	\$	41,807	\$	-	\$	41,807	
Instruction		302,183		47,117		349,300	
School Lunch		14,265		-		14,265	
Transportation		233,739		-		233,739	
Total Depreciation and							
<b>Amortization Expense</b>	\$	591,994	\$	47,117	\$	639,111	

# VIII. Short-Term Debt

Transactions in short-term debt for the year are summarized below:

		Interest	]	Balance					]	Balance
	<b>Maturity</b>	Rate	2	7/1/2023	A	dditions	<u>D</u>	<u> eletions</u>	<u>6</u>	/30/2024
BAN	10/6/2023	4.00%	\$	950,000	\$	-	\$	950,000	\$	-
BAN	7/16/2024	4.50%		-		950,000		-		950,000
Total Sl	hort-Term Debt		\$	950,000	\$	950,000	\$	950,000	\$	950,000

A summary of the short-term interest expense for the year is as follows:

Interest Paid	\$ 38,000
Less: Interest Accrued in the Prior Year	(27,867)
Plus: Interest Accrued in the Current Year	31,469
<b>Total Short-Term Interest Expense</b>	\$ 41,602

# IX. Long-Term Debt Obligations

Long-term liability balances and activity for the year are summarized below:

	Balance 7/1/2023	<u> </u>	Additions		<b>Deletions</b>	Balance 6/30/2024	_	Oue Within One Year
<b>Governmental Activities:</b>		_		•				
<b>Bonds and Notes Payable -</b>								
Serial Bonds	\$ 5,855,000	\$	925,000	\$	1,115,000	\$ 5,665,000	\$	1,015,000
Lease Liability	46,833				16,736	 30,097		12,866
<b>Total Bonds and Notes Payable</b>	\$ 5,901,833	\$	925,000	\$	1,131,736	\$ 5,695,097	\$	1,027,866
Other Liabilities -	 							
Net Pension Liability	\$ 720,646	\$	-	\$	218,655	\$ 501,991	\$	-
OPEB	7,655,573		260,699		-	7,916,272		-
Compensated Absences	127,920		9,159		-	137,079		34,270
<b>Total Other Liabilities</b>	\$ 8,504,139	\$	269,858	\$	218,655	\$ 8,555,342	\$	34,270
<b>Total Long-Term Obligations</b>	\$ 14,405,972	\$	1,194,858	\$	1,350,391	\$ 14,250,439	\$	1,062,136

The General Fund has typically been used to liquidate long-term liabilities such as compensated absences.

Existing serial and statutory bond obligations:

<u>Description</u>	Original <u>Amount</u>		S .		Interest <u>Rate</u>	Amount Outstanding <u>6/30/2024</u>		
Serial Bonds								
Refunding Bond	\$	2,555,000	2015	2034	2.0%-3.5%	\$	810,000	
Construction	\$	835,000	2013	2026	2.75%-3.50%		140,000	
Construction	\$	2,255,412	2012	2027	0.80%		505,000	
Qualifed Zone Academy	\$	5,000,000	2011	2025	5.65%		505,000	
Construction	\$	3,095,000	2022	2035	5.00%		2,780,000	
EPC Project	\$	925,000	2024	2039	5.00%		925,000	
<b>Total Serial Bonds</b>						\$	5,665,000	
<u>Leases</u>								
Copier Contract 2	\$	3,048	2020	2026	2.33%	\$	801	
Copier Contract 3	\$	56,160	2023	2027	2.64%		29,296	
<b>Total Leases</b>						\$	30,097	

The following is a summary of debt service requirements:

	Serial Bonds							
<b>Year</b>		Principal		Interest	P	rincipal		<u>Interest</u>
2025	\$	1,015,000	\$	260,102	\$	12,866	\$	638
2026		570,000		202,384		12,935		297
2027		515,000		183,399		4,296		24
2028		365,000		166,894		-		-
2029		375,000		150,144		-		-
2030-34		2,155,000		471,299		-		-
2035-39		670,000		70,750		-		
Total	\$	5,665,000	\$	1,504,972	\$	30,097	\$	959

Interest on long-term debt for June 30, 2024 was composed of:

Interest Paid	\$ 248,147
Less: Interest Accrued in the Prior Year	(21,215)
Plus: Interest Accrued in the Current Year	20,740
<b>Total Long-Term Interest Expense</b>	\$ 247,672

#### X. Deferred Inflows/Outflows of Resources

The following is a summary of the deferred inflows/outflows of resources:

		Deferred	Deferred		
	9	<u>Outflows</u>		<b>Inflows</b>	
Pension	\$	1,329,894	\$	287,021	
OPEB		1,666,339		3,666,979	
Total	\$	2,996,233	\$	3,954,000	

#### XI. Pension Plans

#### A. General Information

The District participates in the New York State Teachers' Retirement System (TRS) and the New York State and Local Employees' Retirement System (ERS). These are cost-sharing multiple employer public employee retirement systems. The Systems offer a wide range of plans and benefits, which are related to years of service and final average salary, vesting of retirement benefits, death, and disability.

#### B. Provisions and Administration

A 10-member Board of Trustees of the New York State Teachers' Retirement Board administers TRS. TRS provides benefits to plan members and beneficiaries as authorized by the Education Law and the New York State Retirement and Social Security Law (NYSRSSL). Membership is mandatory and automatic for all full-time teachers, teaching assistants, guidance counselors and administrators employed in New York Public Schools and BOCES who elected to participate in TRS. Once a public employer elects to participate in the system, the election is irrevocable. The New York State Constitution provides that pension membership is a contractual relationship and plan benefits cannot be diminished or impaired. Benefits can be changed for future members only by enactment of a State statute. TRS issues a publicly available financial report that contains financial statements and required supplementary information. The report may be obtained by writing to NYSTRS, 10 Corporate Woods Drive, Albany, New York 12211-2395 or by referring to the TRS Comprehensive Annual Financial report, which can be found on the System's website at <a href="https://www.nystrs.org">www.nystrs.org</a>.

ERS provides retirement benefits as well as death and disability benefits. The net position of the System is held in the New York State Common Retirement Fund (the Fund), which was established to hold all net assets and record changes in plan net position allocated to the System. The Comptroller of the State of New York serves as the trustee of the Fund and is the administrative head of the System. NYSRSSL govern obligations of employers and employees to contribute, and benefits to employees. Once a public employer elects to participate in the System, the election is irrevocable. The New York State Constitution provides that pension membership is a contractual relationship and plan benefits cannot be diminished or impaired. Benefits can be changed for future members only by enactment of a State statute. The District also participates in the Public Employees' Group Life Insurance Plan (GLIP), which provides death benefits in the form of life insurance. The System is included in the State's financial report as a pension trust fund. ERS issues a publicly available financial report that includes financial statements and required supplementary information. That report may be obtained by writing to NYSERS, Office of the State Comptroller, 110 State Street, Albany, New York 12244 or by referring to the ERS Comprehensive Annual Report, which can be found at www.osc.state.ny.us/retire/publications/index.php.

#### C. Funding Policies

The Systems are noncontributory except for employees who joined after July 27, 1976, who contribute 3 percent of their salary for the first ten years of membership, and employees who joined on or after January 1, 2010 who generally contribute 3.0 to 3.5 percent of their salary for their entire length of service. In addition, employee contribution rates under ERS Tier 6 vary based on a sliding salary scale. For TRS, contribution rates are established annually by the New York State Teachers' Retirement Board pursuant to Article 11 of the Education Law. For ERS, the Comptroller annually certifies the actuarially determined rates expressly used in computing the employers' contributions for the ERS' fiscal year ended March 31. The District paid 100% of the required contributions as billed by the TRS and ERS for the current year.

The District's share of the required contributions, based on covered payroll paid for the District's year ended June 30, 2024:

<b>Contributions</b>	<b>ERS</b>		<b>TRS</b>
2024	\$	96 769	\$ 275 020

# D. <u>Pension Liabilities, Pension Expense, and Deferred Outflows of Resources and Deferred</u> Inflows of Resources related to Pensions

At June 30, 2024, the District reported the following asset/(liability) for its proportionate share of the net pension asset/(liability) for each of the Systems. The net pension asset/(liability) was measured as of March 31, 2024 for ERS and June 30, 2023 for TRS. The total pension asset/(liability) used to calculate the net pension asset/(liability) was determined by an actuarial valuation. The District's proportion of the net pension asset/(liability) was based on a projection of the District's long-term share of contributions to the Systems relative to the projected contributions of all participating members, actuarially determined. This information was provided by the TRS and ERS Systems in reports provided to the District.

		<b>ERS</b>		<b>TRS</b>
Measurement date	Mar	rch 31, 2024	Jui	ne 30, 2023
Net pension assets/(liability)	\$	(354,968)	\$	(147,023)
District's portion of the Plan's total				
net pension asset/(liability)		0.002%		0.013%

For the year ended June 30, 2024, the District recognized pension expenses (income) of \$169,064 for ERS and \$434,283 for TRS. At June 30, 2024 the District's reported deferred outflows of resources and deferred inflows of resources related to pensions from the following sources:

	<b>Deferred Outflows</b>			Deferred Inflows				
	of Resources			of Resources			S	
		<b>ERS</b>		TRS		<b>ERS</b>		TRS
Differences between expected and								
actual experience	\$	114,335	\$	356,491	\$	9,679	\$	881
Changes of assumptions		134,205		316,536		-		68,987
Net difference between projected and actual earnings on pension plan								
investments		-		75,155		173,400		-
Changes in proportion and differences between the District's contributions and								
proportionate share of contributions		31,909		40,031		4,579		29,495
Subtotal	\$	280,449	\$	788,213	\$	187,658	\$	99,363
District's contributions subsequent to the measurement date		29,563		231,669				
Grand Total	\$	310,012	\$	1,019,882	\$	187,658	\$	99,363

District contributions subsequent to the measurement date which will be recognized as a reduction of the net pension liability in the year ended June 30, 2024. Other amounts reported as deferred outflows of resources and deferred inflows of resources related to pensions will be recognized in pension expense as follows:

<b>Year</b>	<b>ERS</b>	<b>TRS</b>
2024	\$ -	\$ 73,289
2025	(53,983)	(67,998)
2026	73,607	590,659
2027	107,269	39,123
2028	(34,102)	32,369
Thereafter		21,408
Total	\$ 92,791	\$ 688,850

#### E. Actuarial Assumptions

The total pension liability as of the measurement date was determined by using an actuarial valuation as noted in the table below, with update procedures used to roll forward the total pension liability to the measurement date. The actuarial valuations used the following actuarial assumptions:

	<u>ERS</u>	<u>TRS</u>
Measurement date	March 31, 2024	June 30, 2023
Actuarial valuation date	April 1, 2023	June 30, 2022
Interest rate	5.90%	6.95%
Salary scale	4.50%	5.18%-1.95%
Decrement tables	April 1, 2016- March 31, 2020 System's Experience	July 1, 2015- June 30, 2020 System's Experience
Inflation rate	2.90%	2.40%
COLA's	1.50%	1.30%

For ERS, annuitant mortality rates are based on April 1, 2016 – March 31, 2020 System experience with adjustments for mortality improvements based on the Society of Actuaries' Scale MP-2021. For TRS, annuitant mortality rates are based on plan member experience adjustments for mortality improvements based on Society of Actuaries Scale MP-2021.

The long-term rate of return on pension plan investments was determined using a building block method in which best estimate ranges of expected future real rates of return (expected returns net of investment expense and inflation) are developed for each major asset class. These ranges are combined to produce the long term expected rate of return by weighting the expected future real rates of return by the target asset allocation percentage and by adding expected inflation. Best estimates of the arithmetic real rates of return for each major asset class included in the target asset allocation as of March 31, 2024 are summarized as follows:

**Long Term Expected Rate of Return** 

Long Term Expected Rate of Return							
	<u>ERS</u>	TRS					
Measurement date	March 31, 2024	June 30, 2023					
Asset Type -							
Domestic equity	4.00%	6.80%					
International equity	6.65%	7.60%					
Global equity	0.00%	7.20%					
Private equity	7.25%	10.10%					
Real estate	4.60%	6.30%					
Opportunistic portfolios	5.25%	0.00%					
Real assets	5.79%	0.00%					
Global bonds	0.00%	1.60%					
Cash	0.25%	30.00%					
Private debt	0.00%	6.00%					
Real estate debt	0.00%	3.20%					
High-yield bonds	0.00%	4.40%					
Domestic fixed income	0.00%	2.20%					
Fixed income	1.50%	0.00%					
Credit	5.40%	0.00%					

The real rate of return is net of the long-term inflation assumption of 2.9% for ERS and 2.4% for TRS.

#### F. Discount Rate

The discount rate used to calculate the total pension liability was 5.9% for ERS and 6.95% for TRS. The projection of cash flows used to determine the discount rate assumes that contributions from plan members will be made at the current contribution rates and that contributions from employers will be made at statutorily required rates, actuarially. Based upon the assumptions, the Systems' fiduciary net position was projected to be available to make all projected future benefit payments of current plan members. Therefore, the long term expected rate of return on pension plan investments was applied to all periods of projected benefit payments to determine the total pension liability.

#### G. Sensitivity of the Net Pension Liability to the Discount Rate Assumption

The following presents the District's proportionate share of the net pension liability calculated using the discount rate of 5.9% for ERS and 6.95% for TRS, as well as what the District's proportionate share of the net pension asset/(liability) would be if it were calculated using a discount rate that is 1-percentage-point lower (4.9% for ERS and 5.95% for TRS) or 1-percentage-point higher (6.9% for ERS and 7.95% for TRS) than the current assumption:

ERS Employer's proportionate share of the net pension	1% Decrease (4.90%)	Current Assumption (5.90%)	1% Increase (6.90%)
asset (liability)	\$ (1,116,054)	\$ (354,968)	\$ 280,698
TRS Employer's proportionate	1% Decrease (5.95%)	Current Assumption (6.95%)	1% Increase (7.95%)
share of the net pension asset (liability)	\$ (2,239,234)	\$ (147,023)	\$ 1,612,617

#### H. Pension Plan Fiduciary Net Position

The components of the current year net pension asset/(liability) of the employers as of the respective valuation dates, were as follows:

	(In The	ousands)
	<b>ERS</b>	TRS
Measurement date	March 31, 2024	June 30, 2023
Employers' total pension liability	\$ 240,696,851	\$ 138,365,122
Plan net position	225,972,801	137,221,537
Employers' net pension asset/(liability)	\$ (14,724,050)	\$ (1,143,585)
Ratio of plan net position to the		
employers' total pension asset/(liability)	93.88%	99.20%

#### I. Payables to the Pension Plan

For ERS, employer contributions are paid annually based on the System's fiscal year which ends on March 31<sup>st</sup>. Accrued retirement contributions as of June 30, 2024 represent the projected employer contribution for the period of April 1, 2024 through June 30, 2024 based on paid ERS wages multiplied by the employer's contribution rate, by tier. Accrued retirement contributions as of June 30, 2024 amounted to \$29,563.

For TRS, employer and employee contributions for the fiscal year ended June 30, 2024 are paid to the System in September, October and November 2024 through a state aid intercept. Accrued retirement contributions as of June 30, 2024 represent employee and employer contributions for the fiscal year ended June 30, 2024 based on paid TRS wages multiplied by the employer's contribution rate, by tier and employee contributions for the fiscal year as reported to the TRS System. Accrued retirement contributions as of June 30, 2024 amounted to \$275,020.

#### **XII.** Postemployment Benefits

#### A. General Information About the OPEB Plan

Plan Description – The District's defined benefit OPEB plan, provides OPEB for all permanent full-time general and public safety employees of the District. The plan is a single employer defined benefit OPEB plan administered by the District. Article 11 of the State Compiled Statutes grants the authority to establish and amend the benefit terms and financing requirements to the District Board. No assets are accumulated in a trust that meets the criteria in paragraph 4 of Statement 75.

Benefits Provided – The District provides healthcare and life insurance benefits for retirees and their dependents. The benefit terms are dependent on which contract each employee falls under. The specifics of each contract are on file at the District offices and are available upon request.

*Employees Covered by Benefit Terms* – At June 30, 2024, the following employees were covered by the benefit terms:

Inactive employees or beneficiaries currently receiving benefit payments	27
Active Employees	52
Total	79

#### B. Total OPEB Liability

The District's total OPEB liability of \$7,916,272 was measured as of June 30, 2024, and was determined by an actuarial valuation as of that date.

Actuarial Assumptions and Other Inputs – The total OPEB liability in the June 30, 2024 actuarial valuation was determined using the following actuarial assumptions and other inputs, applied to all periods included in the measurement, unless otherwise specified:

Inflation	2.50 percent
Salary Increases	2.75 percent, average, including inflation
Discount Rate	3.86 percent
Healthcare Cost Trend Rates	Initial rate of 6.50% decreasing to an ultimate rate of 3.78% for pre-65 and an initial rate of 4.30% decreasing to an ultimate rate of 3.78% for post 65

The discount rate was based on the Fidelity General Obligation 20-year AA Municipal Bond Index.

Mortality rates were based on the weighted Pub-2010 Public Retirement Plans Mortality Tables adjusted for mortality improvements with Scale MP-2021 mortality improvement scale on a generational basis.

#### C. Changes in the Total OPEB Liability

Balance at June 30, 2023	\$ 7,655,573
Changes for the Year -	
Service cost	\$ 316,637
Interest	287,893
Differences between expected and actual experience	90,449
Changes in assumptions or other inputs	(93,791)
Benefit payments	 (340,489)
Net Changes	\$ 260,699
Balance at June 30, 2024	\$ 7,916,272

Changes of assumptions and other inputs reflect a change in the discount rate from 3.69 percent in 2023 to 3.86 percent in 2024.

Sensitivity of the Total OPEB Liability to Changes in the Discount Rate – The following presents the total OPEB liability of the District, as well as what the District's total OPEB liability would be if it were calculated using a discount rate that is 1-percentage-point lower (2.86 percent) or 1-percentage-point higher (4.86 percent) than the current discount rate:

		Discount	
	1% Decrease	Rate	1% Increase
	<u>(2.86%)</u>	<u>(3.86%)</u>	<u>(4.86%)</u>
Total OPEB Liability	\$ 9,120,108	\$ 7,916,272	\$ 6,941,295

Sensitivity of the Total OPEB Liability to Changes in the Healthcare Cost Trend Rates – The following presents the total OPEB liability of the District, as well as what the District's total OPEB liability would be if it were calculated using healthcare cost trend rates that are 1-percentage-point lower or 1-percentage-point higher than the current healthcare cost trend rate:

			Н	lealthcare		
	1%	Decrease	Cost	<b>Trend Rates</b>	19	% Increase
		(5.50%		(6.50%		(7.50%
	D	ecreasing	D	ecreasing	$\mathbf{\Gamma}$	ecreasing
	<u>t(</u>	2.78%)	<u>t</u>	<u>o 3.78%)</u>	1	<u> (o 4.78%)</u>
<b>Total OPEB Liability</b>	\$	6,865,639	\$	7,916,272	\$	9,271,414

# D. <u>OPEB Expense and Deferred Outflows of Resources and Deferred Inflows of Resources Related to OPEB</u>

For the year ended June 30, 2024, the District recognized OPEB expense of \$109,276. At June 30, 2024, the District reported deferred outflows of resources and deferred inflows of resources related to OPEB from the following sources:

		Resources
\$ 80,017	\$	2,201,260
1,201,153		1,465,719
 385,169		
\$ 1,666,339	\$	3,666,979
of	\$ 80,017 1,201,153 385,169	of Resources       of         \$ 80,017       \$ 1,201,153         385,169       \$ 1,201,153

Amounts reported as deferred outflows of resources and deferred inflows of resources related to OPEB will be recognized in OPEB expense as follows:

<u>Year</u>	
2024	\$ (495,254)
2025	(428,614)
2026	(367,485)
2027	(337,489)
2028	(326,840)
2029	(254,628)
Thereafter	 (175,499)
Total	\$ (2,385,809)

#### XIII. Risk Management

#### A. General Information

The District is exposed to various risks of loss related to injuries to employees, theft, damages, natural disasters, etc. These risks are covered by commercial insurance purchased from independent third parties. Settled claims from these risks have not exceeded commercial insurance coverage for the past two years.

#### B. Health Plan

The District incurs costs related to the Genesee Valley Area Health Care Plan (Plan) sponsored by the Genesee Valley Board of Cooperative Educational Services (BOCES) and its component districts. The Plan's objectives are to formulate, develop, and administer a program of insurance to obtain lower costs for that coverage, and to develop a comprehensive loss control program. Membership in the Plan may be offered to any component district of the BOCES with the unanimous approval of the Board of Directors. Voluntary withdrawal from the Plan may be effective only once annually on the last day of the Plan year as may be established by the Board of Directors. Notice of Intention to Withdraw must be given in writing to the Chairman of the Board of Directors and the Treasurer not less than 60 days prior to the end of the Plan year. Plan members include twenty-four districts with the Bradford Central School District bearing an equal proportionate share of the Plan's assets and claim liabilities. Pursuant to the Municipal Cooperative Agreement, signed by all participants, all monies paid to the Treasurer shall be pooled and administered as a common fund. No refunds shall be made to a participant and no assessments are charged to a participant other than the annual premium equivalent. If surplus funds exist at the end of any fiscal year, the distribution of such funds shall be determined by the Board of Directors.

The Plan purchases, on an annual basis, stop-loss insurance policies to limit its exposure for claims paid within any one fiscal year.

The Plan establishes a liability for both reported and unreported insured events, which includes estimates of both future payments of losses and related claim adjustment expenses. However, because actual claims costs depend on complex factors, the process used in computing claims liabilities does not necessarily result in an exact amount. Such claims are based on the ultimate cost of claims (including future claim adjustment expenses) that have been reported but not settled and claims that have been incurred but not reported. Adjustments to claims liabilities are charged or credited to expenses in the periods in which they are made. During the year ended June 30, 2024, the District incurred premiums or contribution expenditures totaling \$1,259,681.

The Plan is audited on an annual basis and is available at the BOCES administrative offices. The most recent audit available for the year ended June 30, 2023, revealed that the Plan is fully funded.

#### C. Workers' Compensation

The District is a member of the Greater Southern Tier BOCES Self Insured Workers' Compensation Plan (the Plan). Current membership of the Plan includes participants from various municipal entities. The Plan is administered by the Greater Southern Tier BOCES and utilizes a third-party administrator who is responsible for processing claims, estimating liabilities, and providing actuarial services. The Plan participants are charged an annual assessment which is allocated in light of comparative experience and relative exposure based on the estimated total liability of the participating members actuarially computed each year.

The Plan purchases, on an annual basis, stop-loss insurance to limit exposure for claims paid.

The Plan establishes a liability for both reported and unreported insured events, which includes estimates of both future payments of losses and related claim adjustment expenses. However, because actual claims costs depend on complex factors, the process used in computing claims liabilities does not necessarily result in an exact amount. Such claims are based on the ultimate cost of claims (including future claim adjustment expenses) that have been reported but not settled and claims that have been incurred but not reported. Adjustments to claims liabilities are charged or credited to expenses in the period in which they are made. During the year ended June 30, 2024, the District incurred premiums or contribution expenditures totaling \$29,982.

#### D. <u>Unemployment</u>

District employees are entitled to coverage under the New York State Unemployment Insurance Law. The District has elected to discharge its liability to the New York State Unemployment Insurance Fund (the Fund) by the benefit reimbursement method, a dollar-for-dollar reimbursement to the fund for benefits paid from the fund to former employees. The District has established a self-insurance fund to pay these claims. The claim and judgement expenditures of this program for the 2023-24 fiscal year totaled \$3,885. The balance of the fund at June 30, 2024 was \$162,051 and is recorded in the General Fund as an Unemployment Insurance Reserve. In addition, as of June 30, 2024, no loss contingencies existed or were considered probable or estimable for incurred but not reported claims payable.

#### XIV. Commitments and Contingencies

#### A. <u>Litigation</u>

There is litigation pending against the District as of the balance sheet date, however the outcome is undeterminable at this time.

#### B. Grants

The District has received grants, which are subject to audit by agencies of the State and Federal Governments. Such audits may result in disallowances and a request for a return of funds. Based on prior years' experience, the District's administration believes disallowances, if any, will be immaterial.

#### C. Rental of District Property

The District rents property to BOCES. The total rental income received for the 2023-24 fiscal year totaled \$3,000.

#### XV. Commitments and Contingencies

The District enters into various property tax abatement programs for the purpose of Economic development. As a result, the District property tax revenue was reduced \$2,187. The District received payment in lieu of tax (PILOT) payment totaling \$19,278 to help offset the property tax reduction.

#### BRADFORD CENTRAL SCHOOL DISTRICT, NEW YORK

### Schedule of Changes in District's Total OPEB Liability and Related Ratio

For The Year Ended June 30, 2024

#### TOTAL OPEB LIABILITY

	2024 2023				201	2022	 2021	2020	2019	2018
							<u> </u>			
Service cost	\$	316,637	\$	396,071	\$	430,839	\$ 472,328	\$ 367,428	\$ 372,939	\$ 438,189
Interest		287,893		175,584		233,759	310,500	350,705	336,473	294,706
Changes in benefit terms		-		-		-	-	-	40,605	(43,022)
Differences between expected										
and actual experiences		90,449		-		(1,464,790)	(1,379,476)	(1,099,430)	-	-
Changes of assumptions or other inputs		(93,791)		(1,499,954)		783,445	602,118	838,181	(186,816)	(967,478)
Benefit payments		(340,489)		(330,138)		(359,164)	(326,688)	 (332,584)	 (309,803)	(286,906)
Net Change in Total OPEB Liability	\$	260,699	\$	(1,258,437)	\$	(375,911)	\$ (321,218)	\$ 124,300	\$ 253,398	\$ (564,511)
Total OPEB Liability - Beginning	\$	7,655,573	\$	8,914,010	\$	9,289,921	\$ 9,611,139	\$ 9,486,839	\$ 9,233,441	\$ 9,797,952
<b>Total OPEB Liability - Ending</b>	\$	7,916,272	\$	7,655,573	\$	8,914,010	\$ 9,289,921	\$ 9,611,139	\$ 9,486,839	\$ 9,233,441
Covered Employee Payroll	\$	2,591,254	\$	3,230,324	\$	3,003,657	\$ 2,913,333	\$ 2,869,694	\$ 2,869,694	\$ 2,951,018
Total OPEB Liability as a Percentage of Cov	ered									
Employee Payroll		305.50%		236.99%		296.77%	318.88%	334.92%	330.59%	312.89%

10 years of historical information is not available, and will be added each year subsequent to the year of implementation until 10 years of historical data is present.

#### BRADFORD CENTRAL SCHOOL DISTRICT, NEW YORK

# Schedule of the District's Proportionate Share of the Net Pension Liability

								NYSERS P	ensi	on Plan							
		<u>2024</u>		2023		2022		<u>2021</u>		<u>2020</u>		<u>2019</u>		<u>2018</u>	<u>2017</u>	<u>2016</u>	<u>2015</u>
Proportion of the net pension liability (assets)		0.0024%		0.0022%		0.0024%		0.0023%		0.0020%		0.0018%		0.0018%	0.0020%	0.0019%	0.0019%
Proportionate share of the net pension liability (assets)	\$	354,968	\$	475,837	\$	(192,129)	\$	2,296	\$	541,960	\$	125,293	\$	57,831	\$ 185,045	\$ 301,647	\$ 62,850
Covered-employee payroll	\$	759,820	\$	737,554	\$	704,264	\$	664,351	\$	599,303	\$	525,092	\$	502,453	\$ 471,835	\$ 442,268	\$ 461,368
Proportionate share of the net pension liability (assets) as a percentage of its covered-employee payroll		46.717%		64.516%		-27.281%		0.346%		90.432%		23.861%		11.510%	39.218%	68.205%	13.623%
Plan fiduciary net position as a percentage of the total pension liability		93.88%		90.78%		103.65%		99.95%		86.39%		96.27%		98.24%	94.70%	90.70%	97.90%
	NYSTRS Pension Plan																
		<u>2024</u>		<u>2023</u>		<u>2022</u>		<u>2021</u>		<u>2020</u>		<u>2019</u>		<u>2018</u>	<u>2017</u>	<u>2016</u>	<u>2015</u>
Proportion of the net pension liability (assets)		0.0129%		0.0128%		0.0121%		0.0119%		0.0125%		0.0134%		0.0139%	0.0142%	0.0141%	0.0014%
Proportionate share of the net pension liability (assets)	\$	147,023	\$	244,809	\$	(2,149,913)	\$	329,303	\$	(324,565)	\$	(241,925)	\$	(105,644)	\$ 152,288	\$ (1,461,635)	\$ (1,608,150)
Covered-employee payroll	\$	2,251,399	\$	2,374,451	\$	3,204,666	\$	2,105,767	\$	2,022,715	\$	2,085,261	\$	2,279,630	\$ 2,202,481	\$ 2,194,089	\$ 2,113,809
Proportionate share of the net pension liability (assets) as a percentage of its covered-employee payroll		6.530%		10.310%		-67.087%		15.638%		-16.046%		-11.602%		-4.634%	6.914%	-66.617%	-76.078%
Plan fiduciary net position as a percentage of the total pension liability		99.20%		98.60%		113.20%		97.80%		102.20%		101.53%		100.66%	99.01%	110.46%	111.48%

#### BRADFORD CENTRAL SCHOOL DISTRICT, NEW YORK

#### **Schedule of District Contributions**

				NYSERS Pe	ensi	on Plan					
	<u>2024</u>	<u>2023</u>	2022	<u>2021</u>		<u>2020</u>	<u>2019</u>	<u>2018</u>	<u>2017</u>	<u>2016</u>	<u>2015</u>
Contractually required contributions	\$ 96,769	\$ 83,924	\$ 110,204	\$ 91,916	\$	84,010	\$ 77,961	\$ 74,234	\$ 73,034	\$ 76,063	\$ 85,075
Contributions in relation to the contractually required contribution	(96,769)	(83,924)	(110,204)	(91,916)		(84,010)	(77,961)	(74,234)	(73,034)	(76,063)	(85,075)
Contribution deficiency (excess)	\$ -	\$ -	\$ -	\$ -	\$	-	\$ -	\$ -	\$ -	\$ -	\$ -
Covered-employee payroll	\$ 759,820	\$ 737,554	\$ 704,264	\$ 664,351	\$	599,303	\$ 502,453	\$ 502,453	\$ 471,835	\$ 442,268	\$ 461,368
Contributions as a percentage of covered-employee payroll	12.74%	11.38%	15.65%	13.84%		14.02%	15.52%	14.77%	15.48%	17.20%	18.44%
				NYSTRS Pe	ensi	on Plan					
	2024	2023	2022	<u>2021</u>		<u>2020</u>	<u>2019</u>	<u>2018</u>	<u>2017</u>	<u>2016</u>	2015
Contractually required contributions	\$ 275,020	\$ 282,399	\$ 255,894	\$ 229,081	\$	205,402	\$ 250,324	\$ 244,179	\$ 283,653	\$ 316,000	\$ 396,767
Contributions in relation to the contractually required contribution	(275,020)	(282,399)	(255,894)	(229,081)		(205,402)	(250,324)	(244,179)	(283,653)	(316,000)	(396,767)
Contribution deficiency (excess)	\$ -	\$ -	\$ -	\$ -	\$	-	\$ -	\$ -	\$ -	\$ -	\$ -
Covered-employee payroll	\$ 2,251,399	\$ 2,374,451	\$ 3,204,666	\$ 2,105,767	\$	2,022,715	\$ 2,279,630	\$ 2,279,630	\$ 2,202,481	\$ 2,194,089	\$ 2,113,809
Contributions as a percentage of covered-employee payroll	12.22%	11.89%	7.99%	10.88%		10.15%	10.98%	10.71%	12.88%	14.40%	18.77%

# BRADFORD CENTRAL SCHOOL DISTRICT, NEW YORK

#### Schedule of Revenues, Expenditures and Changes in Fund Balance -

# $Budget\ (Non\text{-}GAAP\ Basis)\ and\ Actual\ \text{-}\ General\ Fund$

	Original <u>Budget</u>	Amended <u>Budget</u>	Current Year's <u>Revenues</u>	]	er (Under) Revised <u>Budget</u>
REVENUES					
<b>Local Sources</b> -					
Real property taxes	\$ 2,347,228	\$ 2,407,816	\$ 2,407,816	\$	-
Real property tax items	334,089	273,501	275,369		1,868
Charges for services	1,000	1,000	3,750		2,750
Use of money and property	5,000	5,000	99,769		94,769
Sale of property and compensation for loss	-	-	17,324		17,324
Miscellaneous	170,000	170,000	146,966		(23,034)
State Sources -					
Basic formula	5,582,516	5,582,516	4,995,175		(587,341)
Lottery aid	-	-	644,508		644,508
BOCES	680,000	680,000	767,092		87,092
Textbooks	14,890	14,890	11,867		(3,023)
All Other Aid -					
Computer software	7,075	7,075	8,062		987
Library loan	1,820	1,820	1,550		(270)
Other aid	-	-	19,969		19,969
Federal Sources	 55,000	 55,000	 30,941		(24,059)
TOTAL REVENUES	\$ 9,198,618	\$ 9,198,618	\$ 9,430,158	\$	231,540
Other Sources -					
Transfer - in	\$ 25,000	\$ 25,000	\$ 25,000	\$	-
TOTAL REVENUES AND OTHER	 _	_	 _		
SOURCES	\$ 9,223,618	\$ 9,223,618	\$ 9,455,158	\$	231,540
Appropriated reserves	\$ 95,000	\$ 1,893,442			
Appropriated fund balance	\$ 450,000	\$ 450,000			
Prior year encumbrances	\$ 23,966	\$ 23,966			
TOTAL REVENUES AND APPROPRIATED RESERVES/ FUND BALANCE	\$ 9,792,584	\$ 11,591,026			

#### BRADFORD CENTRAL SCHOOL DISTRICT, NEW YORK

#### Schedule of Revenues, Expenditures and Changes in Fund Balance -

# Budget (Non-GAAP Basis) and Actual - General Fund

For The Year Ended June 30, 2024

	Current									
	Original			Amended	ded Year's				Unencumbered	
		<b>Budget</b>		<b>Budget</b>	<u>E</u> :	<u>xpenditures</u>	Enc	<u>umbrances</u>		<b>Balances</b>
EXPENDITURES										
General Support -										
Board of education	\$	57,196	\$	69,842	\$	68,980	\$	-	\$	862
Central administration		180,316		187,247		181,542		23		5,682
Finance		310,485		310,485		300,266		800		9,419
Staff		86,429		86,429		50,480		7,886		28,063
Central services		675,111		665,942		508,241		67,729		89,972
Special items		141,684		141,684		137,934		-		3,750
Instructional -										
Instruction, administration and improvement		280,036		264,890		252,113		-		12,777
Teaching - regular school		1,892,947		1,876,609		1,757,856		371		118,382
Programs for children with										
handicapping conditions		1,233,868		1,148,919		784,482		-		364,437
Occupational education		273,331		273,331		265,764		-		7,567
Teaching - special schools		-		400		400		-		-
Instructional media		556,342		556,806		494,440		12,524		49,842
Pupil services		264,001		290,406		272,055		1,912		16,439
Pupil Transportation		552,770		605,663		532,098		37,102		36,463
<b>Employee Benefits</b>		1,888,921		1,888,921		1,617,545		-		271,376
Debt service - principal		1,115,000		1,131,736		1,131,736		-		-
Debt service - interest		247,147		286,148		286,147		-		1
TOTAL EXPENDITURES	\$	9,755,584	\$	9,785,458	\$	8,642,079	\$	128,347	\$	1,015,032
Other Uses -										
Transfers - out	\$	37,000	\$	1,805,568	\$	1,805,566	\$	_	\$	2
TOTAL EXPENDITURES AND										
OTHER USES	\$	9,792,584	\$	11,591,026	\$	10,447,645	\$	128,347	\$	1,015,034
NET CHANGE IN FUND BALANCE	\$	-	\$	-	\$	(992,487)				
FUND BALANCE, BEGINNING OF YEAR		5,621,452		5,621,452		5,621,452				
FUND BALANCE, END OF YEAR	\$	5,621,452	\$	5,621,452	\$	4,628,965				

Note to Required Supplementary Information:

A reconciliation is not necessary since encumbrances are presented in a separate column on this schedule.

# BRADFORD CENTRAL SCHOOL DISTRICT, NEW YORK

# Schedule of Change From Adopted Budget To Final Budget

# And The Real Property Tax Limit

# For The Year Ended June 30, 2024

#### CHANGE FROM ADOPTED BUDGET TO FINAL BUDGET:

Adopted budget			\$ 9,768,618
Prior year's encumbrances			 23,966
Original Budget			\$ 9,792,584
Budget revisions -			
Bus Purchase			268,200
Capital Project			1,500,000
Repairs			 30,242
FINAL BUDGET			\$ 11,591,026
SECTION 1318 OF REAL PROPERTY TAX LAW LIMIT CALCULA	ΓΙΟΝ	:	
2024-25 voter approved expenditure budget			\$ 10,327,414
<u>Unrestricted fund balance:</u>			
Assigned fund balance	\$	948,265	
Unassigned fund balance		413,097	
Total Unrestricted fund balance	\$	1,361,362	
Less adjustments:			
Appropriated fund balance	\$	819,918	
Encumbrances included in assigned fund balance		128,347	
Total adjustments	\$	948,265	
General fund fund balance subject to Section 1318 of			
Real Property Tax Law			 413,097
ACTUAL PERCENTAGE			 4.00%

# BRADFORD CENTRAL SCHOOL DISTRICT, NEW YORK

#### CAPITAL PROJECTS FUND

#### Schedule of Project Expenditures

				Expenditures				Methods of	f Financing		
	Original	Revised	Prior	Current		Unexpended		Local	State		Fund
<b>Project Title</b>	Appropriation	<b>Appropriation</b>	<b>Years</b>	<u>Year</u>	<u>Total</u>	<b>Balance</b>	<b>Obligations</b>	Sources	Sources	<u>Total</u>	<b>Balance</b>
2017 District Wide Project	\$ 4,279,013	\$ 4,279,013	\$ 4,187,592	\$ 668	\$ 4,188,260	\$ 90,753	\$ 3,095,000	\$ 1,184,013	\$ -	\$ 4,279,013	\$ 90,753
Smart Schools	456,510	456,510	356,336	-	356,336	100,174	-	-	350,000	350,000	(6,336)
2022 EPC	950,000	950,000	511,189	249,433	760,622	189,378	925,000	-	-	925,000	164,378
2024 District Wide Project	14,600,000	14,600,000	-	558,864	558,864	14,041,136	-	1,500,000	-	1,500,000	941,136
Buses	270,000	270,000			<u> </u>	270,000		268,200		268,200	268,200
TOTAL	\$ 20,555,523	\$ 20,555,523	\$ 5,055,117	\$ 808,965	\$ 5,864,082	\$ 14,691,441	\$ 4,020,000	\$ 2,952,213	\$ 350,000	\$ 7,322,213	\$ 1,458,131

# BRADFORD CENTRAL SCHOOL DISTRICT, NEW YORK

# Combining Balance Sheet - Nonmajor Governmental Funds June 30, 2024

#### **Special**

	<b>Revenue Funds</b>							Total	
		School	Misce	llaneous		Debt	Nonmajor Governmental		
		Lunch	Specia	l Revenue	5	Service			
		<b>Fund</b>	<u>F</u>	<u>und</u>		<b>Fund</b>	<b>Funds</b>		
ASSETS									
Cash and cash equivalents	\$	202,316	\$	930	\$	41,054	\$	244,300	
Receivables		17,627		-		-		17,627	
Inventories		10,297		-		-		10,297	
Due from other funds						15,606		15,606	
TOTAL ASSETS	\$	230,240	\$	930	\$	56,660	\$	287,830	
LIABILITIES AND FUND BALANCE	$\mathbf{S}$								
<u>Liabilities</u> -									
Accounts payable	\$	22,061	\$	-	\$	-	\$	22,061	
Accrued liabilities		1,591		-		-		1,591	
Due to other funds		4,650		-		25,000		29,650	
Due to other governments		113		-		-		113	
Unearned revenue		27,984				-		27,984	
TOTAL LIABILITIES	\$	56,399	\$		\$	25,000	\$	81,399	
Fund Balances -									
Nonspendable	\$	10,297	\$	-	\$	-	\$	10,297	
Restricted		-		930		31,660		32,590	
Assigned		163,544				<u>-</u>		163,544	
TOTAL FUND BALANCE	\$	173,841	\$	930	\$	31,660	\$	206,431	
TOTAL LIABILITIES AND									
FUND BALANCES	\$	230,240	\$	930	\$	56,660	\$	287,830	

# BRADFORD CENTRAL SCHOOL DISTRICT, NEW YORK

# Combining Statement of Revenues, Expenditures and Changes in Fund Balances Nonmajor Governmental Funds

For The Year Ended June 30, 2024

#### **Special**

	Revenue Funds						Total	
	School Lunch		Mis	scellaneous	Debt	Nonmajor Governmental		
			Spec	cial Revenue	Service			
		<b>Fund</b>		<b>Fund</b>	<b>Fund</b>	<b>Funds</b>		
REVENUES								
Use of money and property	\$	3,632	\$	-	\$ 7,712	\$	11,344	
Miscellaneous		5,784		80	-		5,864	
State sources		53,896		-	-		53,896	
Federal sources		209,338		-	-		209,338	
Sales		9,312		_			9,312	
TOTAL REVENUES	\$	281,962	\$	80	\$ 7,712	\$	289,754	
EXPENDITURES								
General support	\$	-	\$	-	\$ 90,147	\$	90,147	
Employee benefits		52,208		-	-		52,208	
Cost of sales		127,433		-	-		127,433	
Other expenses		111,553					111,553	
TOTAL EXPENDITURES	\$	291,194	\$		\$ 90,147	\$	381,341	
EXCESS (DEFICIENCY) OF REVENUES								
OVER EXPENDITURES	\$	(9,232)	\$	80	\$ (82,435)	\$	(91,587)	
OTHER FINANCING SOURCES (USES)								
Transfers - in	\$	21,511	\$	-	\$ -	\$	21,511	
Transfers - out		-		-	(25,000)		(25,000)	
Premium on obligations issued				_	 106,154		106,154	
TOTAL OTHER FINANCING								
SOURCES (USES)	\$	21,511	\$		\$ 81,154	\$	102,665	
NET CHANGE IN FUND BALANCE	\$	12,279	\$	80	\$ (1,281)	\$	11,078	
FUND BALANCE, BEGINNING								
OF YEAR		161,562		850	 32,941		195,353	
FUND BALANCE, END OF YEAR	\$	173,841	\$	930	\$ 31,660	\$	206,431	

# Supplementary Information BRADFORD CENTRAL SCHOOL DISTRICT, NEW YORK

# Net Investment in Capital Assets/Right to Use Assets For The Year Ended June 30, 2024

Capital assets/right to use assets, net		\$ 17,629,054
Add: Unspent bond proceeds	\$ 255,131	255,131
Deduct:		
Bond payable	\$ 5,665,000	
Lease liability	30,097	
Assets purchased with short-term financing	 6,336	
		 5,701,433
Net Investment in Capital Assets/ Right to Use Assets		\$ 12,182,752

# BRADFORD CENTRAL SCHOOL DISTRICT, NEW YORK SCHEDULE OF EXPENDITURES OF FEDERAL AWARDS

Grantor / Pass - Through Agency Federal Award Cluster / Program	Assistance Listing <u>Number</u>	Pass-Through Agency <u>Number</u>	<u>Ex</u> p	Total penditures
<b>U.S. Department of Education:</b>				
Small Rural Schools	84.358A	S358A192578	\$	20,179
Passed Through NYS Education Department -				
Special Education Cluster IDEA -				
Special Education - Grants to States (IDEA, Part B)	84.027	0032-24-0857	\$	79,881
Special Education - Preschool Grants (IDEA Preschool)	84.173	0033-24-0857		2,023
ARP Special Education - Grants to				
States (IDEA, Part B) - COVID-19	84.027X	5532-22-0857		7,784
Total Special Education Cluster IDEA			\$	89,688
Education Stabilization Funds -				
ARP - ESSER 3 - COVID-19	84.425U	5880-21-2855	\$	200,376
ARP - SLR Summer Enrichment - COVID-19	84.425U	5882-21-2855		24,920
ARP - SLR Comprehensive After School - COVID-19	84.425U	5883-21-2855		28,413
ARP - SLR Learning Loss - COVID-19	84.425U	5884-21-2855		162,162
Total Education Stabilization Funds			\$	415,871
Title IIA - Supporting Effective Instruction State Grant	84.367	0147-24-2855		12,161
Title IV - Student Support and Enrichment Program	84.424	0204-24-2855		7,908
Title I - Grants to Local Educational Agencies	84.010	0021-24-2855		121,565
Total U.S. Department of Education			\$	667,372
U.S. Department of Agriculture:  Passed Through NYS Education Department - Child Nutrition Cluster -				
National School Lunch Program	10.555	570401040000	\$	112,050
Supply Chain Assistance - COVID-19	10.555	570401040000		11,943
National School Lunch Program-Non-Cash				
Assistance (Commodities)	10.555	570401040000		16,550
National School Snack Program	10.555	570401040000		5,487
National School Breakfast Program	10.553	570401040000		63,308
Total Child Nutrition Cluster			\$	209,338
Total U.S. Department of Agriculture				209,338
TOTAL EXPENDITURES OF FEDERAL AWAR	RDS		\$	876,710



# Report on Internal Control Over Financial Reporting and on Compliance and Other Matters Based on an Audit of Financial Statements Performed in Accordance With Government Auditing Standards

#### **Independent Auditors' Report**

To the Board of Education Bradford Central School District, New York

We have audited, in accordance with auditing standards generally accepted in the United States of America and the standards applicable to financial audits contained in *Government Auditing Standards* issued by the Comptroller General of the United States, the financial statements of the governmental activities, each major fund, and the aggregate remaining fund information of the Bradford Central School District as of and for the year ended June 30, 2024, and the related notes to the financial statements, which collectively comprise the District's basic financial statements, and have issued our report thereon dated September 25, 2024.

#### Report on Internal Control over Financial Reporting

In planning and performing our audit of the financial statements, we considered the District's internal control over financial reporting (internal control) as a basis for designing procedures that are appropriate in the circumstances for the purpose of expressing our opinions on the financial statements, but not for the purpose of expressing an opinion on the effectiveness of the District's internal control. Accordingly, we do not express an opinion on the effectiveness of the District's internal control.

A *deficiency in internal control* exists when the design or operation of a control does not allow management or employees in the normal course of performing their assigned functions, to prevent, or detect and correct misstatements on a timely basis. A *material weakness* is a deficiency, or a combination of deficiencies, in internal control, such that there is a reasonable possibility that a material misstatement of the entity's financial statements will not be prevented or detected and corrected on a timely basis. A *significant deficiency* is a deficiency, or a combination of deficiencies, in internal control that is less severe than a material weakness, yet important enough to merit attention by those charged with governance.

Our consideration of internal control was for the limited purpose described in the first paragraph of this section and was not designed to identify all deficiencies in internal control that might be material weaknesses or significant deficiencies. Given these limitations, during our audit we did not identify any deficiencies in internal control that we consider to be material weaknesses. However, material weaknesses or significant deficiencies may exist that have not been identified.

#### Report on Compliance and Other Matters

As part of obtaining reasonable assurance about whether Bradford Central School District's financial statements are free from material misstatement, we performed tests of its compliance with certain provisions of laws, regulations, contracts, and grant agreements, noncompliance with which could have a direct and material effect on the financial statements. However, providing an opinion on compliance with those provisions was not an objective of our audit and, accordingly, we do not express such an opinion. The results of our tests disclosed no instances of noncompliance or other matters that are required to be reported under *Government Auditing Standards*.

#### Purpose of this Report

The purpose of this report is solely to describe the scope of our testing of internal control and compliance and the results of that testing, and not to provide an opinion on the effectiveness of the District's internal control or on compliance. This report is an integral part of an audit performed in accordance with *Government Auditing Standards* in considering the District's internal control and compliance. Accordingly, this communication is not suitable for any other purpose.

Mongel, Metzger, Barn & Co. LLP

Rochester, New York September 25, 2024

#### FORM OF OPINION OF BOND COUNSEL

July 24, 2025

Bradford Central School District 2820 State Rt. 226, Bradford, New York 14815

Re:	Bradford Central School District, Steuben and Schuyler Counties, New York
	\$9,000,000 Bond Anticipation Notes, 2025, CUSIP No.:

Ladies and Gentlemen:

As Bond Counsel to the Bradford Central School District, Counties of Steuben and Schuyler, State of New York, (the "District"), we have examined a record of proceedings relating to the issuance of \$9,000,000 Bond Anticipation Notes, 2025 (the "Notes"). The Notes are dated July 24, 2025 and are being issued pursuant to the Constitution and laws of the State of New York, including the Education Law and Local Finance Law, a bond resolution adopted on January 16, 2024 of the District and a Certificate of Determination dated on or before July 24, 2025 of the President of the Board of Education relative to the form and terms of the Notes.

In our opinion, the Notes are valid and legally binding general obligations of the District for which the District has validly pledged its faith and credit and, unless paid from other sources, all taxable real property within the District is subject to levy of ad valorem real estate taxes to pay the Notes and interest thereon, without limitation as to rate or amount. The enforceability of rights or remedies with respect to the Notes may be limited by bankruptcy, insolvency, or other laws affecting creditors' rights or remedies heretofore or hereinafter enacted.

The Internal Revenue Code of 1986, as amended (the "Code"), establishes certain requirements that must be met subsequent to the issuance and delivery of the Notes in order that interest on the Notes be and remain excluded from gross income under Section 103 of the Code. The President of the Board of Education of the District, in executing the Arbitrage and Use of Proceeds Certificate, has certified to the effect that the District will comply with the provisions and procedures set forth therein and that it will do and perform all acts and things necessary or desirable to assure that interest on the Notes is excluded from gross income under Section 103 of the Code. We have examined such Arbitrage and Use of Proceeds Certificate of the District delivered concurrently with the delivery of the Notes, and, in our opinion, such certificate contains provisions and procedures under which such requirements can be met.

In our opinion (i) interest on the Notes is excluded from gross income for federal income tax purposes pursuant to Section 103 of the Internal Revenue Code of 1986, as amended (the "Code"), and (ii) interest on the Notes is not treated as a preference item in calculating the alternative minimum tax under the Code, however, interest on the Notes is included in the "adjusted financial statement income" of certain corporations that are subject to the alternative minimum tax under Section 55 of the Code. In addition, under existing statutes, interest on the Notes is exempt from personal income taxes of New York State and its political subdivisions, including the City of New York. Bond counsel expresses no opinion regarding any other tax consequences related to the ownership or disposition of, or the accrual of interest on the Notes. We express no opinion regarding other tax consequences related to the ownership or disposition of, or the accrual or receipt of interest on, the Notes.

The opinions expressed herein are based on an analysis of existing laws, regulations, rulings and court decisions and cover certain matters not directly addressed by such authorities. Such opinions may be affected by actions taken or omitted or events occurring after the date hereof. We have not undertaken to determine or to inform any person, whether any such actions are taken or omitted or events do occur or any other matters come to our attention after the date hereof. Our engagement with respect to the Notes has concluded with their issuance, and we disclaim any obligation to update this opinion. We have assumed, without undertaking to verify, the accuracy of the factual matters represented, warranted or certified in the documents. Furthermore, we have assumed compliance with all covenants and agreements contained in the Arbitrage and Use of Proceeds Certificate, including without limitation covenants and agreements compliance with which is necessary to assure that future actions, omissions or events will not cause interest on the Notes to be included in gross income for federal income tax purposes or adjusted gross income for purposes of personal income taxes imposed by the State of New York and the City of New York. We call attention to the fact that the rights and obligations under the Notes and the Arbitrage and Use of Proceeds Certificate and their enforceability may be subject to bankruptcy, insolvency, reorganization, arrangement, fraudulent conveyance, moratorium or other laws relating to or affecting creditors' rights, to the application of equitable principles, to the exercise of judicial discretion in appropriate cases and to the limitations on legal remedies against New York municipal corporations such as the School District. We express no opinion with respect to any indemnification, contribution, penalty, choice of law, choice of forum, or waiver provisions contained in the foregoing documents.

The scope of our engagement in relation to the issuance of the Notes has extended solely to the examination of the facts and law incident to rendering the opinions expressed herein. The opinions expressed herein are not intended and should not be construed to express or imply any conclusion that the amount of real property subject to taxation within the boundaries of the School District, together with other legally available sources of revenue, if any, will be sufficient to enable the School District to pay the principal of or interest on the Notes as the same respectively become due and payable. Reference should be made to the Official Statement for factual information, which, in the judgment of the School District would materially affect the ability of the School District to pay such principal and interest. We have not verified the accuracy, completeness or fairness of the factual information contained in the Official Statement and, accordingly, no opinion is expressed by us as to whether the School District, in connection with the sale of the Notes, has made any untrue statement of a material fact, or omitted to state a material fact necessary in order to make any statements made, in light of the circumstances under which they were made, not misleading.

We have examined the first executed Note of each said issue and, in our opinion, the form of said Note and its execution are regular and proper.

Very truly yours,

WJ Marquardt PLLC